





LETTER FROM THE PRESIDENT

Dear Friends,

The year 2020 has been like no other year in our lifetimes and it has been an unprecedented year for school choice.

The COVID-19 pandemic has spurred parents of all socioeconomic backgrounds to take stock of what's happening in their kids' K-12 education and, in many cases, look for educational options outside of their zoned public schools. In addition, as racial strife has once again manifested itself in sad and unfortunate ways across America, it has reinforced AFC Growth Fund's belief that equity in education is essential to every child being able to realize his or her full potential.

Unfortunately, many parents have found that their schooling options are limited or even nonexistent – the zoned school down the street is the only choice offered to them, whether or not this option works for their kids.

The ways in which state leaders have responded to this education crisis have been varied. We've been happy to see governors in states like South Carolina and New Hampshire use federal Governor's Emergency Education Relief (GEER) funding to ensure that families have immediate access to private school choice options. And other states, like Florida and Oklahoma, have allocated millions of dollars to stabilize both public and private schools by providing educational funding for students from low-income families.

On the national level, U.S. Secretary of Education Betsy DeVos's Education Freedom Scholarships proposal was introduced in the House and Senate, garnering more than 120 cosponsors. The Senate has also responded to the pandemic's disruption of K-12 education by including school choice legislation and additional GEER funding for governors in its second COVID-19 relief bill. It remains to be seen whether this

Finally, we were thrilled by the U.S. Supreme Court decision in *Espinoza v. Montana Department of Revenue*, which stated that Montana cannot exclude religious schools from programs that provide scholarships to students attending private schools, making way for the growth of that and other choice programs across the country. Maine, New Hampshire, and Vermont, for example, are three states we hope will grow their voucher programs in response to Espinoza.

Because of the considerable challenges now facing American families, AFC Growth Fund is more committed than ever before to advocating for high-quality, innovative school choice options for families and students.

Sincerely,

John Schilling President

olu Schilla

TABLE OF CONTENTS

| Educational Choice Today | 5 |
|--|----|
| Student Enrollment in Private School Choice Programs | 8 |
| State Rankings by Programs | 10 |
| Programs: Enrollment and Funding | 12 |
| Private School Choice Program Index | 14 |
| State Program Pages | 16 |
| Program Ranking Details and Methodology | 74 |
| Private School Choice Student Eligibility | 86 |
| Accountability Check | 88 |
| Sources | 93 |
| About Us | 94 |

EDUCATIONAL CHOICE TODAY

TYPES OF SCHOOL CHOICE PROGRAMS

TAX CREDIT SCHOLARSHIPS

Tax credit scholarship programs give families greater access to high-quality private schools by providing incentives for businesses and individuals to get involved in education reform. In these programs, companies and individuals receive tax credits for donating to nonprofit organizations that provide scholarships to students.

EDUCATION SAVINGS ACCOUNTS

Education savings account programs give parents the power to use their children's state education dollars on a variety of educational options, including tuition and fees, textbooks, and tutoring. In these programs, families receive funds in an account available for approved education expenses and are able to choose the best education for their children from multiple providers.

INDIVIDUAL TUITION TAX CREDITS

Individual state income tax credits of significant size can be used for a child's educational expenses, including private school tuition, and help families choose educational tools they otherwise could not afford.

SCHOOL VOUCHERS

Voucher programs give children (usually children from low-income families, children in failing schools or children with special needs) greater access to high-quality private schools. In voucher programs, parents select private schools and receive state-funded scholarships to pay tuition.

HOMESCHOOLING

Homeschooling has long been an educational option for families across the country. With the growth of online education and full curriculum available to parents, homeschooling allows parents the option of tailoring their children's education at home.

COURSE CHOICE

Course choice, also known as course access, allows K-12 students to enroll in individual course options, from both public and private providers, using state funds. Many of these courses are online, but some are offered in traditional or blended learning formats.

CHARTER SCHOOLS

Charter schools are independently operated public schools that have the freedom to design classrooms that meet their students' needs. All charter schools operate under a contract with a charter school authorizer that holds them accountable to the standards outlined in their "charters."

VIRTUAL SCHOOLS

Virtual education allows students to take one or all school courses online, allowing for more flexibility and options in education.

OPEN ENROLLMENT

Open enrollment policies allow students to attend public schools outside of a student's assigned school district.

MAGNET SCHOOLS

Magnet schools are public schools that offer specific education programs, often emphasizing academic subjects, such as math, science and technology, or using specific instructional approaches.

These colors define the three basic types of private school choice programs throughout this Guidebook



Tax Credit Scholarships



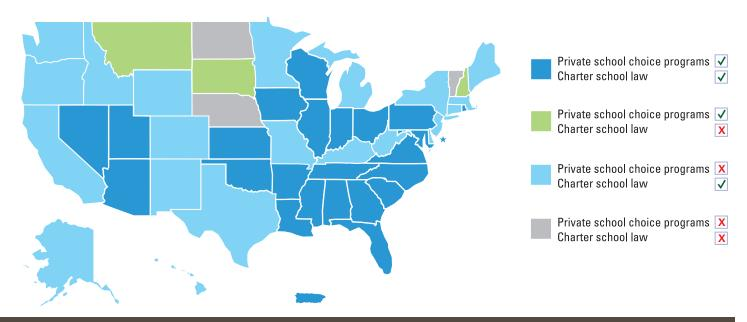
Vouchers



Education Savings Accounts

EDUCATIONAL CHOICE TODAY

QUICK NATIONWIDE DATA FOR 2019-2020



26 STATES, PUERTO RICO & WASHINGTON, D.C., HAVE PRIVATE SCHOOL CHOICE PROGRAMS

States plus Puerto Rico & Washington, D.C., Have Voucher Programs

States Have Tax Credit Scholarship Programs

States Have Education
Savings Account Programs

55 PRIVATE SCHOOL CHOICE PROGRAMS NATIONWIDE

25 Voucher Programs

Tax Credit Scholarship Programs

Education Savings
Account Programs

Individual
Tuition Tax
Credit Programs

OVER \$2.9 BILLION EXPENDED FOR PRIVATE SCHOOL CHOICE PROGRAMS

\$1.4 Billion

\$1.3 Billion

\$262 Million

Voucher Programs

Tax Credit Scholarship Programs

Education Savings Account Programs

\$5,823 AVERAGE SCHOLARSHIP AMOUNT FOR PRIVATE SCHOOL CHOICE PROGRAMS

\$7,264

\$3,497

\$9,165

Average Scholarship in Voucher Programs

Average Scholarship in Tax Credit Scholarship Programs Average Scholarship in Education Savings Account Programs

21 SPECIAL NEEDS SCHOLARSHIP PROGRAMS NATIONWIDE

States plus Puerto Rico Have Special Needs Scholarship Programs

\$8,252

Average Scholarship Amount for Students with Special Needs Scholarships

5 Students Receiving
Special Needs Scholarships

EDUCATIONAL CHOICE TODAY

SCHOOL CHOICE POLLING

Generally speaking, would you say you support or oppose the concept of school choice? School choice gives parents the right to use the tax dollars designated for their child's education to send their child to the public or private school which best serves their needs.

TOTAL SUPPORT 69%





70% OF MILLENNIALS



79% OF REPUBLICANS

On average, American taxpayers spend \$15,424 per student nationwide on K-12 public education. Would you support or oppose giving parents a portion of those funds to use for home, virtual, or private education if public schools do not reopen for in-person classes?

73%



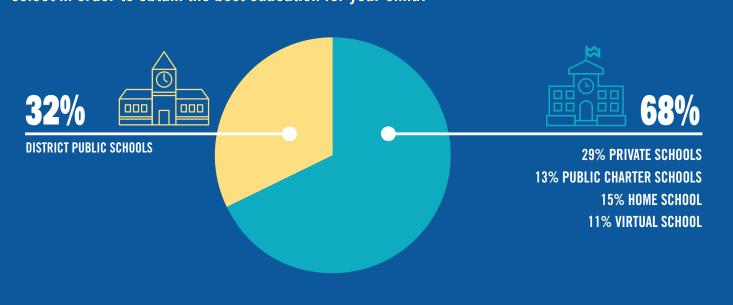
71% OF LATINOS

75% OF MILLENNIALS

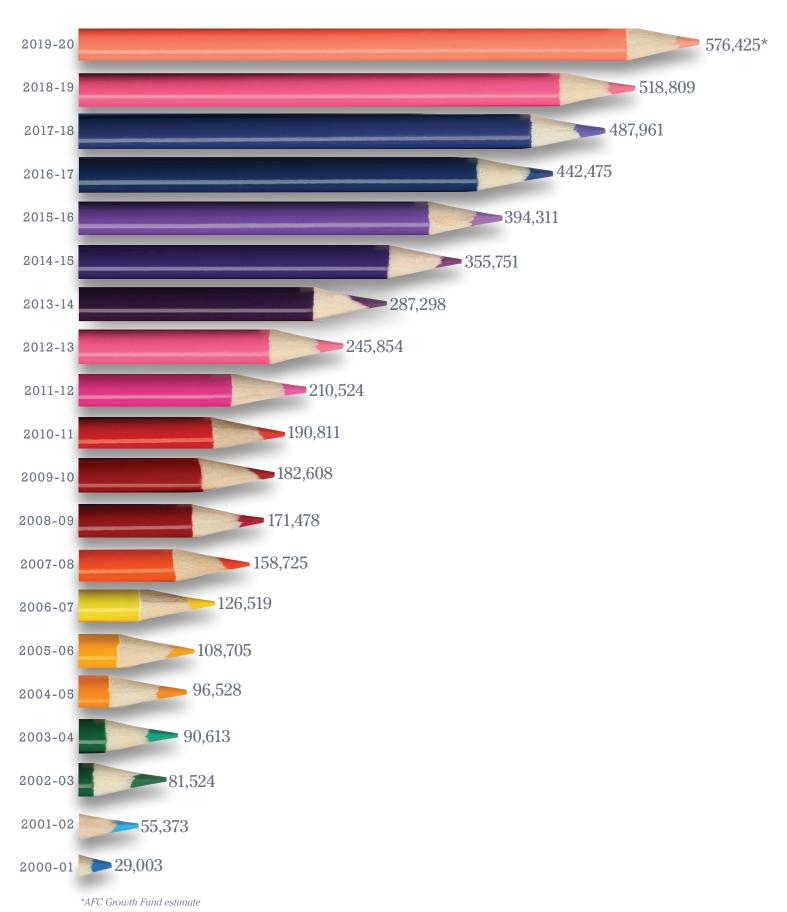
72% OF DEMOCRATS

76% OF REPUBLICANS

If it was your decision and you could select any type of K-12 school, what type of school would you select in order to obtain the best education for your child?

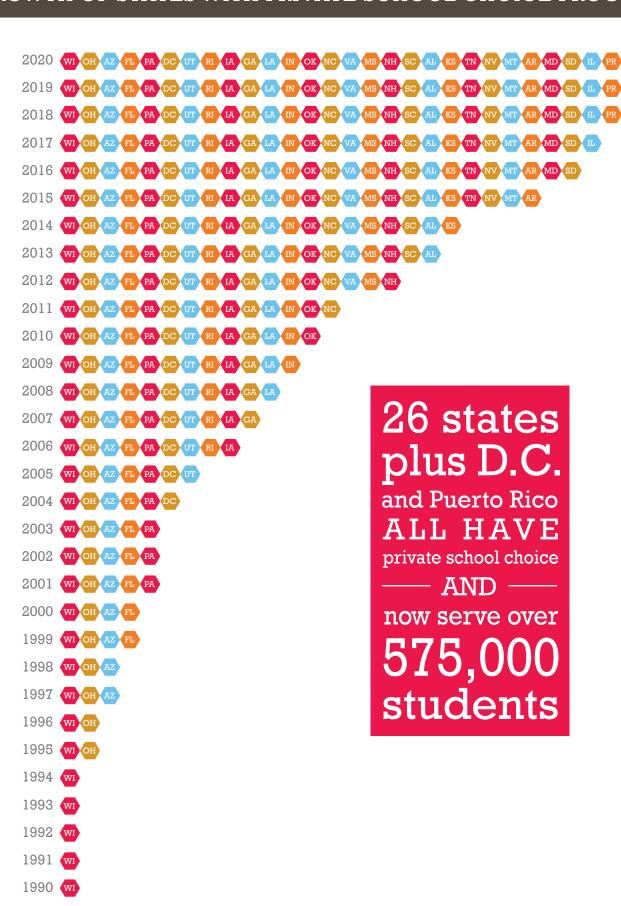


STUDENT ENROLLMENT IN PRIVATE SCHOOL CHOICE PROGRAMS



8 | THE SCHOOL CHOICE GUIDEBOOK 2020

GROWTH OF STATES WITH PRIVATE SCHOOL CHOICE PROGRAMS



26 states plus D.C. and Puerto Rico ALL HAVE private school choice — AND – now serve over 575,000 students

PROGRAM RANKINGS

Here are the program rankings for all tax credit scholarship, voucher, ESA, and special education programs that had student enrolled in the 2019-2020 school year. We hope these rankings will spur conversation about which policies create strong private school choice programs, encourage states to improve their existing programs, and celebrate some of our country's strongest programs. For an in-depth breatkdown of each state's scores, see page 74.

TAX CREDIT SCHOLARSHIP PROGRAMS

| RANK | STATE | PROGRAM | % RANKING |
|------|-------|---|-----------|
| 1 | FL | Tax Credit Scholarship | 83% |
| 2 | FL | Hope Scholarship Program | 80% |
| 3 | AZ | Individual School Tuition Organization Tax Credit | 68% |
| 4 | LA | Tuition Donation Tax Credit Program | 65% |
| 5 | AL | Tax Credits for Contributions to SGOs | 64% |
| 5 | NV | Educational Choice Scholarship Program | 64% |
| 7 | AZ | Low-Income Corporate STO Tax Credit | 63% |
| 7 | IL | Invest in Kids Program | 63% |
| 7 | IN | School Scholarship Tax Credit Program | 63% |
| 10 | MT | Tax Credits for Contributions to SSOs | 61% |
| 11 | SD | Partners in Education Tax Credit Program | 59% |
| 12 | PA | Educational Improvement Tax Credit | 56% |
| 13 | IA | Individual and Corporate STO Tax Credit | 53% |
| 14 | GA | Scholarship Tax Credit Program | 52% |
| 14 | VA | Education Improvement Scholarships Tax Credits | 52% |
| 16 | PA | Educational Opportunity Scholarship Tax Credits | 51% |
| 17 | RI | Corporate Scholarship Tax Credit | 50% |
| 18 | NH | Education Tax Credit Program | 49% |
| 19 | OK | Equal Opportunity Education Scholarships | 48% |
| 20 | KS | Tax Credit for Low Income Students | 37% |

VOUCHER PROGRAMS

| RANK | STATE | PROGRAM | % RANKING |
|------|-------|---|-----------|
| 1 | WI | Milwaukee Parental Choice Program | 65% |
| 2 | WI | Wisconsin Parental Choice Program | 64% |
| 3 | NC | Opportunity Scholarship Program | 63% |
| 4 | FL | Family Empowerment Scholarship Program | 60% |
| 5 | WI | Racine Parental Choice Program | 59% |
| 6 | IN | Choice Scholarship Program | 58% |
| 6 | LA | Student Scholarships for Educational Excellence Program | 58% |
| 8 | PR | Free Selection of Schools | 55% |
| 9 | ОН | Income-Based Scholarship Program | 54% |
| 10 | ОН | Cleveland Scholarship and Tutoring Program | 53% |
| 11 | DC | D.C. Opportunity Scholarship Program | 49% |
| 12 | OH | Educational Choice Scholarship Program | 45% |
| 13 | MD | Broadening Options and Opportunities for Students Today | 40% |

PROGRAM RANKINGS

EDUCATION SAVINGS ACCOUNT PROGRAMS

| RANK | STATE | PROGRAM | % RANKING |
|------|-------|--|-----------|
| 1 | AZ | Empowerment Scholarship Accounts Program | 69% |

SPECIAL EDUCATION PROGRAMS

| RANK | STATE | PROGRAM | % RANKING |
|------|-------|---|-----------|
| 1 | FL | McKay Scholarship for Students with Disabilities | 82% |
| 2 | OH | Autism Scholarship Program | 71% |
| 2 | OK | Lindsey Nicole Henry Scholarship for Students with Disabilities Program | 71% |
| 2 | UT | Carson Smith Special Needs Scholarship | 71% |
| 5 | FL | Gardiner Scholarship Program | 68% |
| 5 | WI | Special Needs Scholarship Program | 68% |
| 7 | GA | Special Needs Scholarship Program | 66% |
| 8 | AR | Succeed Scholarship Program for Students with Disabilities | 61% |
| 9 | NC | Children with Disabilities Scholarship Grants | 58% |
| 10 | TN | Individualized Education Account Program | 57% |
| 11 | SC | Educational Credit for Exceptional Needs Children | 55% |
| 12 | AZ | Lexie's Law | 53% |
| 12 | OH | Jon Peterson Special Needs Scholarship Program | 53% |
| 14 | MS | Dyslexia Therapy Scholarship | 50% |
| 15 | NC | Personal Education Savings Account Program | 47% |
| 16 | MS | Equal Opportunity for Students with Special Needs Act | 43% |
| 17 | LA | School Choice Program for Certain Students with Exceptionalities | 32% |

Alpha

PROGRAMS: ENROLLMENT AND FUNDING

TAX CREDIT SCHOLARSHIP PROGRAMS

| STATE | PROGRAM | YEAR ENACTED | STUDENTS ENROLLED IN 2019-20 | AMOUNT OF DONATIONS IN 2019-20 |
|----------------|--|-----------------|---------------------------------|-----------------------------------|
| ALABAMA | Tax Credit for Contributions to Scholarship Granting Organizations | 2013 | 4,195 | \$15,941,348 |
| ARIZONA | Individual School Tuition Organization Tax Credit | 1997 | 63,438* | \$110,718,906* |
| ARIZONA | Corporate School Tuition Organization Tax Credit | 2006 | 28,972 | \$89,161,006* |
| ARIZONA | Lexie's Law | 2009 | 1,105* | \$5,000,000 * |
| FLORIDA | Florida Tax Credit Scholarship | 2001 | 111,219 | \$705,095,647 |
| FLORIDA | Hope Scholarship Program | 2018 | 445 | \$2,209,319 |
| GEORGIA | Georgia Scholarship Tax Credit Program | 2008 | 16,040 | \$95,000,000** |
| ILLINOIS | Invest in Kids Program | 2017 | 7,435 | \$53,061,591 |
| INDIANA | Corporate and Individual Scholarship Tax Credit Program | 2009 | 10,012 | \$22,820,658 |
| IOWA | Individual and Corporate School Tuition Organization Tax Credit | 2006 | 12,418 | \$17,565,069 |
| KANSAS | Tax Credit for Low Income Students Scholarship Program | 2014 | 513 | \$2,524,488 |
| LOUISIANA | Tuition Donation Tax Credit Program | 2012 | 2,306 | \$10,636,315 |
| MONTANA | Tax Credits for Contributions to Student Scholarship Organizations | 2015 | 42 | \$1,980 |
| NEVADA | Nevada Educational Choice Scholarship Program | 2015 | 1,459 | \$9,827,999 |
| NEW HAMPSHIRE | Education Tax Credit Program | 2012 | 657 | \$1,433,411 |
| OKLAHOMA | Equal Opportunity Education Scholarships | 2011 | 3,200** | \$6,654,140 |
| PENNSYLVANIA | Educational Improvement Tax Credit | 2001 | 45,882 | \$111,995,290** |
| PENNSYLVANIA | Education Opportunity Scholarship Tax Credit | 2012 | 14,505 | \$54,930,690** |
| RHODE ISLAND | Rhode Island Corporate Scholarship Tax Credit | 2006 | 513** | \$1,376,721 |
| SOUTH CAROLINA | Educational Credit for Exceptional Needs Children | 2013 | 1,418 | \$5,096,807 |
| SOUTH DAKOTA | The Partners in Education Tax Credit Program | 2016 | 776 | \$2,000,000 |
| VIRGINIA | Education Improvement Scholarship Tax Credits | 2012 | 4,381* | \$16,578,626 * |
| | | TOTALS | 330,931 | \$1,339,630,011 |

EDUCATION SAVINGS ACCOUNTS

| STATE | PROGRAM | YEAR ENACTED | STUDENTS ENROLLED IN 2019-20 | FUNDS EXPENDED IN 2019 |
|--|---|-----------------|---------------------------------|---------------------------|
| ARIZONA | Empowerment Scholarship Accounts Program | 2011 | 7,781 | \$106,800,000 |
| FLORIDA | Gardiner Scholarship Program | 2014 | 14,152 | \$147,822,950 |
| MISSISSIPPI | Equal Opportunity for Students with Special Needs | 2015 | 511 | \$3,404,748 |
| NORTH CAROLINA | Personal Education Savings Account Program | 2017 | 304 | \$2,700,000 |
| TENNESSEE | Education Savings Account | 2019 | N/A | N/A |
| TENNESSEE | Individualized Education Account Program | 2015 | 166 | \$1,155,874 |
| *2018-19 school year **AFC Growth Fund estimate | | TOTALS | 22,914 | \$261,883,572 |

PROGRAMS: ENROLLMENT AND FUNDING

VOUCHER PROGRAMS

| STATE | PROGRAM | YEAR ENACTED | STUDENTS ENROLLED IN 2019-20 | FUNDS EXPENDED IN 2019 |
|------------------|--|-----------------|---------------------------------|---------------------------|
| ARKANSAS | Succeed Scholarship Program for Students with Disabilities | 2015 | 420 | \$2,897,580 |
| FLORIDA | Family Empowerment Scholarship Program | 2019 | 17,802 | \$101,249,006 |
| FLORIDA | John M. McKay Scholarship for Students with Disabilities Program | 1999 | 29,571 | \$220,792,518 |
| GEORGIA | Special Needs Scholarship Program | 2007 | 4,927 | \$33,205,756 |
| INDIANA | Choice Scholarship Program | 2011 | 36,707 | \$169,339,335 |
| LOUISIANA | School Choice Program for Certain Students with Exceptionalities | 2010 | 449 | \$1,128,630 |
| LOUISIANA | Student Scholarships for Educational Excellence Program | 2008 | 6,403 | \$41,965,707 |
| MARYLAND | Broadening Options and Opportunities for Students Today (BOOST) | 2016 | 3,071 | \$7,500,000 |
| MISSISSIPPI | Dyslexia Therapy Scholarship for Students with Dyslexia Program | 2012 | 249 | \$1,273,443** |
| MISSISSIPPI | Speech-Language Therapy Scholarship for Students with Speech-Language Impairments Program | 2013 | 5 | \$10,918 |
| NORTH CAROLINA | Children with Disabilities Scholarship Grants | 2013 | 1,697 | \$10,377,289 |
| NORTH CAROLINA | Opportunity Scholarship Program | 2013 | 12,283 | \$47,694,381 |
| ОНЮ | Autism Scholarship Program | 2003 | 3,906 | \$93,807,415* |
| ОНЮ | Cleveland Scholarship and Tutoring Program | 1995 | 7,638 | \$37,375,481* |
| ОНЮ | Educational Choice Scholarship Program | 2005 | 30,140 | \$112,978,288* |
| ОНЮ | Income-Based Scholarship Program | 2013 | 12,369 | \$44,747,146* |
| ОНЮ | Jon Peterson Special Needs Scholarship Program | 2011 | 6,756 | \$69,231,654* |
| OKLAHOMA | Lindsey Nicole Henry Scholarship for Students with Disabilities Program | 2010 | 996 | \$5,787,646 |
| PUERTO RICO | Program of Free Selection of Schools | 2018 | 407 | \$926,218 |
| UTAH | Carson Smith Special Needs Scholarship | 2005 | 1,050 | \$6,744,122 |
| WASHINGTON, D.C. | Opportunity Scholarship Program | 2004 | 1,754 | \$18,197,534 |
| WISCONSIN | Milwaukee Parental Choice Program | 1990 | 28,978 | \$230,100,000 |
| WISCONSIN | Wisconsin Parental Choice Program | 2013 | 9,764 | \$77,300,000 |
| WISCONSIN | Racine Parental Choice Program | 2011 | 3,650 | \$29,200,000 |
| WISCONSIN | Special Needs Scholarship Program | 2015 | 1,058 | \$13,032,330 |
| | | TOTALS | 222,050 | \$1,376,862,397 |

INDIVIDUAL TUITION TAX CREDITS

| STATE | PROGRAM | YEAR ENACTED | STUDENTS ENROLLED 2019-20 | FUNDS EXPENDED 2019 |
|----------------|--|-----------------|------------------------------|------------------------|
| ALABAMA | Parent Refundable Tax Credits | 2013 | 120 | \$330,991 |
| SOUTH CAROLINA | Refundable Tuition Credit for Exceptional Needs Children | 2015 | 410 | \$2,000,000 |
| | | TOTALS | 530 | \$2,330,991 |

PRIVATE SCHOOL CHOICE PROGRAM INDEX

| ALABAMA | | |
|---|---------------------------------------|----|
| Parent Refundable Tax Credits | Tax Credit Scholarship | 16 |
| Tax Credits for Contributions to Scholarship Granting Organizations | | |
| ARIZONA | | |
| Empowerment Scholarship Accounts Program | Education Savings Account | 18 |
| Individual School Tuition Organization Tax Credit | | |
| Lexie's Law | | |
| Low-Income Corporate School Tuition Organization Tax Credit | | |
| ARKANSAS | - | |
| Succeed Scholarship Program | Voucher | 22 |
| | vouciici | |
| FLORIDA | | 20 |
| Family Empowerment Scholarship Program | | |
| Gardiner Scholarship Program | | |
| Hope Scholarship Program | | |
| Tax Credit Scholarship | | |
| | Tax credit Scholarship | |
| GEORGIA | | |
| Scholarship Tax Credit Program | | |
| Special Needs Scholarship Program | Voucher | 29 |
| ILLINOIS | | |
| Invest in Kids Scholarship Tax Credit Program | Tax Credit Scholarship | 30 |
| INDIANA | | |
| Choice Scholarship Program | Voucher | 31 |
| School Scholarship Tax Credit Program | | |
| | Tax ereart benotationsp | |
| IOWA | T. O. 14 C. I. I. I. | 00 |
| Individual and Corporate School Tuition Organization Tax Credit | Tax Credit Scholarship | 33 |
| KANSAS | | |
| Tax Credit for Low Income Students Scholarship Program | Tax Credit Scholarship | 34 |
| LOUISIANA | | |
| School Choice Program for Certain Students with Exceptionalities | Voucher | 35 |
| Student Scholarships for Educational Excellence Program | | |
| Tuition Donation Tax Credit Program | Tax Credit Scholarship | 37 |
| MARYLAND | | |
| Broadening Options and Opportunities for Students Today (BOOST) Program | Voucher | 39 |
| | , , , , , , , , , , , , , , , , , , , | |
| MISSISSIPPI | ** 1 | 40 |
| Dyslexia Therapy Scholarship for Students with Dyslexia Program | | |
| Equal Opportunity for Students with Special NeedsSpeech-Language Therapy Scholarship for Students with | Education Savings Account | 41 |
| | | 49 |
| | Voucher | |
| Speech-Language Impairment Program | Voucher | 12 |
| Speech-Language Impairment Program | | |
| Speech-Language Impairment Program | | |
| Speech-Language Impairment Program | | |
| Speech-Language Impairment Program MONTANA Tax Credits for Contributions to Student Scholarship Organizations | Tax Credit Scholarship | 43 |
| Speech-Language Impairment Program MONTANA Tax Credits for Contributions to Student Scholarship Organizations NEVADA Educational Choice Scholarship Program | Tax Credit Scholarship | 43 |
| Speech-Language Impairment Program MONTANA Tax Credits for Contributions to Student Scholarship Organizations NEVADA | Tax Credit Scholarship | 43 |

PRIVATE SCHOOL CHOICE PROGRAM INDEX

| NORTH CAROLINA | | |
|---|---------------------------|------------|
| Children with Disabilities Scholarship Grants | | |
| Opportunity Scholarship Program | | |
| Personal Education Savings Account Program | Education Savings Account | 48 |
| OHIO | | |
| Autism Scholarship Program | Voucher | 49 |
| Cleveland Scholarship and Tutoring Program | | |
| Educational Choice Scholarship Program | Voucher | 51 |
| Income-Based Scholarship Program | | |
| Jon Peterson Special Needs Scholarship Program | Voucher | 53 |
| OKLAHOMA | | |
| Equal Opportunity Education Scholarships | Tax Credit Scholarship | 54 |
| Lindsey Nicole Henry Scholarship for Students with Disabilities Program | | |
| | voucifei | |
| PENNSYLVANIA | | |
| Educational Improvement Tax Credit | | |
| Educational Opportunity Scholarship Tax Credit | Tax Credit Scholarship | 57 |
| PUERTO RICO | | |
| Free Selection of Schools | Voucher | 58 |
| RHODE ISLAND | To Cook to Calculate | 5 0 |
| Corporate Scholarship Tax Credit | lax Credit Scholarship | 59 |
| SOUTH CAROLINA | | |
| Educational Credit for Exceptional Needs Children | | |
| Refundable Tuition Credit for Exceptional Needs Children | Tuition Tax Credit | 61 |
| SOUTH DAKOTA | | |
| The Partners in Education Tax Credit Program | Tax Credit Scholarship | 62 |
| | p | |
| TENNESSEE | F1 C | 40 |
| Education Savings Account Program | | |
| Individualized Education Account Program | Education Savings Account | 64 |
| UTAH | | |
| Carson Smith Special Needs Scholarship | Voucher | 65 |
| VIRGINIA | | |
| Education Improvement Scholarships Tax Credits Program | Tax Credit Scholarship | 67 |
| | | |
| WASHINGTON, D.C. | | |
| D.C. Opportunity Scholarship Program | Voucher | 68 |
| WISCONSIN | | |
| Milwaukee Parental Choice Program | Voucher | 69 |
| Wisconsin Parental Choice Program | | |
| Racine Parental Choice Program | | |
| Special Needs Scholarship Program | Voucher | 72 |
| | | |

Some of the following program pages include a ranking and score that compare it to similar programs nationwide. Using the methodology described on pages 74-92, we have scored all tax credit scholarship, ESA, and voucher programs that have existed long enough to have significant student enrollment.



This Guidebook

does not score

or rank

individual tuition

tax credit

programs.

STUDENT ELIGIBILITY

• Student must be enrolled or assigned to attend a failing school (labeled as persistently failing by the State Department of Education, designated as failing by the State Superintendent of Education, or listed three or more times in the past six years in the lowest 6% of public schools on the state assessment)

PARENT REQUIREMENTS

Certification that the student was enrolled in or assigned to attend a failing school, certification that
the student was transferred to a non-failing public or private school, and proof of the cost of
attendance at the non-failing public or private school

PROGRAM TYPE

Individual Tuition Tax Credit
- Failing schools

TAX CREDIT VALUE

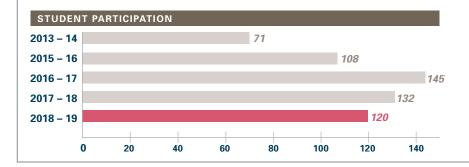
Whichever is less:



80% of average state per-pupil funding OR

Tuition and fees

YEAR ENACTED



| DATA UPDATE | |
|--------------------------------|-----------|
| Taxpayers Participating | 120 |
| Total Amount of 2019 Donations | \$330,991 |



- Family income cannot exceed 185% of the federal poverty level (\$48,470 for a family of four in 2020-21)
- Student must be enrolled in a failing school (defined as the lowest-performing 6% of public schools annually on state assessments); once a student receives a scholarship, he or she remains eligible regardless of whether or not he or she remains zoned to attend a failing school
- After July 31 of each year, SGOs may award unaccounted scholarship funds to students whose family income does not exceed 185% of the federal poverty guidelines whether or not they are assigned to a failing school
- A renewing student's family income can increase to up to 275% of the federal poverty guidelines (\$72,050 for a family of four in 2020-21)

SCHOLARSHIP GRANTING ORGANIZATION (SGO) REQUIREMENTS

- Use at least 95% of contributions for scholarships
- Conduct criminal background checks on all employees and board members
- Make scholarships portable to any qualifying school
- · Meet state and local health and safety requirements
- Spend a portion of expenditures on scholarships for low-income students equal to the percentage of low-income students in the county where the SGO expends the majority of its scholarships
- Ensure that at least 75% of first-time scholarship recipients were not enrolled in a private school during the previous year
- Submit annually to the state:
 - Data on accepted contributions
 - Demographic data for students receiving scholarships
 - A financial audit performed by a certified public accountant
 - Policies and procedures used to determine scholarship eligibility
 - Verification that no SGO policy or procedure restricts parental choice
 - Verification of how priority is given to students zoned to attend a failing school
- Expend scholarship funds by the end of the academic year ending within the calendar year immediately following receipt of the donation
- May not enter into agreements with participating schools that restrict the schools to only accept scholarship students from a particular SGO and reject all other eligible students

SCHOOL REQUIREMENTS

- · Comply with health and safety codes
- Conduct criminal background checks on employees
- Be accredited by state-recognized accrediting agency within three years
- Demonstrate financial viability if it is to receive \$50,000 or more in scholarships
- Annually administer the state achievement test or nationally recognized norm-referenced tests to scholarship students and provide test results to the state
- Provide graduation rates of scholarship students to the state
- Maintain website that describes the school, the instructional program of the school, and the tuition and mandatory fees charged by the school

This program ranks

5th

out of 20

Tax Credit Scholarship Programs

64%

91 out of 142 pts.

PROGRAM TYPE

Tax Credit Scholarship—corporate and individual

Means-tested and failing schools

TAX CREDIT VALUE



100% of donation

SCHOLARSHIP CAP

- \$6,000 (grades K-5)
- \$8,000 (grades 6-8)
- \$10,000 (grades 9-12)

DONOR TAX CREDIT CAP

- 50% of tax liability, up to \$50,000 for individuals and couples
- 50% of tax liability for corporations

STATEWIDE CAP

\$30 million

YEAR ENACTED



| DATA UPDATE | |
|----------------------------|--------------|
| Schools Participating | 166 |
| SGOs Operating | 7 |
| Average Scholarship Amount | \$6,402 |
| 2019 Donations | \$15,941,348 |



1st

Education Savings Account Program

69%

72 out of 104 pts.

PROGRAM TYPE

Education Savings Account

- Special needs and foster care
- Active-duty military families (or parent who has died in the line of duty)
- Failing schools
- Students living on Native American reservations
- Sibling of ESA recipient
- Parents who are blind/hearing impaired

SCHOLARSHIP CAP

- 90% of the charter school per-pupil base funding (takes into account grade and disability)
- As high as \$32,000 for special needs students
- General education student average is \$6,500

ENROLLMENT CAP

None

PROGRAM FUNDING

\$102,000,000 distributed in 2019-2020 school year

YEAR ENACTED

2011

STUDENT ELIGIBILITY

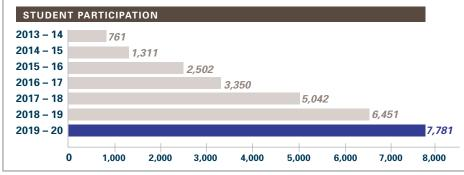
- Student must:
 - Be identified as a child with a disability under Section 504 of the Rehabilitation Act, or by a school district, or be eligible to receive special education services from a school district under state law and have an Individualized Education Program (IEP); or
 - Attend (or be an entering kindergarten student zoned to attend) a public school or school district that received a letter grade of a "D" or "F" from the Arizona Department of Education; or
 - Have a parent who is an active-duty member of the U.S. military or was killed in the line of duty; or
- Be adopted from the state foster care system or placed with a family and have a case plan of adoption; or
- Be a sibling of a current or former ESA student; or
- Live on a Native American reservation; or
- Have a parent that is blind or hearing impaired
- Be in grades K-12 or preschool students with disabilities are eligible if they have a multidisciplinary evaluation team (MET) report or an IEP from an Arizona public school
- Student must have attended public school as a full-time student for the first 100 days of the prior school year; have participated in the Empowerment Scholarship Accounts Program in the previous year; be entering kindergarten; or have parents on active military duty

PARENT REQUIREMENTS

- Must sign an agreement to:
 - Provide an education in the subjects of reading, grammar, mathematics, social studies and science
 - Not enroll students in a school district or charter school
 - Release the school district from all obligations to educate the student
 - Not accept a scholarship under any of Arizona's tax credit scholarship programs
- Use the money deposited in the empowerment account for purposes specified in the law and spend accumulated ESA dollars on basic education subjects

SCHOOL REQUIREMENTS

- Cannot discriminate on the basis of race, color or national origin
- Cannot share, refund or rebate any empowerment account monies with or to the parent or student



| DATA UPDATE | |
|----------------------------|---------------|
| Schools Participating | 197 |
| Average Scholarship Amount | \$13,725 |
| 2019 Expenditures | \$106,800,000 |

- For preschool, student must be enrolling or currently enrolled in a private preschool program for students with disabilities and have an IEP or multidisciplinary evaluation team (MET) report from an Arizona public school
- Additional requirements may be determined by School Tuition Organizations (STO)
- To participate in the Switcher program, student must meet ONE of the following:
- Attended an Arizona public school for at least 90 days or a full semester in the prior school year and transferred to a private school
- Currently enrolled in kindergarten
- Dependent of a member of the U.S. armed forces who is stationed in Arizona under military orders
- Previously received a Corporate or Switcher scholarship in a prior year and has attended private school continuously since

SCHOOL TUITION ORGANIZATION (STO) REQUIREMENTS

- Use at least 90% of contributions for scholarships
- Make scholarships available for more than one school
- Cannot exchange recommendations of student beneficiaries with other donors
- Report annually to the state:
 - Data on accepted contributions, grants awarded, and dollar amount of scholarships granted to students who qualify for the free or reduced-price lunch (FRL) program
 - Dollar amount of scholarships granted to those students whose household income falls between 185% and 342.25% of the federal poverty level (\$47,637 to \$88,129 for family of four in 2019)
 - Amount of money being held for identified student scholarships in future years, list of participating schools with the number of students and dollar amount of scholarship awards received
 - The salary of the STO's top three highest-paid officials for the fiscal year
 - Proof of independent review of financial statements by a certified public accountant
- Must prohibit donors from designating student beneficiaries as a condition of any contribution

SCHOOL REQUIREMENTS

- Must not discriminate on the basis of race, color, handicap, familial status or national origin, and must satisfy the requirements prescribed by federal law for private schools
- Require teachers and staff to be fingerprinted

This program ranks

3rd

out of 20

Tax Credit Scholarship Programs

68%

97 out of 142 pts.

PROGRAM TYPE

Tax Credit Scholarship—individual

TAX CREDIT VALUE



100% of donation

SCHOLARSHIP CAP

• Tuition only

DONOR TAX CREDIT CAP

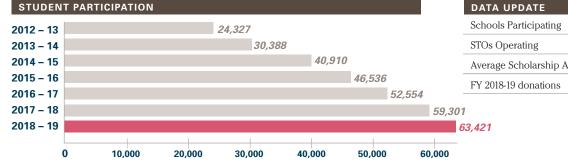
- \$1,183 single (\$593 for Original + \$590 Switcher program)
- \$2,365 married couple (\$1,186 for Original + \$1,179 Switcher program) (2019)

STATEWIDE CAP

None

YEAR ENACTED

1997 - Original program 2012 - Switcher program



12th

Special Education Programs

53%

40 out of 76 pts.

PROGRAM TYPE

Tax Credit Scholarship—corporate

Special needs and foster children

TAX CREDIT VALUE



100% of donation

STUDENT ELIGIBILITY

- Student must:
 - Have been placed in foster care at any time before the student graduates from high school or obtains a GED; or
 - Be identified as having a disability under Section 504 of the Rehabilitation Act, identified by a school district as a student with a disability, or identified as eligible to receive disability services from a school district; or
 - Have a 504 plan from an Arizona public school

SCHOOL TUITION ORGANIZATION (STO) REQUIREMENTS

- Use at least 90% of contributions for scholarships
- · Make scholarships available for more than one school
- Allow the state to verify that scholarships are awarded to students attending a qualified school
- Report annually to the state:
 - Data on accepted contributions, grants awarded, and dollar amount of scholarships granted to students who qualify for the free or reduced-price lunch program
 - Dollar amount of scholarships granted to those students whose household income falls between 185% and 342.25% of the federal poverty level (\$47,637 and \$88,129 for family of four in 2019)
 - Amount of money being held for identified student scholarships in future years
- List of participating schools with the number and dollar amount of scholarship awards received
- Salary of the STO's top three highest-paid officials for the fiscal year
- Proof of independent review of financial statements by a certified public accountant

SCHOOL REQUIREMENTS

- Must not discriminate on the basis of race, color, handicap, familial status or national origin, and must satisfy the requirements prescribed by federal law for private schools
- · Require teachers and staff to be fingerprinted

SCHOLARSHIP CAP

- Whichever is less:
 - Tuition of private school
 - 90% of state aid

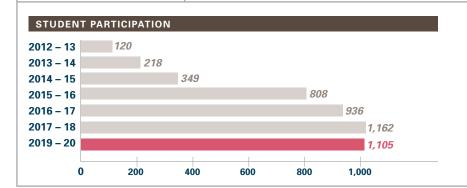
DONOR TAX CREDIT CAP

 S Corporations must donate a minimum of \$5,000

STATEWIDE CAP

\$5 million

YEAR ENACTED



| DATA UPDATE | |
|----------------------------|-------------|
| Schools Participating | 140 |
| STOs Operating | 14 |
| Average Scholarship Amount | \$5,304 |
| FY 2018-19 Donations | \$5,000,000 |

- To be eligible:
 - Family income cannot exceed 185% of the amount required to qualify for the free or reduced-price lunch program (\$89,670 for family of four in 2020-21)
 - Student must be in grades K-12 or preschool students with disabilities are eligible if they have a
 multidisciplinary evaluation team (MET) report or an IEP from an Arizona public school
 - Student must have attended an Arizona public school as a full-time student for at least 90 days of the prior fiscal year or one full semester and then transferred from the public school to a private school (those students who transfer to a qualified school after the first full semester are eligible to receive a scholarship that same academic year); or
 - Student must be enrolling or currently enrolled in a private school kindergarten; or
 - Student must be enrolling or currently enrolled in a private preschool program for students with disabilities (preschool students must have an MET or IEP from an Arizona public school; a 504 plan does not meet the requirement); or
 - Student received a low-income corporate scholarship under one of the above criteria in a prior year, and the child continued to attend a private school in subsequent years; or
 - Student must be a dependent of a member of the U.S. armed forces who is stationed in Arizona; or
 - Student received an individual scholarship in a prior year and continued to attend a private school in subsequent years

SCHOOL TUITION ORGANIZATION (STO) REQUIREMENTS

- Use at least 90% of contributions for scholarships
- Make scholarships available for more than one school
- Must allow the state to verify that scholarships are awarded to students attending a qualified school
- Report annually to the state:
 - Data on accepted contributions, grants awarded, dollar amount of scholarships granted to students who qualify for the free or reduced-price lunch program, dollar amount of scholarships granted to those students whose household income falls between 185% and 342.25% of the federal poverty level (\$48,470 and \$89,669 for family of four in 2020-21), amount of money being held for identified student scholarships in future years, list of participating schools with the number and dollar amount of scholarship awards received, the salary of the STO's top three highest-paid officials for the fiscal year, and proof of independent review of financial statements by a certified public accountant

SCHOOL REQUIREMENTS

- Must not discriminate on the basis of race, color, handicap, familial status or national origin, and must satisfy the requirements prescribed by federal law for private schools
- · Require teachers and staff to be fingerprinted

This program ranks

7th

out of 20

Tax Credit Scholarship Programs

63%

90 out of 142 pts.

PROGRAM TYPE

Tax Credit Scholarship—corporate

- Means-tested

TAX CREDIT VALUE



100% of donation

SCHOLARSHIP CAP

- Tuition only
- \$5,600 (grades K-8 in 2018-19)
- \$6,900 (grades 9-12 in 2018-19)
- Caps increase by \$100 each year

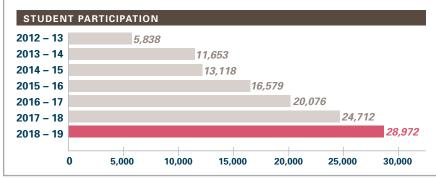
DONOR TAX CREDIT CAP

• S Corporations must donate a minimum of \$5,000

STATEWIDE CAP

- \$89,161,006 (FY 2019)
- 20% annual increase each year

YEAR ENACTED



| 283 |
|--------------|
| 49 |
| \$2,354 |
| \$89,161,006 |
| |



8th

out of 17

Special Education Programs

61%

46 out of 76 pts.

PROGRAM TYPEVoucher

- Special needs

SCHOLARSHIP CAP

- Whichever is less:
 - Foundation funding amount for the current school year
 - Tuition and fees of a private school

ENROLLMENT CAP

None

PROGRAM FUNDING

None specified in the law

YEAR ENACTED

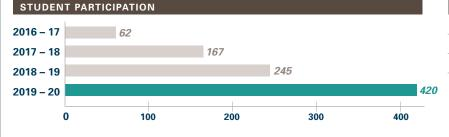
2015

STUDENT ELIGIBILITY

- · Student must:
 - Have been accepted for admission into an eligible private school; and
 - Have an Individualized Education Program (IEP) in accordance with the Individuals with Disabilities Act: or
 - Be a child in foster care; and
 - Have attended public school for at least one full academic year (a waiver is available and dependents of active-duty military are exempt from this requirement)

SCHOOL REQUIREMENTS

- Meet accreditation requirements set by the State Board of Education, the Arkansas Nonpublic School Accrediting Association or its successor, or another accrediting association recognized by the State Board of Education as providing services to severely disabled individuals; schools that have begun the accreditation process can participate as long as they are accredited within four years
- Demonstrate fiscal soundness by having been in operation for one school year or provide the department with a statement by a certified public accountant confirming that the private school is insured and that it has sufficient capital or credit to operate in the upcoming school year (in lieu of a statement, a surety bond or letter of credit for the amount equal to the scholarship funds for any quarter may be filed with the department)
- Comply with the federal antidiscrimination provisions of 42 U.S.C. §2000d
- Meet state and local health and safety requirements
- · Be accountable academically to parents for meeting the educational needs of the student
- Administer annually a nationally recognized norm-referenced test as established by the State Board of Education
 - A student with an IEP that provides for an exemption to standardized testing is not required to take
 the test; however, schools shall annually prepare a portfolio that provides information on a
 student's progress to the student's parents if a student is exempt from standardized testing
- · Comply with all state laws and regulations governing private schools
- Adhere to the tenets of its published disciplinary procedures before expulsion of a participating student



| DATA UPDATE | |
|----------------------------|-------------|
| Average Scholarship Amount | \$6,899 |
| Schools Participating | 34 |
| 2019 Expenditures | \$2,897,580 |

- The student's household income level does not exceed 300% of the federal poverty level (\$78,600 for a family of four in 2020-21) or the student is on the direct certification list (list of children who qualify for the food assistance program, the Temporary Assistance to Needy Families Program, or the Food Distribution on Indian Reservations program) OR
- The student is currently placed, or during the previous state fiscal year was placed, in foster care or in out-of-home care AND
- The student is eligible to enroll in kindergarten or has spent the prior school year (2018-19) in attendance at a Florida public school. Prior attendance means the student was enrolled in and in attendance at a Florida public school during both the October and February student counts. A sibling of a student who is participating in the scholarship program under the above eligibility criteria is eligible for a scholarship if the student resides in the same household as the sibling.

SCHOLARSHIP FUNDING ORGANIZATION (SFO) REQUIREMENTS

- Must be annually approved by the State Board of Education
- Allowed to keep 3% of the total amount of all scholarships awarded under chapter 1002 funds raised to cover operating expenses if the SFO has operated with clean audits for more than three years
- Shall verify the household income level of students and submit the verified list of students and related documentation to the department
- Submit to the state:
- Financial and compliance audit performed by certified public accountant
- Operational audit conducted by the state auditor general
- Quarterly reports on the number of scholarship recipients and participating schools

SCHOOL REQUIREMENTS

- Be approved by the state
- Submit to the state annual sworn compliance reports regarding all local and state health and safety codes
- Comply with the federal nondiscrimination requirements of 42 U.S.C. §2000d
- Teachers and other school personnel working with scholarship recipients must undergo federal background checks
- Teachers must have a bachelor's degree, three years of teaching experience, or special expertise; schools must notify parents in writing, or on the school's website, the credentials of all teachers
- Schools in operation less than three years must obtain a surety bond or letter of credit to cover the value of the scholarship payments for one quarter
- Any school receiving more than \$250,000 in scholarships must provide financial reporting to the state; schools with consecutive years of material exceptions within the financial reports may be deemed ineligible to participate by the state commissioner of education
- Provide a written explanation to the parent of the student's progress annually and cooperating with parents who choose to have the student participate in statewide assessments
- Notify the Department when a scholarship student withdraws from the school
- Beginning in 2019-20, new schools must receive a satisfactory site visit from the Florida Department of Education before the school is eligible to receive scholarship funding
- Annually administer or make provision for students participating in the program to take one of the nationally norm-referenced tests identified by the department or to take the statewide assessments and report a student's scores to his or her parent

This program ranks

4th

out of 13

Voucher Programs

60%

58 out of 96 pts.

PROGRAM TYPE Voucher

- Income based

SCHOLARSHIP CAP

- Whichever is less:
- 95% of public school funding students would have received
- Tuition and fees of private school

STATEWIDE CAP

- 18,000 students for 2019-2020 school year
- 46,889 students for 2020-2021 school year

YEAR ENACTED 2019



| DATA UPDATE | |
|-----------------------------------|---------------|
| Schools Participating | 1,492 |
| Total Amount of 2019 Expenditures | \$101,249,006 |
| Avg. Scholarship Amount | \$6,972 |



5th

out of 17

Special Education Programs

68%

52 out of 76 pts.

PROGRAM TYPE

Education Savings Account
- Special needs

SCHOLARSHIP CAP

 90% of the amount of public school funding that the student would have received in a public school

ENROLLMENT CAP

None

PROGRAM FUNDING

• \$147.9 million appropriated for 2019-20

YEAR ENACTED

2014

STUDENT ELIGIBILITY

- Student must have been diagnosed with one of the following: anaphylaxis, autism, cerebral palsy, deafness, Down syndrome, dual sensory impaired, high-risk, hospital or homebound, intellectual disability, muscular dystrophy, Phelan-McDermid syndrome, Prader-Willi syndrome, a rare disease as defined by the National Organization for Rare Disorders, spina bifida, traumatic brain injury, visually impaired, Williams syndrome, or be considered a high-risk 3-, 4- or 5-year-old child with a developmental delay in cognition, language or physical development
- Student must have either an Individual Education Plan (IEP) from a Florida school district or a formal diagnosis from a licensed physician or psychologist

PARENT REQUIREMENTS

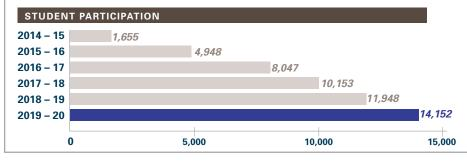
- Parent must sign an agreement with the scholarship funding organization (SFO) annually to:
- Affirm that the student is enrolled in a program that meets regular school attendance requirements
- Use program funds only for authorized purposes, including not submitting payment to both Medicare and Gardiner for the same service
- Ensure that the student takes all appropriate standardized assessments, either the state assessment test or a nationally recognized norm-referenced test
- Affirm that the parent will not transfer any college saving funds to another beneficiary
- Affirm that the parent will not take possession of any funding provided by the state

SCHOLARSHIP FUNDING ORGANIZATION (SFO) REQUIREMENTS

- Participate in the Florida Tax Credit Scholarship Program
- Determine student eligibility
- Provide the Department of Education with information on the student to enable the Department to report the student for funding
- Establish and maintain separate accounts for each eligible student
- · Verify qualifying expenditures
- Return any unused funds to the Department when the student is no longer eligible for a Gardiner Scholarship

SCHOOL REQUIREMENTS

- Comply with all requirements of private schools participating in the John M. McKay Scholarship for Students with Disabilities Program or the Florida Tax Credit Scholarship program and all requirements under Section 1002.421, Florida Statutes
- Provide SFO with all documentation required for the student's participation, including the private school the student attends and student fee schedules
- Be academically accountable to the parent by:
 - Providing to the parent a quarterly written explanation of the student's progress
 - Annually administering, for students participating in the program in grades 3-10, one of the
 nationally norm-referenced tests identified by the Florida Department of Education or the statewide
 assessments; a participating private school shall report a student's scores to the parent; students
 with disabilities for whom standardized testing is not appropriate are exempt from this requirement
- Any school receiving more than \$250,000 in scholarships must provide financial reporting to the state



| DATA UPDATE | |
|----------------------------|---------------|
| Schools Participating | 1,824 |
| SFOs Operating | 2 |
| Average Scholarship Amount | \$10,000 |
| 2019 Expenditures | \$147,822,950 |

DONOR ELIGIBILITY

- The purchaser of a motor vehicle is granted a credit of 100% of an eligible contribution made to an eligible nonprofit scholarship funding organization against any state tax, up to \$105
- Donations are collected from the purchaser by a car dealer, designated agent, or private tag agent as a result of the purchase or acquisition of a motor vehicle

SCHOLARSHIP FUNDING ORGANIZATION (SFO) REQUIREMENTS

- Must be annually approved by the State Board of Education
- Allowed to keep 3% of funds raised to cover operating expenses if the SFO has operated with clean audits for more than three years
- Make scholarships available for more than one school
- Submit to the state:
 - Financial and compliance audit performed by certified public accountant
- Operational audit conducted by the state auditor general
- Quarterly reports on the number of scholarship recipients and participating schools

SCHOOL REQUIREMENTS

- Be approved by the state
- Submit to the state annual sworn compliance reports regarding all local and state health, fire and safety codes
- Comply with the federal nondiscrimination requirements of 42 U.S.C. §2000d
- Teachers and other school personnel working with scholarship recipients must undergo federal background checks; school owners and operators must undergo a federal background check every five years
- Teachers must have a bachelor's degree, three years of teaching experience or special expertise; schools must notify parents in writing, or on the school's website, about the qualifications of classroom teachers
- Schools must send quarterly reports to parents on student's progress
- Schools in operation less than three years must obtain a surety bond or letter of credit to cover the value of the scholarship payments for one quarter
- Any school receiving more than \$250,000 in scholarships must provide financial reporting to the state
- Schools with consecutive years of material exceptions within the financial reports may be deemed ineligible to participate by the state commissioner of education
- Scholarship students in grades 3-10 must take a nationally recognized norm-referenced test or the state public school assessment; all schools with at least 30 students in grades 3-10 taking the test in consecutive years will have the gain scores published by state researchers
- DOE will conduct site visits for all new participating schools; new schools must receive a satisfactory site visit from DOE before the school is eligible to receive scholarship funding
- DOE is required to contract with an independent entity to provide an annual evaluation of the school program by reviewing the school climate and code of conduct at each public school at which 10 or more students transferred; reviewing performance of participating private schools which have at least 51% of students participating in the program and at least 10 participating students who take the state assessment; and surveying the parents of participating students to determine satisfaction

This program ranks

2nd

out of 20

Tax Credit Scholarship Programs

80%

107 out of 134 pts.

PROGRAM TYPE

Tax Credit Scholarship—individual

Bullied and harassed students

TAX CREDIT VALUE



100% of donation

SCHOLARSHIP CAP

- For private school scholarships, whichever is less:
- Tuition and fees; or the maximum scholarship amount: which varies by grade level and by county. The average scholarship amount is between \$6,775 and \$7,250.
- Alternatively, eligible students may receive up to a \$750 scholarship for transportation to an out-of-district public school


DONOR TAX CREDIT CAP

• 100% of state tax liability, up to \$105 per purchase

STATEWIDE CAP

None

YEAR ENACTED



| DATA UPDATE | |
|----------------------------|-------------|
| Schools Participating | 69 |
| SFOs Operating | 1 |
| Average Scholarship Amount | \$2,284 |
| 2019 expenditures | \$2,209,319 |



out of 17

Special Education **Programs**

62 out of 76 pts.

PROGRAM TYPE

Voucher

- Special needs

SCHOLARSHIP CAP

- Whichever is less:
- 95% of public school funding students would have received
- Tuition and fees of private school

ENROLLMENT CAP

None

PROGRAM FUNDING

No specific program appropriation - funded through the Florida **Education Finance Program**

YEAR ENACTED

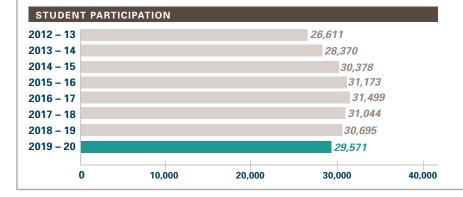
1999

STUDENT ELIGIBILITY

- Student must:
 - Have an Individualized Education Plan (IEP) or have an accommodation plan under Section 504 of the Rehabilitation Act
 - Have spent the prior school year in attendance at a Florida public school or the Florida School for the Deaf and the Blind
- Children of U.S. military personnel who are transferring are exempt from the prior year public school attendance requirement
- Children who received specialized instructional services under the Voluntary Pre-K Education Program (VPK) the previous school year are exempt from prior year public school attendance requirement

SCHOOL REQUIREMENTS

- Be approved by the state
- · Submit to the state annual sworn compliance reports regarding all local and state health and safety
- Comply with the federal nondiscrimination requirements of 42 U.S.C. §2000d
- Teachers and other school personnel working with scholarship recipients must undergo federal background checks
- Teachers must have a bachelor's degree, three years of teaching experience, or special expertise; schools must notify parents in writing, or on the school's website, of the credentials of all teachers
- Schools in operation less than three years must obtain a surety bond or letter of credit to cover the value of the scholarship payments for one quarter
- Any school receiving more than \$250,000 in scholarships must provide financial reporting to the state; schools with consecutive years of material exceptions within the financial reports may be deemed ineligible to participate by the state commissioner of education
- Provide a quarterly written explanation to the parent of the student's progress, and cooperate with parents who choose to have the student participate in statewide assessments
- Notify the Department when a scholarship student withdraws from the school
- Beginning in 2019-20, new schools must receive a satisfactory site visit from the Florida Department of Education before the school is eligible to receive scholarship funding



| DATA UPDATE | |
|--------------------------------|---------------|
| Schools Participating | 1,538 |
| Average Scholarship Amount IEP | \$8,262 |
| 504 plan | \$4,262 |
| 2019 Expenditures | \$220,792,518 |

- Family income cannot exceed 260% of the federal poverty level (\$68,120 for a family of four in 2020-21) for a partial scholarship
- Renewing students get first priority. Students with family income at or below 185% of the federal poverty level (\$48,470 for family of four in 2020-21), renewing students, and students in foster care or out-of-home care get priority

SCHOLARSHIP FUNDING ORGANIZATION (SFO) REQUIREMENTS

- Must be annually approved by the State Board of Education
- Allowed to keep 3% of scholarships awarded to cover operating expenses if the SFO has operated with clean audits for more than three years
- May carry forward up to 25% of funds for the next year's scholarships
- Make scholarships available for more than one school
- · Submit to the state:
- Financial and compliance audit performed by certified public accountant
- Operational audit conducted by the state auditor general
- Quarterly reports on the number of scholarship recipients and participating schools

SCHOOL REQUIREMENTS

- Be approved by the state
- Submit to the state annual sworn compliance reports regarding all local and state health, fire and safety codes
- Comply with the federal nondiscrimination requirements of 42 U.S.C. §2000d
- Teachers and other school personnel working with scholarship recipients must undergo federal background checks; school owners and operators must undergo a federal background check every five years
- Teachers must have a bachelor's degree, three years of teaching experience or special expertise; schools must notify parents in writing, or on the school's website, of the credentials of all leachers
- Schools must send quarterly reports to parents on students' progress
- Schools in operation less than three years must obtain a surety bond or letter of credit to cover the value of the scholarship payments for one quarter
- Any school receiving more than \$250,000 in scholarships must provide financial reporting to the state
- Schools with consecutive years of material exceptions within the financial reports may be deemed ineligible to participate by the state commissioner of education
- Scholarship students in grades 3-10 must take a nationally recognized norm-referenced test or the state public school assessment. All schools with at least 30 students in grades 3-10 taking the test in consecutive years will have the learning gains scores published by state researchers
- Beginning in 2019-20, new schools must receive a satisfactory site visit from the Florida Department of Education before the school is eligible to receive scholarship funding

STATEWIDE CAP

- \$873.5 million (2018-19)
- Cap is allowed to increase by 25% in any year after 90% of the cap is reached

This program ranks

out of 20

Tax Credit Scholarship **Programs**

118 out of 142 pts.

PROGRAM TYPE

Tax Credit Scholarship

- Corporate
- Means-tested

TAX CREDIT VALUE



100% of donation

SCHOLARSHIP CAP

- For private school scholarships, whichever is less:
- Tuition and fees; or the maximum scholarship amount which varies by grade level and by county. The average scholarship amount is between \$6,775 and \$7,250.
- \$750 scholarship covering transportation to an out-of-district public school

DONOR TAX CREDIT CAP

• 100% of state tax liability

YEAR ENACTED 2001

| 2013 – 14 | | 59,822 | | |
|-----------|--|--------|--------|---------|
| 2014 – 15 | | | 69,950 | |
| 2015 – 16 | | | 78,664 | |
| 2016 – 17 | | | | 98,936 |
| 2017 – 18 | | | | 108,098 |
| 2018 – 19 | | | | 100,512 |
| 2019 – 20 | | | | 111,219 |
| | | | | |

| DATA UPDATE | |
|----------------------------|---------------|
| Schools Participating | 1,870 |
| SFOs Operating | 2 |
| Average Scholarship Amount | \$6,844 |
| 2019 Donations | \$705,095,647 |



14th

out of 20

Tax Credit Scholarship Programs

52%

74 out of 142 pts.

PROGRAM TYPE

Tax Credit Scholarship—corporate and individual

TAX CREDIT VALUE



100% of donation

SCHOLARSHIP CAP

- 100% of state and local per-pupil funding
- \$10,387 for 2018-2019 school year"

DONOR TAX CREDIT CAP

- \$1,000 single
- \$2,500 married couple
- 75% of corporation's state income tax liability
- \$10,000 for S corporations and LLCs

STATEWIDE CAP

\$100 million

YEAR ENACTED

2008

STUDENT ELIGIBILITY

 Student must have attended public school the previous year or be entering prekindergarten, kindergarten or 1st grade

STUDENT SCHOLARSHIP ORGANIZATION (SSO) REQUIREMENTS

- Use at least 90% of contributions for scholarships
- · Make scholarships available for more than one school
- Have an independent board of directors
- · Ensure donors cannot designate their donations to any individual student
- Submit annually to the state:
 - Data on accepted contributions and tax credits approved
 - Independent review of financial statements by a certified public accountant
- Total number of students and total dollar value of scholarships awarded each year
- Publicly disclose annually:
 - Total number of scholarships approved
 - Total number and amount of donations received
- Household income of scholarship recipients

SCHOOL REQUIREMENTS

- · Be accredited or in the process of becoming accredited
- · Comply with the federal Civil Rights Act of 1964
- · Comply with all state private school regulations, including health and safety codes



| DATA UPDATE | |
|----------------|---------------------------|
| SSOs Operating | 20 |
| 2019 Donations | \$95,000,000 (APPROX.) |



- Student must:
 - Have attended public school the previous year or have a parent who is an active-duty military service member stationed in Georgia within the previous year
- Have an Individualized Education Program (IEP) at some point during the previous school year prior to receiving a scholarship
- Waivers from one year public school attendance requirement for military dependents; discretionary waiver from one year public school requirement for medical need

SCHOOL REQUIREMENTS

- Notify state regarding intention to participate
- · Demonstrate financial viability
- Comply with the federal nondiscrimination requirements of 42 U.S.C. §2000d
- Comply with state health and safety requirements
- · Be accredited or in the process of becoming accredited
- · Require teachers to have a bachelor's degree or three years' experience in education or health
- Provide parents with teachers' credentials
- Report to parents and state regarding students' academic progress

This program ranks

7th

out of 17

Special Education Programs

66%

50 out of 76 pts.

PROGRAM TYPE

Voucher

- Special needs

SCHOLARSHIP CAP

- Whichever is less:
- Amount of public school funding student would have received
- Tuition and fees of private school

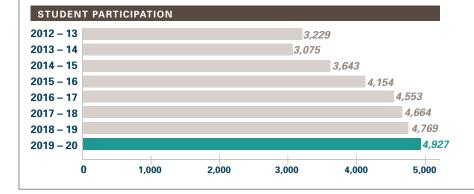
ENROLLMENT CAP

None

PROGRAM FUNDING

No specific program appropriation

YEAR ENACTED



| DATA UPDATE | |
|----------------------------|--------------|
| Schools Participating | 290 |
| Average Scholarship Amount | \$6,761 |
| 2019 Expenditures | \$33,205,756 |



7th

out of 20

Tax Credit Scholarship Programs

63%

85 out of 134 pts.

PROGRAM TYPE

Tax Credit Scholarship—corporate and individual

- Means-tested

TAX CREDIT VALUE



75% of donation

SCHOLARSHIP CAP

- Whichever is less:
- Tuition and fees OR
- Statewide average operational expense per pupil
- 100% of scholarship cap for students whose household income is less than 185% of the federal poverty guidelines (\$48,470); 75% for students whose household income is 185% to 249% of the federal poverty guidelines (\$48,470 to \$65,238); and 50% for students whose household income is 250% to 400% of the federal poverty guidelines (\$65,550 to \$104,800)
- Students eligible to receive services under the Individuals with Disabilities Education Act can receive 200% of the average operational expense per pupil; students who are English learners can receive 120%; students who are gifted and talented can receive 110%

DONOR TAX CREDIT CAP

• \$1 million

STUDENT ELIGIBILITY

- Family income cannot exceed 300% of the federal poverty level (\$78,600 for family of four in 2020-21)
- Renewing student's family income can increase to 400% of federal poverty level (\$104,800 for family of four in 2020-21)
- Priority given to returning scholarship students; students whose family income does not exceed 185% of the federal poverty level (\$48,470 for family of four in 2020-21); students who live in a focus district (district that has at least one school where at least one student subgroup's average performance is at or below the state average for the lowest 10% of student performance or a school with an average graduation rate of less than 60%); and students who are siblings of current scholarship students
- Private school students are eligible

SCHOLARSHIP GRANTING ORGANIZATION (SGO) REQUIREMENTS

- Use at least 95% of contributions for scholarships
- Carry forward no more than 25% of contributions to the following calendar year; starting with the 2022-23 school year, no contributions may be carried forward
- Must not allow corporate contributions to be directed to a particular school or subset of schools, but may allow individual contributions to be directed to a school or subset of schools
- Comply with the antidiscrimination provisions of 42 U.S.C. 2000d
- Submit to the state annually:
 - Total number of certificates of receipt issued and the total dollar amount of contributions received
 - Total dollar amount of scholarships awarded to eligible students
 - Name and address for students for which scholarships were issued, including the number, grade, race, gender, income level and total dollar value of scholarship used at each school by priority group
 - Financial audit performed by certified public accountant

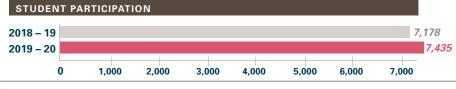
SCHOOL REQUIREMENTS

- Be recognized by the State Board of Education
- Comply with health and safety codes and federal and state nondiscrimination laws
- Conduct background checks on school employees
- Annually administer state assessments and report student results

STATEWIDE CAP

- \$100 million
- Credits are awarded in a manner geographically proportionate to enrollment in private schools in the state, as determined by the Illinois Department of Revenue; if the cap is not reached by June 1, remaining credits are awarded on a first-come, first-served basis

YEAR ENACTED



| DATA UPDATE | |
|----------------------------|--------------|
| SGOs Operating | 7 |
| Average Scholarship Amount | \$7,137 |
| 2019 Donations | \$53,061,590 |

- Income Eligibility
 - 1. To qualify for 90% scholarship (pre-K Track only), student must be a member of a household with an annual income equal to or less than 69% of the amount to qualify for the Federal Free or Reduced Price Lunch Program (FRL) (\$33,444 for a family of four in 2020-21)
 - 2. To qualify for the 90% scholarship (all eligibility tracks besides pre-K), student must be a member of a household with an annual income equal to or less than 100% of the amount to qualify for FRL (\$48,470 for a family of four in 2020-21)
 - 3. To qualify for the 70% scholarship (all eligibility tracks besides pre-K), student must be a member of a household with an annual income equal to or less than 125% of the amount to qualify for FRL (\$60,588 for a family of four in 2020-21).
 - 4. To qualify for the 50% scholarship (all eligibility tracks besides pre-K, continuing choice, and special education), the student must be a member of a household with an annual income equal to or less than 150% of the amount to qualify for FRL (\$72,705 for a family of four in 2020-21).
 - 5. To qualify for the 50% scholarship (continuing choice and special education tracks only), the student must be a member of a household with an annual income equal to or less than 200% of the amount to qualify for FRL (\$96,940 for a family of four in 2020-21).

All students must satisfy the following two residence and age requirements:

- 1. Have legal settlement in Indiana; and
- 2. Be between the ages of five (5) and 22 no later than August 1 of the school year for which they are applying for a Choice Scholarship.

After satisfying the two residence and age requirements listed above, a student must satisfy the requirements for one of the eight eligibility tracks:

- 1. Continuing Choice Scholarship Student Track
- 2. Previous Choice Scholarship Student Track
- 3. Previous Scholarship Granting Organization (SGO) Award Track
- 4. Special Education Track
- 5. "F" Public School Track
- 6. Two Semesters in a Public School Track
- 7. Sibling Track
- 8. Pre-K Track

SCHOOL REQUIREMENTS

- Be accredited by either the state board or a national or regional accreditation agency that is recognized by the state board
- Not discriminate on the basis of race, color or national origin
- Conduct criminal background checks on employees
- Administer the Indiana Statewide assessments and report to the state data for A F ratings

• To remain eligible to accept new scholarship students, a school must not be rated as "D" or "F" for two or more consecutive years

- Grant the state full access to its premises for observing classroom instruction and reviewing any instructional materials and curricula
- Provide civic and character education and display related historical documents
- · Select students for admission via public lottery if the number of Choice Scholarship applicants exceeds the number of available seats

PROGRAM FUNDING

No specific program appropriation

YEAR ENACTED 2011

This program ranks

out of 13

Voucher **Programs**

60 out of 104 pts.

PROGRAM TYPE Voucher

- Means-tested

SCHOLARSHIP CAP

- Whichever is less:
 - Tuition and fees; or
- 90% of the state per-pupil funding for students with a family income not exceeding 100% of the required income for the FRL program; or
- 70% of the state per-pupil funding for students with a family income not exceeding 125% of the required income for the FRL program
- 50% of the state per-pupil funding for students with a family income not exceeding 150% or 200% of the required income for the FRL program (depending on type of scholarship)

ENROLLMENT CAP

None

| STUDEN | T PARTICIPATIO | ON* | | | |
|-----------|----------------|----------|--------|--------|--------|
| 2012 – 13 | | 9,139 | | | |
| 2013 – 14 | | | 19,809 | | |
| 2014 – 15 | | | | 29,148 | |
| 2015 – 16 | | | | 32, | .686 |
| 2016 – 17 | | | | | 34,299 |
| 2017 – 18 | | | | | 35,458 |
| 2018 – 19 | | | | | 36,290 |
| 2019 – 20 | | | | | 36,707 |
| | | 2000 | 2000 | 20.000 | 40.000 |
| (|) 10 | 0,000 20 | 0,000 | 30,000 | 40,000 |

| DATA UPDATE | |
|-----------------------------|---------------|
| Schools Participating | 326 |
| Average Scholarship Amount* | \$4,707 |
| Amount Awarded for FY 2019 | \$169,339,335 |

*This is a combination of period 1 and period 2 applicants



7th

out of 20

Tax Credit Scholarship Programs

63%

90 out of 142 pts.

PROGRAM TYPE

Tax Credit Scholarship corporate and individual – Means-tested

TAX CREDIT VALUE



50% of donation

SCHOLARSHIP CAP

Tuition and fees

DONOR TAX CREDIT CAP

None

STATEWIDE CAP

- \$15 Million (2019-2020)
- \$16.5 million (each year beginning after June 2020)

YEAR ENACTED

2009

STUDENT ELIGIBILITY

- Family income cannot exceed 200% of the amount required to qualify for the free or reduced-price lunch program (\$96,940 for family of four in 2020-2021)
- Student has been or is currently enrolled in a participating school

SCHOLARSHIP GRANTING ORGANIZATION (SGO) REQUIREMENTS

- Use at least 90% of contributions for scholarships
- Be certified by the state
- · Make scholarships available for more than one school
- Conduct criminal background checks on all SGO employees and board members
- Have an outside financial audit conducted and provide an annual report to the state

SCHOOL REQUIREMENTS

- Be accredited by a national or regional accreditation agency that is recognized by the state board
- Administer statewide assessments or other nationally recognized and norm-referenced assessment to all students in the school

| 2012 – 13 | | 4. | 638 | | |
|-----------|-------|-------|-------|-------|--------|
| 2013 – 14 | | | | | 11,067 |
| 2014 – 15 | | | | | 9,127 |
| 2015 – 16 | | | | | 9,424 |
| 2016 – 17 | | | | | 9,349 |
| 2017 – 18 | | | | | 9,744 |
| 2018 – 19 | | | | | 10,104 |
| 2019 – 20 | | | | | 10,012 |
| 0 | 2,000 | 4,000 | 6,000 | 8,000 | 10,000 |

| DATA UPDATE | |
|----------------------------|--------------|
| Schools Participating | 356 |
| SGOs Operating | 8 |
| Average Scholarship Amount | \$2,279 |
| 2019 Donations | \$22,820,658 |

}

STUDENT ELIGIBILITY

 Family income cannot exceed 400% of the federal poverty guideline (\$104,800 for family of four in 2020-21)

SCHOOL TUITION ORGANIZATION (STO) REQUIREMENTS

- Use at least 90% of contributions for scholarships
- Make scholarships available for more than one school
- Obtain an annual review of financial statements by a public accounting firm
- Submit data to the state on accepted contributions, grants awarded, and participating schools

SCHOOL REQUIREMENTS

- · Be accredited
- Comply with federal Civil Rights Act of 1964 and Iowa Chapter 216
- Comply with state health and safety codes

This program ranks

13th

out of 20

Tax Credit Scholarship Programs

53%

75 out of 142 pts.

PROGRAM TYPE

Tax Credit Scholarship—corporate and individual

- Means-tested

TAX CREDIT VALUE



65% of donation

SCHOLARSHIP CAP

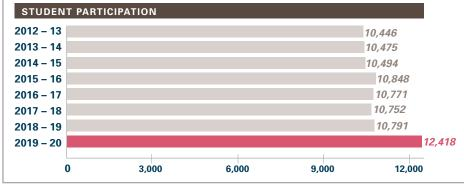
• Tuition only

STATEWIDE CAP

- \$13 million for tax year 2019
- \$15 million for tax year 2020

Beginning in tax year 2022, if donations in a year exceed 90% of the cap, then the cap shall increase by 10% in the following year up to a maximum cap of \$20 million.

YEAR ENACTED



| DATA UPDATE | |
|--------------------------------|--------------|
| Schools Participating | 143 |
| STOs Operating | 12 |
| Avg. Scholarship Amount (2017) | \$1,448 |
| 2019 Donations | \$17,565,069 |

20th

out of 20
Tax Credit Scholarship

Programs

37%

49 out of 134 pts.

PROGRAM TYPE

Tax Credit Scholarship—corporate and individual

Means-tested and failing schools

TAX CREDIT VALUE



70% of donation

SCHOLARSHIP CAP

• \$8,000

DONOR TAX CREDIT CAP

• 70% of state income tax liability not to exceed \$500,000 donation (\$350,000 credit)

STATEWIDE CAP

\$10 million

YEAR ENACTED

2014

STUDENT ELIGIBILITY

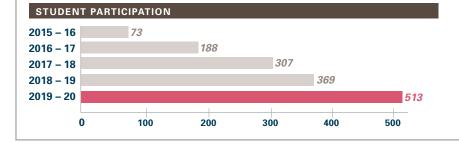
- Family income cannot exceed 130% of the federal poverty guideline (\$34,060 for a family of four for 2020-21)
- Student must:
 - Have attended a school determined to be one of the 100 lowest-performing public elementary schools in Kansas; or
 - Be younger than 6 years old when first seeking a scholarship and eligible to attend a school determined to be one of the 100 lowest-performing public elementary schools in Kansas

SCHOLARSHIP GRANTING ORGANIZATION (SGO) REQUIREMENTS

- Use at least 90% of contributions for scholarships within 36 months of receiving the contributions
- Issue a receipt prescribed by the Secretary of Revenue to any contributing taxpayer
- Receive written verification from the State Board of Education that a student is eligible prior to awarding an educational scholarship for students previously enrolled in a public school
- Report to the State Board of Education all students receiving a scholarship
- Ensure that qualified schools receiving scholarships are in compliance with the requirements of the program
- Have its accounts examined and audited by a certified public accountant at the end of each calendar
 year for verification that the education scholarships that were awarded were distributed to the eligible
 students, and file a copy of the audit with the State Board of Education
- Submit annually to the state (via a report approved by a certified public accountant):
- Names and addresses of eligible students receiving an educational scholarship from the SGO
- Total number and dollar amount of contributions received during the preceding year
- Total number and dollar amount of educational scholarships awarded in the preceding year
- SGOs receiving more than \$50,000 in donations annually must provide the State Board of Education a surety bond or financial information demonstrating the SGO's ability to pay the amount expected to be received during the school year

SCHOOL REQUIREMENTS

· Must be nonpublic elementary or secondary schools located in Kansas



| DATA UPDATE | |
|----------------------------|-------------|
| Schools Participating | 115 |
| SGOs Operating | 9 |
| Average Scholarship Amount | \$4,638 |
| 2019 Donations | \$2,524,488 |



- Students that have been evaluated by a Louisiana public school district and determined to be in need
 of services for specific exceptionalities and have an Individual Education Plan, district provided
 services plan or a nonpublic school created service plan.
- Student must:
 - Have an Individualized Education Program (IEP)
 - Be in need of services for autism, mental disability, emotional disturbance, developmental delay, other health-impairment-specific learning disability or traumatic brain injury
 - Be eligible to attend a public school
 - Reside in one of the six largest parishes: Jefferson, East Baton Rouge, Orleans, Caddo, St. Tammany or Lafayette

SCHOOL REQUIREMENTS

- Nonpublic schools must be approved by the Board of Elementary and Secondary Education (BESE), comply with *Brumfield v. Dodd*, an antidiscrimination order, and be located in Caddo, East Baton Rouge, Jefferson, Lafayette, Orleans, or St. Tammany parishes to be eligible
- Submit a notice of intent to participate to the Louisiana Department of Education
- Must have provided services to students with exceptionalities for at least two years prior to joining the program, and employ teachers with valid certification in special education
- Be approved by the state to participate
- Comply with state nondiscrimination and health and safety requirements
- Require teachers to be certified to teach special education

This program ranks

17th

out of 17

Special Education Programs

32%

24 out of 76 pts.

PROGRAM TYPEVoucher

- Special needs

SCHOLARSHIP CAP

- Families participating in this program receive an educational certificate, which is paid directly to the school on behalf of the family. The certificate is worth either approximately 50% of the per-pupil allocation of state funds to the student's local school district, or the school's tuition and fees, whichever is less. This amount averages approximately \$2,500 across the state.
- Whichever is less:
 - 50% of state per-pupil funding
 - Tuition of private school

YEAR ENACTED

PROGRAM FUNDING

2010

\$1 million

ENROLLMENT CAPNone



| DATA UPDATE | |
|----------------------------|-------------|
| Schools Participating | 24 |
| Average Scholarship Amount | \$2,513 |
| 2019 Expenditures | \$1,128,630 |



out of 13

Voucher **Programs**

60 out of 104 pts.

PROGRAM TYPE

Voucher

- Means-tested and failing schools

SCHOLARSHIP CAP

- Whichever is less:
- State and local per-pupil funding (state average of \$11,010 for 2016-17)
- Tuition, fees and costs associated with testing

ENROLLMENT CAP

None

PROGRAM FUNDING

- 2019 funding: \$41,965,707
- 2020 funding: \$41,965,707

YEAR ENACTED

0

1,000

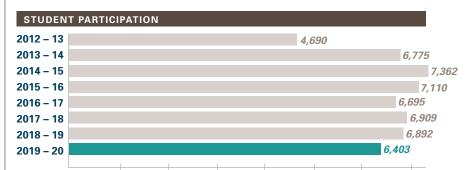
2008

STUDENT ELIGIBILITY

• Students entering kindergarten or enrolled in a C, D or F school with a family income that does not exceed 250% of the federal poverty guidelines (\$65,500 for family of four in 2020-21) or a continuing

SCHOOL REQUIREMENTS

- Public schools must be rated A or B based on the most recent school performance scores
- Private schools must be approved by the Board of Elementary and Secondary Education (BESE) and comply with Brumfield v. Dodd antidiscrimination order
- Private schools must submit a notice of intent to participate to the Louisiana Department of Education and be approved by the state to participate
- Comply with health and safety codes
- Not discriminate on the basis of race, color or national origin
- Use an open admissions process in enrolling scholarship recipients
- Administer all Louisiana state examinations required under the school and district accountability system
- Receive a Scholarship Cohort Index of at least 50 to remain eligible to accept new students
- Provide scholarships to no more than 20% of students for private schools in operation fewer than
- Submit to the state an annual independent financial audit conducted by a certified public accountant
- · Conduct criminal background checks on all school employees
- Maintain a curriculum of a quality at least equal to that prescribed for public schools



3,000

4,000

5,000

6,000

7,000

| DATA UPDATE | |
|----------------------------|--------------|
| Schools Participating | 128 |
| Average Scholarship Amount | \$6,324 |
| 2019 Expenditures | \$41,965,707 |

2,000



- Students are eligible if the student's family income does not exceed 250% of the federal poverty guidelines (\$65,550 for family of four in 2020-21) and the student either:
 - Is entering kindergarten for the first time; or
 - Was enrolled in a Louisiana public school during the previous year; or
 - Participated in either the Tuition Donation Rebate Program or Louisiana Scholarship Program during the previous year
- Priority given to students who are from public schools that received a letter grade of "D" or "F," received a scholarship in the previous year, or are siblings of participating students

SCHOOL TUITION ORGANIZATION (STO) REQUIREMENTS

- Use at least 95% of contributions for scholarships
- · Conduct background checks on school employees and board members
- Submit annually to the state:
 - Total number and dollar amount of contributions received and scholarships awarded
 - Total amount expended on administrative costs
 - Tuition and fee amounts published by participating schools
 - Information on contributions made by each contributor
 - Financial information report by a certified public accountant

SCHOOL REQUIREMENTS

- Be approved by the Board of Elementary and Secondary Education
- Not discriminate on the basis of race, color or national origin
- Conduct background checks on school employees
- Annually administer and report the results of the state test associated with the school and district
 accountability system for all participating students in grades that require testing under the state's
 accountability testing requirements for public schools
- Any school that has been operating for less than five years and receives more than \$50,000 in scholarship money must:
 - File financial information demonstrating its financial viability
 - File a surety bond
- Maintain a curriculum of a quality at least equal to that prescribed for public schools

This program ranks

 4^{th}

out of 20

Tax Credit Scholarship Programs

65%

92 out of 142 pts.

PROGRAM TYPE

Tax Credit Scholarship—corporate and individual

Means-tested and failing schools

TAX CREDIT VALUE



95% of donation

SCHOLARSHIP CAP

School Tuition
Organizations determine scholarship amounts.
Amounts cannot exceed the school's tuition and fees or 80% of state per-pupil funding for elementary and middle school (approximately \$4,000) and 90% for high school (approximately \$4,500), whichever is less.

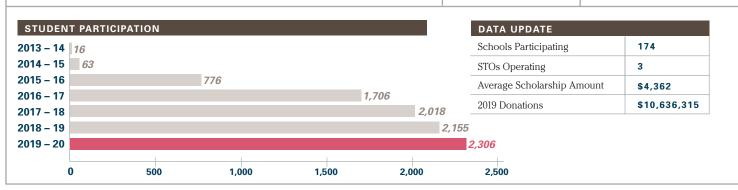
DONOR TAX CREDIT CAP

• 100% of state tax liability

YEAR ENACTED 2012

STATEWIDE CAP

None







- Family income must qualify for the free or reduced lunch program (\$48,470 for a family of four in 2020-21)
- An appointed BOOST Advisory Board reviews categories of eligible applicants ranked by family
 income by the Maryland State Department of Education and determines award amounts for
 categories of eligible students who will receive a scholarship; priority is given to students who
 received a scholarship the preceding year and to students who are transferring from a public to a
 nonpublic school

SCHOOL REQUIREMENTS

- Participate in Maryland's Aid to Non-Public Schools Program for textbooks and computer hardware
- Provide more than only prekindergarten and kindergarten programs
- · Administer national, norm-referenced assessments
- Comply with Maryland's Title VI of the Civil Rights Act of 1964 as amended and Title 20, Subtitle 6 of the State Government Article, and not discriminate in student admissions, retention, or expulsion or otherwise discriminate against any student on the basis of race, color, national origin, sexual orientation, gender identity, or gender expression

This program ranks

13th

out of 13

Voucher Programs

40%

42 out of 104 pts.

PROGRAM TYPE Voucher

- Means-tested

SCHOLARSHIP CAP

- Whichever is less:
- The statewide average per-pupil expenditure by all school districts
- Tuition

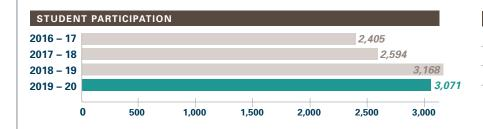
ENROLLMENT CAP

None

PROGRAM FUNDING

\$7.5 million (FY 2020)

YEAR ENACTED



| DATA UPDATE | |
|------------------------|-------------|
| Schools Participating | 163 |
| Average Voucher Amount | \$2,429 |
| FY 2020 Appropriation | \$7,500,000 |



out of 17

Special Education **Programs**

34 out of 68 pts.

PROGRAM TYPE Voucher

- Special needs

SCHOLARSHIP CAP

• 100% of the Mississippi Adequate Education Program base student cost

PROGRAM FUNDING

None specified in the law

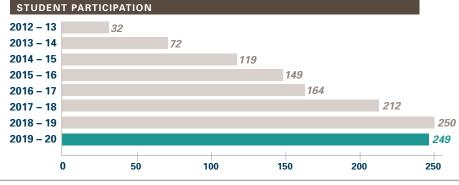
YEAR ENACTED

2012

STUDENT ELIGIBILITY

- · Student must:
 - Be diagnosed with dyslexia by a licensed psychologist, psychometrist, or speech-language pathologist
- Have been accepted for admission to a state-accredited special-purpose nonpublic school
- Have parents that submitted a completed Dyslexia Therapy Program / Scholarship Application packet to the Mississippi Department of Education (MDE) for the upcoming school year that includes proof of enrollment and verification of acceptance
- Have been enrolled in a public school during the previous school year at the time that average daily attendance (ADA) was determined for the public school systems or attended a previously approved participating special-purpose nonpublic school

- Be a state-accredited special-purpose school
- Provide comprehensive dyslexia therapy instruction delivered by Mississippi Department of Education-licensed dyslexia therapists to children diagnosed with dyslexia as a primary learning disability
- · Use daily Orton-Gillingham-based therapy
- Have school leadership trained in dyslexia
- Provide the state all documentation required for a student's participation
- Provide parents with a written explanation of the student's progress
- Conduct background checks on teachers and other school personnel
- Submit to annual audits of financial records by the state auditor
- · Be academically accountable to the parent or legal guardian for meeting the educational needs of the student by, at a minimum, annually providing to the parent or legal guardian a written explanation of the student's progress



| DATA UPDATE | |
|----------------------------|--------------------------|
| Schools Participating | 6 |
| Average Scholarship Amount | \$5,114 |
| 2019 Expenditures | \$1,273,443 (APPROX.) |



PARENT REQUIREMENTS

- Parent must sign an agreement promising to:
 - Provide an organized, appropriate educational program with measurable annual goals
- Document his or her participating student's disability
- Not enroll his or her participating student in a public school and not participate in the state's Dyslexia Therapy Scholarship or the Speech-Language Therapy Scholarship
- Acknowledge as part of the agreement that the participating student has no individual
 entitlement to a free appropriate public education from his or her home school district, including
 special education and related services, for as long as the student is participating in the program
- Parents must use program funds only for authorized purposes
- Every three years after initial enrollment in the program, a parent of a participating student must document that the student continues to be identified by the school district, a federal or state government agency, or a licensed physician or psychometrist as a child with a disability as defined by the federal Individuals with Disabilities Education Act (20 U.S.C. §1401(3))

SCHOOL REQUIREMENTS

- Be accredited by a state or regional accrediting agency or be approved/licensed by the State Department of Education
- Comply with the nondiscrimination policies set forth in 42 U.S.C. §1981
- Provide parents with details of the school's programs, qualifications, experience and capacities to serve students with special needs
- Comply with all health and safety laws or codes that apply to nonpublic schools
- Hold a valid occupancy permit if required by the school's municipality
- Have no public record of fraud or malfeasance
- Offer participating students the option of taking a nationally standardized norm-referenced achievement test
- Conduct criminal background checks on employees, and exclude from employment any person not
 permitted by state law to work in a nonpublic school or anyone who might reasonably pose a threat
 to the safety of students

This program ranks

16th

out of 17

Special Education Programs

43%

33 out of 76 pts.

PROGRAM TYPE

Education Savings Account
- Special needs

SCHOLARSHIP CAP

- \$6,765 for 2019-2020
 - This amount will increase or decrease by the same proportion as the base student cost is increased or decreased

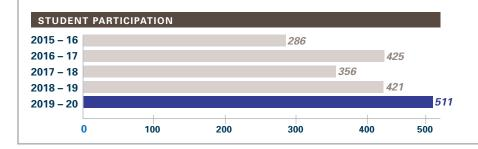
ENROLLMENT CAP

- 2,500 students in 2019-2020
 - New student enrollment is limited to 500 additional students each year thereafter; these numbers are dependent on available funding and the amounts appropriated by the state legislature

PROGRAM FUNDING

\$5 million

YEAR ENACTED



| DATA UPDATE | |
|----------------------------|-------------|
| Scholarships Awarded | 694 |
| Schools Participating | 211 |
| Average Scholarship Amount | \$6,765 |
| 2019 Expenditures | \$3,404,747 |



This Guidebook
does not score or
rank programs
that did not have at
least 30 students
enrolled for the
2019-2020
school year.

PROGRAM TYPEVoucher

- Special needs

SCHOLARSHIP CAP

• 100% of the Mississippi Adequate Education Program base student cost (state portion of per-pupil funding)

PROGRAM FUNDING

No specific program appropriation

YEAR ENACTED

2013


STUDENT ELIGIBILITY

- · Student must:
- Be entering grades K-6
- Be evaluated and diagnosed with a speech-language impairment
- Have previously attended a public or been enrolled in a nonpublic special purpose school that emphasizes instruction in speech-language therapy and intervention

PARENT REQUIREMENTS

• Parents agree to pay for transportation costs to the private school, and understand that being approved for and accepting the Speech-Language Therapy Program/Scholarship prohibits them from applying for or accepting similar scholarship programs, such as the Education Scholarship Account or Dyslexia Scholarship.

- Be approved as a state-accredited nonpublic special-purpose school that is organized to provide, and emphasizes instruction in, speech-language therapy and intervention as the primary purpose of the school
- Provide comprehensive speech-language therapy instruction delivered by speech-language pathologists licensed by the State Department of Education and the American Speech-Language-Hearing Association
- Annually provide the parents of scholarship students a written explanation of the student's progress
- Allow for an annual audit of its financial records by the state auditor, and file a copy of the audit
 report and accompanying management letter with the State Board of Education



| DATA UPDATE | |
|-----------------------|----------|
| Schools Participating | 1 |
| 2019-20 Expenditures | \$10,917 |

• Students between the ages of 5 and 18

STUDENT SCHOLARSHIP ORGANIZATION (SSO) REQUIREMENTS

- Use at least 90% of contributions for scholarships
- Cannot restrict or reserve scholarships for use at a particular school/education provider
- Pay out contributions in the form of scholarships within three years after receiving them
- Have an annual analysis done by an independent certified public accountant that includes:
 - Total number and dollar value of individual and corporate contributions
 - Total number and dollar value of scholarships obligated to eligible students
- Total number and dollar value of scholarships awarded to eligible students
- Maintain separate accounts for scholarship funds and operating funds

SCHOOL (QUALIFIED EDUCATION PROVIDER) REQUIREMENTS

- Be accredited, have applied for accreditation, or be provisionally accredited by a state, regional, or national accreditation organization, or be a nonaccredited provider or tutor that has informed the child's parents in writing that the provider is not accredited and is not seeking accreditation
- Administer a nationally recognized standardized assessment test or criterion-referenced test, and make the results available to the child's parents
- Administer a nationally recognized standardized assessment for all 8th and 11th grade students, and
 provide the overall scores on a publicly accessible website or provide the composite results of the
 test to the Office of Public Instruction for posting on its website
- Satisfy the health and safety requirements prescribed by law for private schools in Montana

This program ranks

10th

Tax Credit Scholarship Programs

out of 20

61%

82 out of 134 pts.

PROGRAM TYPE

Tax Credit Scholarship—corporate and individual

TAX CREDIT VALUE



100% of donation

SCHOLARSHIP CAP

- 50% of per-pupil average of total public school expenditures is the maximum amount for each individual scholarship
- An SSO's average scholarship amount for all distributed scholarships for an academic year cannot exceed 30% of the per-pupil average

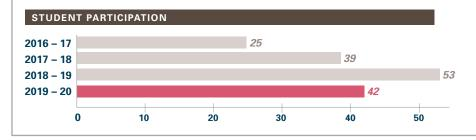
DONOR TAX CREDIT CAP

• \$150

PROGRAM FUNDING

Unknown

YEAR ENACTED



| DATA UPDATE | |
|----------------------------|---------|
| Schools Participating | 9 |
| SSOs Operating | 1 |
| Average Scholarship Amount | \$500 |
| FY 2019 Donations | \$1,980 |



out of 20

Tax Credit Scholarship **Programs**

91 out of 142 pts.

PROGRAM TYPE

Tax Credit Scholarship—

- Means-tested

TAX CREDIT VALUE



100% of donation

SCHOLARSHIP CAP

- \$8,262 for 2019-2020
- Increases by the annual growth of the Consumer Price Index

DONOR TAX CREDIT CAP

100% of tax liability

STATEWIDE CAP

- \$6.7 million (2018-19)
- \$11.45 million (2019-20)

YEAR ENACTED

2015

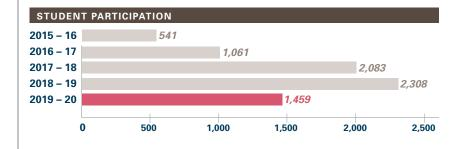
STUDENT ELIGIBILITY

• Family income cannot exceed 300% of the federal poverty guidelines (\$78,600 for family of four in 2020-21)

SCHOLARSHIP ORGANIZATION (SO) REQUIREMENTS

- The SO, board and staff cannot own or operate any school that receives money under the Nevada Educational Choice Scholarship Program
- Must be registered with the Department of Education and be a certified 501(c)(3) organization
- Cannot own or operate any school that receives money under the Nevada Educational Choice Scholarship Program
- Use at least 95% of contributions for scholarships
- Make scholarships available for more than one school
- Cannot limit scholarships to specific students
- Submit quarterly reports to the Department of Education as required by statute
- Submit to the Department of Education each year:
 - The total number and dollar amount of the donations, gifts and grants received by the scholarship organization during the preceding calendar year
- The total number of students to whom the scholarship organization granted scholarships during the preceding calendar year
- The total dollar amount of the scholarships made during the preceding calendar year
- For each school that enrolls a student who receives a scholarship from the SO, the name and address of the school, the number of students enrolled in the school for whom the grant was made, and the total dollar amount of the scholarships provided for students enrolled in the school
- A copy of an audited or compiled financial statement of the scholarship organization prepared by an independent certified public accountant
- Cannot award scholarships to new students unless the SO can provide a scholarship in that same amount for each school year until the student graduates from high school

- Be licensed by the Nevada Department of Education, which requires that schools:
- Provide instruction that meets or exceeds the Nevada State Standards, including 180 days of instruction and the same number of minutes of instruction per day that is required of public schools
- Comply with health and safety codes
- Submit a financial statement if the school has more than 30 students
- Conduct fingerprint checks for teachers and other school personnel
- Administer at least one nationally norm-referenced test that has been approved by the Department of Education to participating students and report the results to the Department
- Submit a report to the Department of Education that includes demographic information on each enrolled participating student, information on the scholarship organizations that serve those students, and how the scholarship money has been used



| DATA UPDATE | |
|----------------------------|-------------|
| Schools Participating | 98 |
| SOs Operating | 3 |
| Average Scholarship Amount | \$5,859 |
| 2019 Donations | \$9,827,999 |



- Family income cannot exceed 300% of the federal poverty guideline (\$78,600 for family of four in 2020-21)
- · Private school and homeschool students are also eligible

SCHOLARSHIP GRANTING ORGANIZATION (SGO) REQUIREMENTS

- Use at least 90% of contributions for scholarships
- Comply with state and federal antidiscrimination and privacy laws
- Be registered with the director of charitable trusts
- Be approved by the state
- Award at least 40% of scholarships to students who qualified for free and reduced-price lunch (\$48,470 for family of four in 2020-21) in the final year they were in public school or who received scholarships the previous year
- Must not restrict scholarships for use at a single school and not reserve scholarships for specific students
- Award at least a certain percentage of scholarships to students who either:
- Currently attend a New Hampshire public school, including a chartered public school; or
- Received a scholarship in the prior program year (the percentage of students who must meet one
 of these requirements is specified in state law and changes each year)
- Submit to the state
- Total number and dollar amount of scholarships awarded and the percentage of students eligible for free or reduced-price lunch for each of the student eligibility categories
- Total dollar amount of donations spent on administrative expenses
- Total carryover dollar amount
- Total dollar amount of contributions used and not used for scholarships
- Number of scholarships distributed, per school, and the dollar range of those scholarships
- Analysis, by ZIP code, of the place of residence for each student receiving a scholarship
- Number of students who graduated and the number who dropped out of school

SCHOOL REQUIREMENTS

- Comply with state home education law
- Be approved by the state department of education

YEAR ENACTED 2012

This program ranks

18th

out of 20

Tax Credit Scholarship Programs

49%

65 out of 134 pts.

PROGRAM TYPE

Tax Credit Scholarship corporate

- Means-tested

TAX CREDIT VALUE



85% of donation

SCHOLARSHIP CAP

- At least \$4,833 for students receiving special education programs or services
- The scholarship cap increases by the annual growth of the Consumer Price Index

DONOR TAX CREDIT CAP

• No more than 10% of the aggregate amount of tax credits permitted in a given year

STATEWIDE CAP

\$5.1 million

• Cap is allowed to increase by 25% in any year after 80% of the cap for the preceding year is reached

| STUDEN | IT PARTIC | IPATION | | | | | | | |
|-----------|-----------|---------|-----|-----|-----|-----|-----|-----|-----|
| 2013 – 14 | | 103 | | | | | | | |
| 2014 – 15 | 40 | | | | | | | | |
| 2015 - 16 | | 138 | 3 | | | | | | |
| 2016 – 17 | | | 178 | | | | | | |
| 2017 – 18 | | | | | 332 | | | | |
| 2018 – 19 | | | | | | 416 | | | |
| 2019 – 20 | | | | | | | | | 657 |
| | 0 | 100 | 200 | 300 | 400 | 0 | 500 | 600 | |

| DATA UPDATE | |
|-----------------------------------|-------------|
| Schools Participating | 68 |
| SGOs Operating | 2 |
| Average Scholarship Amount | \$2,182 |
| Total Amount of 2019 Expenditures | \$1,433,411 |



9th

out of 17

Special Education Programs

58%

44 out of 76 pts.

PROGRAM TYPE

Voucher

- Special needs

SCHOLARSHIP CAP

• \$8,000

ENROLLMENT CAP

None

PROGRAM FUNDING

 Net appropriation \$13.1 million

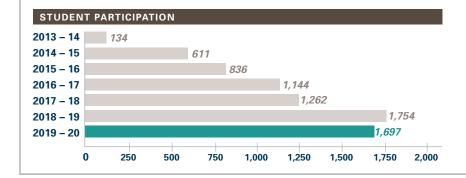
YEAR ENACTED

2013

STUDENT ELIGIBILITY

- Student must meet all of the following:
 - Is 5 years old on or before August 31
 - Has not graduated from high school
 - Is a resident of North Carolina
- Is a child with a disability who requires special education, as documented by the public school Individualized Education Program (IEP)
- Student must also meet at least one of the following criteria:
 - Received a Disabilities Grant last year (renewal); or
 - Was a full-time student attending a North Carolina public school or Department of Defense school in North Carolina last spring semester; or
- Has a parent on full-time active duty with the military, is a foster child, or was adopted within the last year; or
- Is entering kindergarten or 1st grade; or
- Has lived in North Carolina at least six months

- Private schools must register with the North Carolina Division of Non-Public Education (DNPE), thus meeting the following criteria:
 - Administer to all students in grades 3, 6, and 9 each school year a nationally standardized achievement test (waived in 2019-2020 school year due to COVID-19)
 - Administer to all grade 11 students a nationally standardized test measuring competency in the verbal and quantitative areas (waived in 2019-2020 school year due to COVID-19)
- Meet state nondiscrimination policies
- Home schools must register with the North Carolina Division of Non-Public Education, thus meeting the following criteria:
 - Parents/guardians homeschooling their children must hold at least a high school diploma or its equivalent
 - Provide a Notice of Intent to Operate a Home School to DNPE, including the name and address of the school along with the name of the school's owner and chief administrator, and elect to operate as religious or nonreligious
 - Operate on a regular schedule during at least nine calendar months of the year
 - Maintain disease immunization and annual attendance records for each student
 - Have a nationally standardized achievement test administered annually to each student
 - Notify DNPE when the school is no longer in operation



| DATA UPDATE | |
|----------------------------|--------------|
| Schools Participating | 343 |
| Average Scholarship Amount | \$6,115 |
| 2019 Expenditures | \$10,377,289 |



- Student must meet all of the following:
 - Is 5 years old on or before August 31
 - Family income cannot exceed 133% of the amount required to qualify for the federal free or reduced-price lunch program (\$64,465 for family of four in 2020-21)
 - Has not graduated from high school and has not been in college
 - Is a North Carolina resident
- Student must meet at least one of the following:
 - Received an Opportunity Scholarship last year (renewal); or
 - Was a full-time student attending a North Carolina public school or Department of Defense school in North Carolina last spring semester; or
 - Entering kindergarten or 1st grade; or
 - In foster care or was adopted within the last year; or
 - Has a parent on full-time active duty with the military

SCHOOL REQUIREMENTS

- Register with the North Carolina Division of Non-Public Education, thus meeting the following criteria:
 - Administer to all students in grades 3, 6, 9 and 11 each school year a nationally standardized achievement test (waived in 2019-2020 school year due to COVID-19)
- Meet state nondiscrimination policies
- · Provide the state with documentation for tuition and fees charged
- · Conduct criminal background checks on staff members with the highest decision-making authority
- Provide parents with an annual written explanation of the student's progress, including scores on standardized achievement tests (waived in 2019-2020 school year due to COVID-19)
- Annually administer a nationally standardized test to scholarship students and provide the test results to the state (waived in 2019-2020 school year due to COVID-19)
- Provide graduation rates of scholarship students to the state (waived in 2019-2020 school year due to COVID-19)
- Contract with a certified public accountant to perform a financial review for schools receiving more than \$300,000 in scholarship grants

This program ranks

 3^{rd}

out of 13

Voucher Programs

63%

66 out of 104 pts.

PROGRAM TYPE Voucher

- Means-tested

SCHOLARSHIP CAP

Whichever is less:

- \$4,200
- Tuition and fees
- 90% of tuition and fees for students with a family income exceeding income level for free or reduced-price lunch qualification (\$48,470 for family of four in 2020-21)

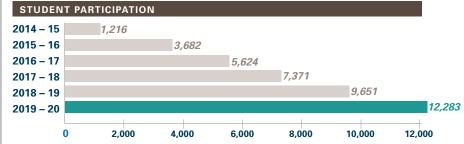
ENROLLMENT CAP

Kindergarten and 1st grade awards may not exceed 40% of total scholarship funds

PROGRAM FUNDING

- \$54.8 million (2019–20)
- \$64.8 million (2020–21)

YEAR ENACTED



| DATA UPDATE | |
|----------------------------|--------------|
| Schools Participating | 499 |
| Average Scholarship Amount | \$3,883 |
| 2019 Expenditures | \$47,694,381 |



15th

Special Education Programs

47%

36 out of 76 pts.

PROGRAM TYPE

Education Savings Account – Special needs

SCHOLARSHIP CAP

- \$9,000
- \$4,500 if attending private school part time and public school part time

PROGRAM FUNDING (Complete through 2020 or beyond)

\$3 million (2018-19)


YEAR ENACTED

2017

STUDENT ELIGIBILITY

- Student must:
 - Be eligible to attend public school in North Carolina
 - Be at least 5 years old on or before August 31
- Not have graduated from high school
- Not be enrolled in a postsecondary institution as a full-time student taking 12 or more credit hours
- Be a child with a disability who requires special education, as documented by an Individualized Education Program (IEP)
- Student must meet the following to receive an ESA and a North Carolina Disabilities Scholarship Grant, to be used together:
 - Meet the criteria of each program AND the student must have one of the following disabilities
 designated in the student's IEP as the primary or secondary disability at the time of the submission
 of the program application: autism spectrum disorder, deaf/blindness, developmental delay,
 deafness or hearing impairment, intellectual disability, multiple disabilities, or visual impairment
 - Must meet the criteria of each program to receive and use both an ESA and an Opportunity Scholarship

- Register with the North Carolina Division of Non-Public Education (DNPE), thus meeting the following criteria:
 - Report name and addresses of chief administrators and owners to DNPE 30-60 days before school begins initial operation
 - Meet fire, safety, and sanitation standards established by state and local authorities
 - Ensure that the school buildings meet applicable asbestos regulations
 - Operate for a school term of at least nine calendar months on a regular schedule (waived in 2019-2020 school year due to COVID-19)
 - Keep accurate student attendance records on file at its office (waived in 2019-2020 school year due to COVID-19)
 - Maintain current and accurate disease immunization records on file for each pupil enrolled
 - Issue Driving Eligibility Certificates to its age 15-17 students
 - Notify DNPE upon termination of the school
 - Satisfy childcare requirements if a nursery or pre-K program is also operated
- Satisfy foster care requirements if the school exists primarily to meet the special needs of children living in family foster homes or residential care facilities
- Meet state nondiscrimination policies
- Provide the state with documentation for tuition and fees charged
- Conduct criminal background checks on staff members with the highest decision-making authority
- Provide parents with an annual written explanation of the student's progress, including scores on standardized achievement tests (waived in 2019-2020 school year due to COVID-19)
- Annually administer a nationally standardized test to scholarship students and provide the test results to the state (waived in 2019-2020 school year due to COVID-19)
- Provide graduation rates of scholarship students to the state
- Contract with a certified public accountant to perform a financial review for schools receiving more than \$300,000 in scholarship grants



| DATA UPDATE | |
|---------------------------------|-------------|
| Number of Schools Participating | 202 |
| 2019 Expenditures | \$2,700,000 |

- Student must be identified in the category of autism through assigned school district
- Student must have a current Individualized Education Program (IEP)
- Private school students are also eligible
- · Be in compliance with state compulsory attendance law

SCHOOL REQUIREMENTS

- Be registered to participate and approved by the state
- · Comply with state nondiscrimination codes
- Demonstrate its capacity to provide services under the program
- · Have properly credentialed staff
- · Conduct background checks on teachers and staff working with children
- Be in operation at least one full year
- · Have adequate liability, property, and casualty insurance
- Provide to the parents: regular student progress reports, written policies, and description of special education services
- Make fee schedule available to Ohio Department of Education
- · Have a letter of credit or bond
- Meet local health and safety codes
- · Allow for on-site monitoring

This program ranks

out of 17

Special Education **Programs**

54 out of 76 pts.

PROGRAM TYPE Voucher

- Special needs

SCHOLARSHIP CAP

- Whichever is less:
 - IEP-related services
 - \$27,000

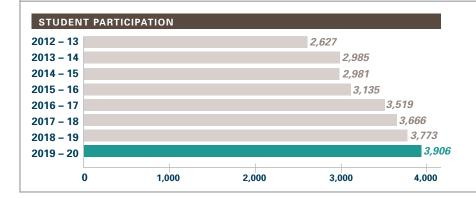
ENROLLMENT CAP

None

PROGRAM FUNDING

No specific program appropriation

YEAR ENACTED



| DATA UPDATE | |
|---------------------------------|--------------|
| Schools/Providers Participating | 300 |
| Average Scholarship Amount | \$26,999 |
| 2018-2019 Expenditures | \$93,807,415 |



10th

Voucher Programs

55 out of 104 pts.

PROGRAM TYPE

Voucher

- Means-preferenced

SCHOLARSHIP CAP

- Whichever is less: Tuition, or
- \$4,650 (grades K-8)
- \$6,000 (grades 9-12)

ENROLLMENT CAP

Based on the availability of funding

YEAR ENACTED

1995

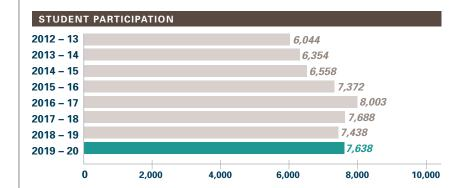
PROGRAM FUNDING

\$46,901,887 for 2019-2020 school year

STUDENT ELIGIBILITY

- Student must live in the Cleveland Municipal School District
- For students in grades K-8, priority given to students living below 200% of the federal poverty guideline (\$54,400 for family of four in 2020-21)
- Scholarships are renewable through high school
- Current private school students are also eligible

- Be registered to participate and approved by the state
- Meet state standards for chartered nonpublic schools
- Comply with state laws regarding nondiscrimination and health and safety codes
- Administer state assessment or alternate assessment approved by the Department of Education; report assessment results to the Department of Education
- Principal and teaching staff must be credentialed by the Ohio Office of Educator Licensure
- Conduct background checks on teachers and staff working with children



| DATA UPDATE | |
|----------------------------|--------------|
| Schools Participating | 42 |
| Average Scholarship Amount | \$5,110 |
| 2018-2019 Expenditures | \$37,375,481 |

The following students are eligible to apply for EdChoice scholarships for the 2020-21 school year:

- Eligible students who received scholarships in 2019-20;
- Students who meet both of the following: (1) did not receive scholarships for the 2019-20 school year; and (2) are newly enrolled (or would be newly enrolled) in eligible buildings on both the 2019-20 and 2020-21 lists:
- Students who were eligible in the 2019-20 school year and remain eligible in the 2020-21 school year;
- Students who meet all three of the following: (1) had siblings who received Traditional EdChoice Scholarships in the 2019-20 school year; (2) were (or would be) enrolled in kindergarten through 12th grade in eligible buildings on the 2019-20 list; and (3) were enrolled in public or nonpublic schools or homeschooled in the 2019-20 school year or will be enrolled in kindergarten or start homeschooling for the equivalent of kindergarten in the 2020-21 school year
- Low-Income Eligibility: Students who do not meet the preceding eligibility criteria and will be entering grades K-12 in fall 2020 still may be eligible for EdChoice scholarships if their family income is at or below 200% of the federal poverty guidelines (\$52,400 for family of four in 2020-21)
- Families who live in the Cleveland Municipal School District are not eligible to apply for EdChoice scholarships

This program ranks

12th

out of 13

Voucher Programs

45%

47 out of 104 pts.

PROGRAM TYPE

Voucher

- Failing schools
- Means-preferenced

SCHOLARSHIP CAP

- Whichever is less:
 - Tuition
 - \$4,650 (grades K-8)
 - \$6,000 (grades 9-12)

Providers must waive the difference between the scholarship amount and tuition for students with family income under 200% of federal poverty guidelines

ENROLLMENT CAP

60,000

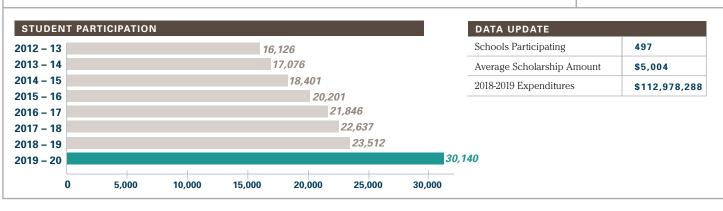
PROGRAM FUNDING

No specific program appropriation

YEAR ENACTED

2005

- Be registered to participate and chartered by the state
- Meet state standards for chartered nonpublic schools
- Comply with state laws regarding nondiscrimination and health and safety codes
- Conduct background checks on teachers and staff working with children
- Administer state assessment or alternate assessment approved by the Department of Education;
 report assessment results to the Department of Education
- Principal and teaching staff must be credentialed by the Ohio Office of Educator Licensure



9th

out of 13

Voucher Programs

54%

56 out of 104 pts.

PROGRAM TYPE Voucher

- Means-tested

SCHOLARSHIP CAP

- Whichever is less:
- Tuition
- \$4.650
- If the renewal student's family income is above 200% and at or below 300% of the federal poverty guidelines (\$52,400-\$78,600 for family of four in 2020-21), the student will receive a scholarship in the amount of 75% of the full scholarship amount
- If the renewal student's family income is above 300% and at or below 400% of the federal poverty guidelines (\$78,600-\$104,800 for family of four in 2019), the student will receive a scholarship in the amount of 50% of the full scholarship amount

ENROLLMENT CAP

Based on the availability of funding

STUDENT ELIGIBILITY

- Family income below 200% of the federal poverty guidelines (\$52,400 for family of four in 2020-21) for initial eligibility; scholarships are renewable through graduation
- If upon renewal, a student's family income has increased and is between 200% and 400% of federal poverty guidelines (\$52,400 to \$104,800 for family of four in 2020-21), the student remains eligible and may receive a partial scholarship
- Student must not be eligible for the Educational Choice Scholarship Program or the Cleveland Scholarship and Tutoring Program
- For the 2019-20 school year, only students entering grades K-6 were eligible

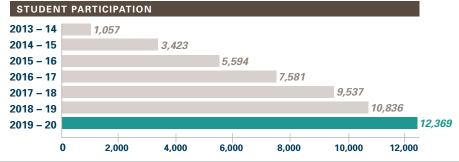
SCHOOL REQUIREMENTS

- · Be registered to participate and chartered by the state
- Meet state standards for chartered nonpublic schools
- Comply with state laws regarding nondiscrimination and health and safety codes
- · Conduct background checks on teachers and staff working with children
- Administer state assessment or alternate assessment approved by the Department of Education; report assessment results to the Department of Education
- Principal and teaching staff must be credentialed by the Ohio Office of Educator Licensure

PROGRAM FUNDING

- \$47.7 million (2019)
- \$57.2 million (2020)

YEAR ENACTED



| DATA UPDATE | |
|----------------------------|--------------|
| Schools Participating | 499 |
| Average Scholarship Amount | \$4,205 |
| 2018-2019 Expenditures | \$44,747,146 |



- Student must:
 - Be identified as a child with a disability by the school district
 - Have a current Individualized Education Program (IEP)
 - Be in compliance with the state compulsory attendance law
 - Participate in state assessments for renewal
- Private school students are also eligible

SCHOOL REQUIREMENTS

- Be registered to participate and approved by the state
- · Comply with state nondiscrimination laws
- Meet health and safety standards
- Submit in writing to the parents of the qualified student a profile of the provider's special education program, including methods of instruction that will be utilized to provide services to the child and the qualifications of teachers, instructors and other persons who will provide services to the child
- Administer and report the results of the state's tests, including the Ohio Graduation Test, unless the student is excused from taking that assessment under federal law or the student's IEP unless the IEP states otherwise
- · Have properly credentialed staff
- Be an educational program approved by the state
- Provide record of the implementation of the IEP of each qualified student enrolled in the school, including evaluation of the child's progress to the school district
- Submit to the state information on the type and cost of special education services given to scholarship recipients
- · Conduct background checks on school staff

This program ranks

12th

out of 17

Special Education Programs

53%

40 out of 76 pts.

PROGRAM TYPE Voucher

- Special needs

SCHOLARSHIP CAP

- Whichever is less:
- IEP-related services
- Student's per-pupil special education funding amount based on disability, with a cap of \$27,000

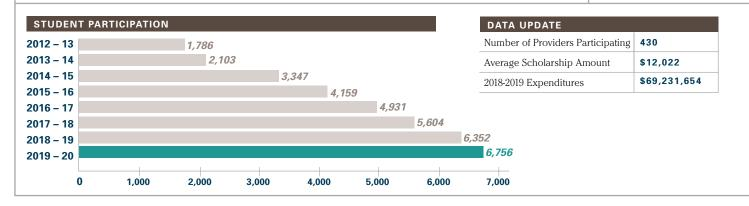
ENROLLMENT CAP

No more than 5% of Ohio students identified as children with disabilities during the previous fiscal year (approximately 12,000 students)

PROGRAM FUNDING

No specific program appropriation

YEAR ENACTED



19th

Tax Credit Scholarship Programs

48%

68 out of 142 pts.

PROGRAM TYPE

Tax Credit Scholarship—corporate and individual

- Means-tested

TAX CREDIT VALUE

SCHOLARSHIP CAP

This is 80% of the

• For 2019-20, an eligible

student can receive up to

\$6,900 annually to cover

and transportation costs.

statewide annual average

expenditure per pupil.

• For students with special

needs who have an IEP,

up to \$25,000 to cover the

the cost of tuition, fees





75% for a two-year donation

STUDENT ELIGIBILITY

- Family income cannot exceed 300% of the amount required to qualify for the free or reduced-price lunch program (\$145,410 for family of four in 2020-21); or
- Student must have attended or was eligible to attend a public school identified as in need of improvement during the preceding school year; or
- For the special needs portion of the scholarship, eligible students must have attended a public school and have an Individualized Education Program (IEP)

SCHOLARSHIP GRANTING ORGANIZATION (SGO) REQUIREMENTS

- Use at least 90% of contributions for scholarships
- Register as a scholarship granting organization with the state
- Spend a portion of expenditures on scholarships for students who qualify for the free or reduced-price lunch program (\$48,470 for family of four in 2020-21) in an amount equal to or greater than the percentage of eligible low-income students in the state
- Ensure scholarships are portable during the school year and can be used at any qualified school that accepts the eligible student
- · Conduct background checks on employees and board members
- Maintain full and accurate records on contributions and expenditures and other documentation required by the state

SCHOOL REQUIREMENTS

- Be accredited by the state or a state-approved accrediting association
- Comply with health and safety laws and codes
- · Have a stated policy against discrimination
- Ensure academic accountability through regular progress reports to parents

DONOR TAX CREDIT CAP

- \$1,000 per individual
- \$2,000 per married couple
- \$100,000 for a qualified business entity, including corporations, partnerships, sub-S corporations and limited liability companies.
- Tax credits from pass-through entities are not subject to the \$1,000/\$2,000 limitations for single and married taxpayers.

STATEWIDE CAP

cost of tuition, fees,

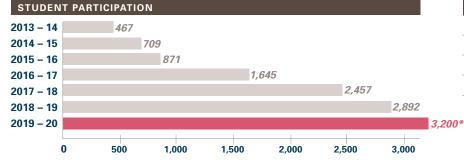
\$3.5 million

services and

transportation.

YEAR ENACTED

2011



| DATA UPDATE | |
|----------------------------|-------------|
| Schools Participating | 105 |
| SGOs Operating | 6 |
| Average Scholarship Amount | \$1,883 |
| 2019 Donations | \$6,654,140 |

*AFC Growth Fund Estimate

- Have an Individualized Education Program (IEP) in effect at the time they apply for the program or have had an Individualized Service Plan (ISP) developed at any time prior to applying for the program
- Attended public school the previous school year or have received services through the SoonerStart program
 - Children of transferring U.S. military personnel, students in foster care, and students adopted from state custody are exempt from prior year public school attendance requirement

SCHOOL REQUIREMENTS

- Be accredited by the State Board of Education or an approved accrediting association
- Comply with state nondiscrimination and health and safety requirements
- Be in operation for one school year prior to participation in the program OR provide a statement by a certified public accountant confirming that the private school is insured and that the owners have sufficient capital or credit to operate, or provide record of a surety bond or credit for the amount equal to the scholarship funds for any quarter
- Require teachers to have a bachelor's degree or at least three years of teaching experience in public
 or private schools or have special skills, knowledge, or expertise that qualifies them to provide
 instruction in the subjects taught

This program ranks

2nd

out of 17

Special Education Programs

71%

54 out of 76 pts.

PROGRAM TYPE

Voucher

Special needs and foster care

SCHOLARSHIP CAP

- Whichever is less:
- 100% of the state public school funding for each child (takes into account grade and disability)
- Tuition and fees of the private school
- The Oklahoma State Department of Education may keep up to 2.5% of the scholarship amount for administrative services

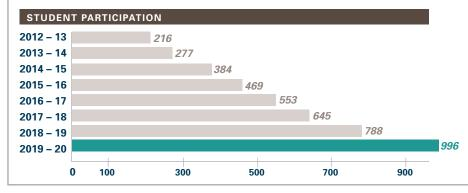
ENROLLMENT CAP

None

PROGRAM FUNDING

No specific program appropriation

YEAR ENACTED



| DATA UPDATE | |
|----------------------------|-------------|
| Schools Participating | 66 |
| Average Scholarship Amount | \$6,818 |
| 2019 Expenditures | \$5,787,646 |



12th

out of 20

Tax Credit Scholarship Programs

56%

80 out of 142 pts.

PROGRAM TYPE

Tax Credit Scholarship—corporate

- Means-tested

TAX CREDIT VALUE



75% of one-year donation



90% of two-year donation

SCHOLARSHIP CAP

Tuition and fees

DONOR TAX CREDIT CAP

• \$750,000

STATEWIDE CAP

\$135 million (2019-20)

YEAR ENACTED

2001

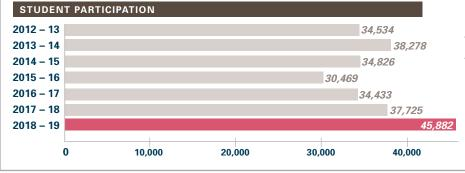
STUDENT ELIGIBILITY

- Family income cannot exceed \$90,000, with an additional \$15,842 allowed for each additional dependent
 - Income adjusted annually to reflect growth of the Consumer Price Index/inflation
- Private school students are also eligible
- For special needs students, family income cannot exceed \$90,000, with an additional \$15,842 per
 dependent multiplied by 1.5 for students not enrolled in special education schools or 2.993 for
 students enrolled in special education schools

SCHOLARSHIP ORGANIZATION (SO) REQUIREMENTS

- Be a nonprofit entity
 - Use at least 80% of contributions for scholarships
- · Make scholarships available for more than one school
- Submit annual report detailing donations received and scholarships awarded and proof of a financial review by a certified public accountant
- Verify applicants' income information

- · Comply with the federal Civil Rights Act of 1964
- Meet state health and safety codes
- · Conduct background checks on teachers and other employees working with children



| DATA UPDATE | |
|---------------------|---------------|
| SOs Operating | 238 |
| 2018-2019 Donations | \$111,995,290 |

- Children residing within the attendance boundary of a low-achieving school (bottom 15% of schools based on state assessments)
- Private school students are also eligible
- Preference given to:
 - Students who received a scholarship during the previous year
 - Students from households with a family income that does not exceed 185% of the federal poverty guidelines (\$48,470 for family of four in 2020-21)
- Family income cannot exceed \$90,000, with an additional \$15,842 allowed for each additional dependent (income threshold adjusted annually to reflect growth of the Consumer Price Index/inflation)
- For special needs students, family income cannot exceed 150% of the baseline income level for program eligibility; for severe special needs students, family income cannot exceed 299% of the baseline income level for program eligibility

SCHOLARSHIP ORGANIZATION (SO) REQUIREMENTS

- Use at least 80% of contributions for scholarships
- Submit to the state an annual report detailing donations received and scholarships awarded, including the exact number of scholarships and the total and average amounts of scholarships awarded to students from households with a family income that does not exceed 185% of the federal poverty guidelines
- Submit a copy of a financial audit conducted by a certified accounting firm

SCHOOL REQUIREMENTS

- · Comply with the federal Civil Rights Act of 1964
- · Meet state health and safety codes
- Conduct background checks on teachers and other employees working with children

This program ranks

16th

out of 20

Tax Credit Scholarship Programs

51%

72 out of 142 pts.

PROGRAM TYPE

Tax Credit Scholarship—corporate

 Failing schools, means-tested and means-preferenced

TAX CREDIT VALUE



75% of one-year donation



90% of two-year donation

SCHOLARSHIP CAP

- Whichever is less:
- \$8,500 (for non-special education students)
- \$15,000 (for special education students)
- Tuition and fees

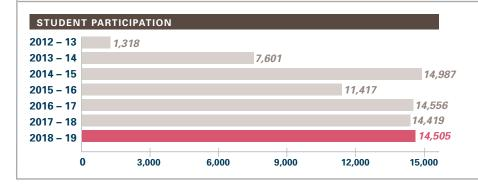
DONOR TAX CREDIT CAP

• \$750,000

STATEWIDE CAP

\$55 million

YEAR ENACTED



| DATA UPDATE | |
|---------------------|--------------|
| SOs Operating | 168 |
| 2018-2019 Donations | \$54,930,690 |



8th

out of 13

Voucher Programs

55%

53 out of 96 pts.

PROGRAM TYPE Voucher

- Special needs and foster care
- Active-duty military families
- Failing schools

SCHOLARSHIP CAP

 Scholarships may not be greater than 80% of the total funding that the student would have received to attend a public school

ENROLLMENT CAP

 Department of Education can establish an enrollment cap ranging from 1% to 3% of the active enrollment of the Department depending on the availability of funds

PROGRAM FUNDING

\$926,218 for 2019-2020 school year

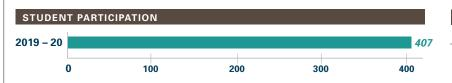
YEAR ENACTED

2018

STUDENT ELIGIBILITY

- Students in grades 2-12 who have attended public school for at least two years prior
- Priority given to applicants who meet the following criteria:
 - Low income according to federal regulations
 - Students with severe disabilities
- Adopted children
- Students in shelters or in substitute homes
- Victims of bullying or sexual harassment
- Gifted students
- Any other criteria that considers the student's average academic performance, giving priority to the students who are struggling academically

- The State Department of Education created the Office of the Program of Free Selection of Schools, which will:
 - Create the pertinent qualifications and the requirements that must be met by private schools and universities that participate in the program
 - Promulgate the necessary regulations to establish an objective and equitable procedure for making the corresponding awards
 - Implement and administer the program
 - Determine the amount of vouchers to be issued
 - Evaluate the program at least once a year and submit recommendations regarding its development







• Family income cannot exceed 250% of the federal poverty guidelines (\$65,500 for family of four in 2020-21)

SCHOLARSHIP GRANTING ORGANIZATION (SGO) REQUIREMENTS

- Use at least 90% of contributions for scholarships
- Provide annual report to the state detailing the number and value of scholarships awarded, residential ZIP codes of scholarship recipients and criteria used to award scholarships
- Award scholarships to eligible students without limiting availability to only students of one school

SCHOOL REQUIREMENTS

- · Comply with federal and state nondiscrimination laws
- Meet state health and safety codes
- · Require teachers to have bachelor's degrees
- · Conduct teacher background checks

This program ranks

17th

out of 20

Tax Credit Scholarship Programs

50%

67 out of 134 pts.

PROGRAM TYPE

Tax Credit Scholarship—corporate

- Means-tested

TAX CREDIT VALUE



75% of one-year donation



90% of two-year donation that is 80% or more of the amount of the first-year donation

SCHOLARSHIP CAP

None

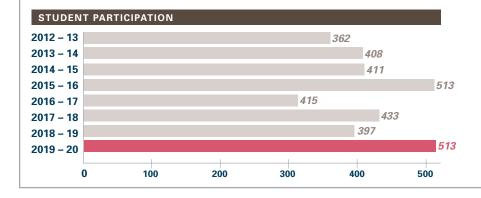
DONOR TAX CREDIT CAP

• \$100,000

STATEWIDE CAP

\$1.5 million

YEAR ENACTED



| DATA UPDATE | |
|-----------------------|-------------|
| Schools Participating | 48 |
| SGOs Operating | 6 |
| 2019 Donations | \$1,376,721 |



out of 17

Special Education **Programs**

42 out of 76 pts.

PROGRAM TYPE

Tax Credit Scholarship corporate and individual

- Special needs

TAX CREDIT VALUE



SCHOLARSHIP CAP

- Whichever is less:
 - Tuition and fees
- -\$11,000

DONOR TAX CREDIT CAP

• 60% of tax liability

STATEWIDE CAP

\$12 million

YEAR ENACTED

2013

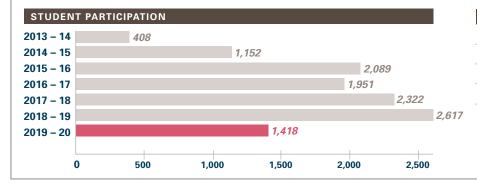
STUDENT ELIGIBILITY

 Student must be designated by the South Carolina Department of Education as meeting the federal definition of a "child with a disability" (34 C.F.R. §300.8)

SCHOLARSHIP GRANTING ORGANIZATION (SGO) REQUIREMENTS

- A single, state-sanctioned scholarship-funding organization that is governed by five directors, two appointed by the chairman of the House Ways and Means Committee, one who is based upon the recommendation of the South Carolina Association of Christian Schools, one who is appointed based upon the recommendation of the South Carolina Independent Schools Association, and one appointed by the governor based upon the recommendation of the Palmetto Association of Independent Schools
- Use at least 98% of contributions for scholarships
- · Allocate all scholarships to exceptional needs students
- Conduct a financial audit performed by a certified public accountant
- Must submit annually:
 - The number and total amount of grants issued to eligible schools in the fiscal year
 - A copy of a compilation, review, or audit of the organization's financial statements, conducted by a certified public accounting firm
 - The criteria and eligibility requirements for scholarship awards

- Not discriminate based on race, color, religion or national origin
- · Comply with health and safety codes
- Have a curriculum that includes courses set forth in the state's diploma requirements
- · Administer national achievement or state standardized tests
- Be a member in good standing of the Southern Association of Colleges and Schools, the South Carolina Association of Christian Schools, the South Carolina Independent Schools Association, or the Palmetto Association of Independent Schools
- Have a compliance audit conducted by an outside entity or auditing firm
- Submit previous year's scholarship details
- Apply to the Education Oversight Committee to be considered an eligible institution; application must include:
 - Participating student test scores, by category, on national achievement or state standardized tests, or both, for all grades tested
 - A copy of a compilation, review, or compliance audit of the school's financial statements, conducted by a certified public accounting firm



| DATA UPDATE | |
|----------------------------|-------------|
| Schools Participating | 134 |
| SFOs Operating | 1 |
| Average Scholarship Amount | \$3,594 |
| 2019 Donations | \$5,096,807 |

SOUTH CAROLINA | Refundable Tuition Credit for Exceptional Needs Children

STUDENT ELIGIBILITY

- Student must:
 - Be designated by the South Carolina Department of Education as meeting the federal definitions of a "child with a disability" (34 C.F.R. §300.8); or
 - Be diagnosed within the last three years by a licensed speech-language pathologist, psychiatrist, or medical, mental health, psychoeducational or other comparable licensed health care provider as having a neurodevelopmental disorder; a substantial sensory or physical impairment, such as being deaf or blind or having an orthopedic disability; or some other disability or acute or chronic condition that significantly impedes the student's ability to learn and succeed in school without specialized instructional and associated supports and services tailored to the child's unique needs
- Private school students are also eligible

PARENT REQUIREMENTS

• Must enroll child in a school considered an eligible institution

SCHOOL REQUIREMENTS

- Not discriminate based on race, color, religion, or national origin
- · Comply with health and safety codes
- Have a curriculum that includes courses set forth in the state's diploma requirements
- Administer national achievement or state standardized tests, and include student test scores in application for consideration as an eligible institution
- Be a member in good standing of the Southern Association of Christian Schools, the South Carolina Association of Christian Schools, the South Carolina Independent Schools Association, or the Palmetto Association of Independent Schools
- Apply to the Education Oversight Committee to be considered an eligible institution; application must include:
 - Participating student test scores, by category, on national achievement or state standardized tests, or both, for all grades tested
 - A copy of a compilation, review, or compliance audit of the school's financial statements, conducted by a certified public accounting firm

This Guidebook

does not score

or rank

individual tuition

tax credit

programs.

PROGRAM TYPE Individual Tuition Tax Credit

- Special needs

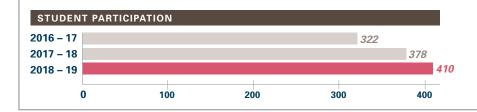
TAX CREDIT VALUE

- If a student receives both an Educational Credit for Exceptional Needs Children and a Refundable Tuition Credit, the total scholarship amount may not exceed \$11,000 or the cost of tuition, whichever is lower
- If a student receives only a Refundable Tuition Credit, then the credit is up to \$11,000 or the amount spent on tuition, whichever is lower

STATEWIDE CAP

\$2 million

YEAR ENACTED



| DATA UPDATE | |
|---|-------------|
| Schools Participating | 123 |
| Total Amount of Tax Credits Refunded FY 2019 | \$2,000,000 |

11th

Tax Credit Scholarship Programs

59%

79 out of 134 pts.

PROGRAM TYPE

Tax Credit Scholarship corporate (insurance companies only)

- Means-tested

TAX CREDIT VALUE



100% of donation

SCHOLARSHIP CAP

• Tuition and fees

DONOR TAX CREDIT CAP

• 100% of tax liability

STATEWIDE CAP

\$2 million

YEAR ENACTED

2016

STUDENT ELIGIBILITY

- Family income cannot exceed 150% of the amount required to qualify for the free or reduced-price lunch (FRL) program (\$72,705 for family of four in 2020-21)
- A renewing student remains eligible for three years, or if the student is entering high school, until high school graduation, regardless of household income; after initial period of income eligibility, a student remains eligible if family income does not exceed 200% of the amount required to qualify for FRL (\$96,940 for family of four in 2020-21)
- Student must be attending school in South Dakota for the first time or be entering kindergarten, 1st grade or 9th grade

SCHOLARSHIP GRANTING ORGANIZATION (SGO) REQUIREMENTS

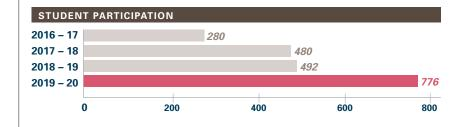
- Annually collect written documentation from qualifying schools verifying that the schools are accredited by the South Dakota Department of Education
- Ensure that at least 90% of tax credit revenue is spent on scholarships
- Carry forward no more than 25% of its revenue from contributions to the following fiscal year
- Ensure that the average value of all scholarships awarded is worth up to 82.5% of the state's share of the per-pupil allocation
- Conduct background checks on all employees and board members
- Ensure that scholarships are portable during the school year
- Submit to the state:
- The name and address of each contributing company
- The total number and total dollar amount of contributions received from each company
- The total number and total dollar amount of scholarships awarded to eligible students, including
 the total number and dollar amount of scholarships awarded to low-income students and the
 percentage of first-time recipients of scholarships who were enrolled in public school in the
 prior school year
- Financial audit performed by certified public accountant

SCHOOL REQUIREMENTS

• Be accredited by the Department of Education

PARENT REQUIREMENTS

• Ensure that the participating student takes the norm-referenced tests or statewide assessments administered by the qualifying school



| DATA UPDATE | |
|----------------------------|-------------|
| Schools Participating | 45 |
| Average Scholarship Amount | \$1,800 |
| 2019 Donations | \$2,000,000 |



- Student must:
 - Have previously enrolled in and attended a Tennessee public school for the one full school year immediately preceding the school year for which the student receives an education savings account; or
 - Be eligible for the first time to enroll in a Tennessee K-12 public school; or
 - Have received an education savings account in the previous school year;
 - Be a student in grades K-12;
 - Be a member of a household with an annual income for the previous year that does not exceed 200% of the amount required to qualify for the federal free lunch program (\$68,120 for family of four in 2020-21)
 - Be zoned to attend a school in a local education agency (LEA), including the Achievement School District (ASD), that has 10 or more schools which are:
 - Identified as priority schools in 2015, as defined by the state's accountability system;
 - Among the bottom 10% of schools, as identified by the education department in 2017; and
 - Identified as priority schools as defined by the state's accountability system in 2018; or
 - Is zoned to attend a school that is in the ASD on the effective date of this act

If the program's student enrollment cap is met in a given year, scholarships will be distributed with priority to children from the lowest-income families and those zoned for the lowest-performing schools.

This Guidebook

does not score or

rank programs

that did not have

students enrolled for

the 2019-2020

school year.

PARENT REQUIREMENTS

- To participate in the program, a parent of an eligible student must agree in writing to:
 - Ensure the provision of an education for the participating student that satisfies the compulsory school attendance requirement through enrollment in a private school that meets the requirements established by the education department and the state board;
 - Not enroll the participating student in a public school while participating in the program;
 - Release the local education agency (LEA) in which the participating student resides from all obligations
 to educate the participating student while participating in the program;
 - Only use the funds deposited in a participating student's ESA for one or more of the following expenses
 of the student:
 - Tuition or fees at a participating school;
 - Textbooks required by a participating school;
 - Tutoring services provided by a tutor or tutoring facility that meets the requirements established by the department and the state board;
 - Fees for transportation to and from a participating school or educational provider paid to a fee-for-service transportation provider;
 - Fees for early postsecondary opportunity courses and examinations required for college admission;
 - Computer hardware, technological devices, or other technology fees approved by the department, if the computer hardware, technological device, or technology fee is used for the student's educational needs and is purchased through a participating school, private school, or provider;
 - School uniforms, if required by a participating school;
 - Tuition and fees for summer education programs and specialized after-school education programs, as approved by the department, which do not include afterschool childcare;
 - Educational therapy services provided by therapists that meet the requirements established by the
 department and the state board; or
 - Fees for the management of the ESA by a private or nonprofit financial management organization, as approved by the department
 - Verify that the student's household income meets the requirements by providing a federal income tax transcript from the previous year or by providing proof that the parent or guardian of an eligible student is eligible to enroll in the state's temporary assistance for needy families (TANF) program.

SCHOOL REQUIREMENTS

- Participating schools must:
 - Be private schools that meet the requirements established by the department of education and the state board of education for a Category I, II, or III private school
- Meet health and safety standards, fulfill criminal background checks, and not discriminate on the basis of race, color, or national origin

PROGRAM TYPE

Education Savings Account
– Means-preferenced

SCHOLARSHIP CAP

 Scholarship amount cannot exceed the statewide per-pupil average

ENROLLMENT CAP

• 5,000 students can enroll in the program's first year. The cap will increase by 2,500 students per year until enrollment reaches the 15,000 student maximum.

PROGRAM FUNDING

No specific program appropriation

YEAR ENACTED

2019

STUDENT PARTICIPATION

Student enrollment was planned to begin in the fall of 2020 with over 2,000 students enrolled but the opening of this program was delayed due to a legal challenge. Enrollment will likely begin in the 2021-2022 school year.



10th

out of 17

Special Education Programs

57%

39 out of 68 pts.

PROGRAM TYPE

Education Savings Account – Special needs

SCHOLARSHIP CAP

• Scholarship amount cannot exceed the per-pupil state and local funds generated and required through the Basic Education Program (BEP) for the school district in which the student resides and is zoned to attend

ENROLLMENT CAP

• None

PROGRAM FUNDING

\$400,000 (FY 2020)

YEAR ENACTED

2015

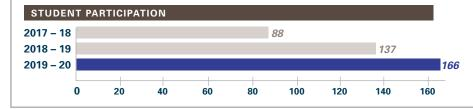
STUDENT ELIGIBILITY

- Student must:
- Be a Tennessee resident; and
- Be in grades K-12 at the time of enrollment in the IEA Program; and
- Have an active Individualized Education Program (IEP) through a Tennessee public school district in effect at the time of request for participation in the program; and
- Have one of the following disabilities in the active IEP at the time of request for participation in the program: autism, deaf-blindness, developmental delay, hearing impairments, intellectual disability, multiple disabilities, orthopedic impairments, traumatic brain injury or visual impairments
- Student must meet at least one of the following requirements:
 - Was previously enrolled in and attended a Tennessee public school for the one full school year immediately preceding the school year in which the student receives an Individualized Education Account (IEA); or
 - Is entering kindergarten for the first time; or
 - Has not previously attended a school in Tennessee during the one full school year immediately preceding
 the school year in which the student receives an IEA, and moved to Tennessee less than one year prior to
 the date of enrollment in the IEA Program; or
 - Received an IEA in the previous year

PARENT REQUIREMENTS

- Parent must sign an agreement promising to:
- Waive the student's rights to services under the federal Individuals with Disabilities Education Act (IDEA)
- Provide an education for the student in at least the subjects of English language arts, math, social studies and science
- Enroll the student in a nonpublic school (which includes private and home schools) that meets the compulsory school attendance requirements in state law
- Not enroll the student in a public school and release the public school system from all obligations to educate the student
- Use program funds only for authorized purposes
- Submit quarterly expense reports and receipts for all IEA funds expended to the Tennessee Department
 of Education by the date set by the department
- Spend 50% of the total amount of the annual IEA award by the date the fourth quarter expense report is due
- Ensure that the student, if in grades 3-8, takes all appropriate standardized tests, either a nationally norm-referenced test identified by the Tennessee Department of Education or the Tennessee Comprehensive Assessment Program (TCAP) tests in English language arts and mathematics

- Certify that the school will not discriminate against students or applicants on the basis of race, color or national origin
- Demonstrate financial viability to repay any funds that may be owed to the state
- Conduct criminal background checks on employees and exclude from employment any person not permitted by state law to work in a nonpublic school and any person who might reasonably pose a threat to student safety
- Comply with all health and safety laws or codes that apply to nonpublic schools
- Provide to the Tennessee Department of Education (TDOE) all documentation required for a student's participation, including fee schedules and a school calendar
- Annually provide to the parent a written explanation of the student's progress
- If the student is in grades 3-8, and if requested by the parent, the school shall annually administer either a nationally norm-referenced test(s) or the Tennessee Comprehensive Assessment Program (TCAP) test(s)
- Provide parents with a receipt for all qualifying expenses
- Annually submit to the TDOE the graduation and completion rates of participating students
- Submit to the TDOE a financial audit of the school conducted by a certified public accountant, if requested by the TDOE
- If a student withdraws from the school and transfers to another participating school or returns to the school
 district, refund the tuition and fees on a prorated basis based on the number of days the student was enrolled
 in the school, and send all educational records of the participating student to the school district or other
 school identified by the parent
- If requested by the TDOE, allow the TDOE to conduct a school site visit
- Comply with the minimum kindergarten age requirement, minimum Kindergarten Program Law and the State Board of Education rules for nonpublic school approval
- Must not hold IEA cards and run them on-site without the parent present or copy credit card information for use at a later date, accept private placement funds for students enrolled in the IEA Program, or send IEA accounts to collections in order to settle unpaid debts



| DATA UPDATE | |
|----------------------------|-------------|
| Schools Participating | 18 |
| Average Scholarship Amount | \$7,000 |
| 2019 Expenditures | \$1,155,874 |

- Student must:
 - Be identified as disabled and have an Individualized Education Program (IEP)
 - Currently be attending an eligible private school and be determined to be in need of specialized services; if a student does not have a current IEP, he or she must undergo a special education eligibility assessment

SCHOOL REQUIREMENTS

- Be approved by the state
- Comply with the federal nondiscrimination requirements of 42 U.S.C. §2000d
- Comply with state health and safety codes
- Submit to the state an audit and financial report completed by a certified public accountant
- Possess adequate working capital to maintain operations for the first year
- Disclose to parents the special education services to be provided and the cost of those services
- Administer an annual assessment of the student's academic progress and report results to the student's parents
- Require teachers to have a bachelor's degree, three years of teaching experience, or special skills
- Provide parents with teachers' credentials

This program ranks

2nd

out of 17

Special Education Programs

71%

54 out of 76 pts.

PROGRAM TYPE

Voucher

- Special needs

SCHOLARSHIP CAP

- \$5,092.50 per year (for students who receive less than three hours of services per day)
- \$8,487.50 per year (for students who receive three or more hours of services per day)

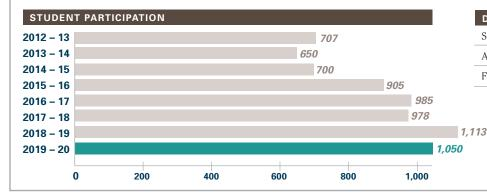
ENROLLMENT CAP

None

PROGRAM FUNDING

\$6,267,900

YEAR ENACTED



| DATA UPDATE | |
|----------------------------|-------------|
| Schools Participating | 58 |
| Average Scholarship Amount | \$6,615 |
| FY 2019 Expenditures | \$6,744,121 |





- For general education students, family income cannot exceed 300% of the federal poverty guidelines (\$78,600 for family of four in 2020-21) and student must have attended public school the previous year or be entering kindergarten or 1st grade or be a new resident of the Commonwealth of Virginia
- Special education students must either:
 - Be educated in a public school with an IEP and have family income of less than 400% of the federal poverty guidelines (\$103,000 for family of four in 2019) OR
 - Have severe disabilities and be educated in specially licensed private schools designed exclusively to serve students with disabilities and have family income of less than 400% of the federal poverty guidelines (\$103,000 for family of four in 2019)

SCHOLARSHIP FOUNDATION (SF) REQUIREMENTS

- Be approved by the state
- Use at least 90% of contributions for scholarships
- · Make scholarships available for more than one school
- Comply with Title VI of the Civil Rights Act of 1964
- Conduct an annual audit, review, or compilation of tax-credit-derived funds
- Submit to the state:
 - Total number and dollar amount of contributions received
 - Dates when such contributions were received
 - Total number and dollar amount of scholarships awarded

SCHOOL REQUIREMENTS

- · Comply with state and local health and safety laws
- Hold a valid occupancy permit
- Comply with Title VI of the Civil Rights Act of 1964
- Comply with nonpublic school accreditation requirements as set forth in the Code of Virginia and administered by the Virginia Council for Private Education, or be a nonpublic school that maintains an assessment system that annually measures scholarship students' progress in reading and math using a national norm-referenced achievement test
- Annually provide the state with scholarship students' national norm-referenced achievement test results
- Annually provide the state with scholarship students' graduation rates

STATEWIDE CAP

\$25 million

YEAR ENACTED

2012

This program ranks

14th

out of 20
Tax Credit Scholarship

Programs

74 out of 142 pts.

PROGRAM TYPE

Tax Credit Scholarship—corporate and individual

- Means-tested

TAX CREDIT VALUE



65% of donation

SCHOLARSHIP CAP

- Whichever is less:
- Tuition and instructional fees and materials
- 100% of state per-pupil funding
- 300% of state per-pupil funding for students with severe disabilities educated in specially licensed private schools (see above)

DONOR TAX CREDIT CAP

- Corporate
 - 100% of state tax liability
- Individual:
 - 100% of state tax liability, no less than \$500 and no more than \$125,000 in a taxable year

| 2013 – 14 | 652 | | | | |
|-----------|-----|-------|-------|-------|-------|
| 2014 – 15 | | 1,368 | | | |
| 2015 – 16 | | | 2,419 | | |
| 2016 – 17 | | | | 3,258 | |
| 2017 – 18 | | | | | 4,335 |
| 2018 – 19 | | | | | 4,381 |

| DATA UPDATE | |
|----------------------------|--------------|
| Schools Participating | 170 |
| Scholarship Foundations | 42 |
| Average Scholarship Amount | \$3,607 |
| 2018 Donations | \$16,578,626 |



out of 13

Voucher **Programs**

51 out of 104 pts.

PROGRAM TYPE

Voucher

- Means-tested

SCHOLARSHIP CAP

- \$9,161 (grades K-8)
- \$13,742 (grades 9-12)

ENROLLMENT CAP

None

PROGRAM FUNDING

\$20 million authorized subject to annual appropriation

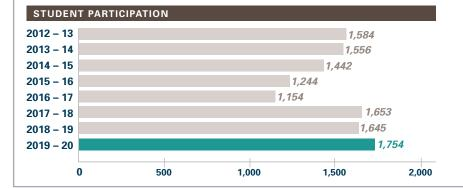
YEAR ENACTED

2004

STUDENT ELIGIBILITY

- · Washington, D.C. residents only
- Student coming from a household receiving SNAP benefits, or having a family income of up to 185% of the federal poverty line (\$48,470 for a family of four in 2020-21) or, for a family already participating in the program, 300% of the poverty line (\$78,600 for a family of four in 2020-21)
- · Priority given to students who attend a school identified as one of the lowest-performing schools under the District of Columbia accountability system; were awarded a scholarship in the preceding year; or have a sibling participating in the program
- Students from low-income families in other public schools are also eligible
- Students currently attending private school are also eligible
- Participants may be required to cooperate with the congressionally mandated independent evaluation

- Not discriminate against program participants or applicants on the basis of race, color, national origin, religion or sex
- · Comply with district health and safety codes
- · Maintain a valid certificate of occupancy
- Require teachers in core subjects to have a bachelor's degree
- Conduct criminal background checks on school employees who have direct and unsupervised interaction with students
- Comply with standards prescribed under the District of Columbia compulsory school attendance laws
- Allow site visits by the administering program entity
- Submit proof of financial sustainability for schools in operation for five years or less
- Have financial systems in place to ensure that funds are used appropriately
- Schools that participated in the program prior to May 2017 and are not fully accredited must pursue full accreditation within one year and receive accreditation within five years of starting the process; new schools must be fully accredited for participation



| DATA UPDATE | |
|----------------------------|--------------|
| Schools Participating | 43 |
| Average Scholarship Amount | \$9,712 |
| 2019 Expenditures | \$18,197,534 |



- Student must live in Milwaukee
- Family income must be below 300% of the federal poverty guideline (\$78,600 for family of four in 2020-21), with an additional \$7,000 allowed for households with married parents
- All students must apply for the program every year and must meet program residency requirements
- A student using a voucher whose family income increases beyond eligibility may continue to attend
 a private school using a voucher

SCHOOL REQUIREMENTS

- · Located in Wisconsin and meet the definition of a private school under Wisconsin statute
- Annually register the school to participate in the program
- Meet
 - federal provisions prohibiting discrimination based on race, color or national origin
 - all health and safety laws or codes that apply to public schools
- insurance coverage requirements
- Admit eligible students on a random basis
- Allow students to opt out of religious activities
- Provide 1,050 hours of direct pupil instruction in grades 1-6 and 1,137 hours of direct pupil instruction in grades 7-12
- Administer to voucher recipients the Wisconsin Forward exam for English language arts and math in grades 3-8, science in grades 4 and 8, and social studies in grades 4, 8 and 10
- Administer to voucher recipients in high school the ACT suite of assessments (and all students at the
 participating school must take a civics test comprised of the same 100 questions that may be asked of
 an individual during the process of applying for U.S. citizenship in order to receive a high school
 diploma)
- Receive accreditation within three years of participating in the program
- Provide the state with an annual financial audit conducted by a certified public accountant and evidence of sound fiscal practices and financial viability
- Require school administrators to undergo financial training and to have at least a bachelor's degree from an accredited institution of higher education or a Wisconsin teacher or administrator license
- Require teachers to have a bachelor's degree from an accredited institution of higher education or a Wisconsin teacher's license, and require teacher aides to have a high school diploma, a GED, or an HSED
- Conduct criminal background checks for employees who are directly or indirectly related to the school's educational programming
- Provide the state with information about academic standards and student assessment, attendance, demographic, graduation, and dropout data
- Annually provide to parents of students enrolled in the school a copy of the school's accountability report card and a list of educational options
- · Maintain student progress records while student attends the school and for five years after
- Annually hold two governing board meetings that parents may attend
- Have policy for promoting Choice students from 4th to 5th and 8th to 9th grades and policy for granting a high school diploma that include certain criteria under state statute
- Provide to parents that apply to attend the school under the voucher program certain school and policy information

This program ranks

1st

Voucher Programs

65%

68 out of 104 pts.

PROGRAM TYPE

Voucher

Means-tested for new students

SCHOLARSHIP CAP

- \$8,400 (for K-8)
- \$8,692 (for 9-12)
- Each year, the scholarship cap will increase by a percentage equal to the percentage increase given to Wisconsin public schools

ENROLLMENT CAP

None

PROGRAM FUNDING

\$221.8 million

YEAR ENACTED



| DATA UPDATE | |
|----------------------------|---------------------------------|
| Schools Participating | 130 |
| Average Scholarship Amount | \$8,046 (K-8) \$8,692 (9-12) |
| 2019 Expenditures | \$230,100,000 |



 2^{nd}

out of 13

Voucher Programs

64%

67 out of 104 pts.

PROGRAM TYPE

Voucher

Means-tested for new students

SCHOLARSHIP CAP

- \$8,046 (for K-8)
- \$8,692 (for 9-12)
- Each year, the scholarship cap will increase by a percentage equal to the percentage increase given to Wisconsin public schools

ENROLLMENT CAP

Each district's enrollment will be capped at 5% of its public school district enrollment. The enrollment cap increases by 1% each school year until 2025-26, after which there is no cap.

PROGRAM FUNDING

\$77.3 million

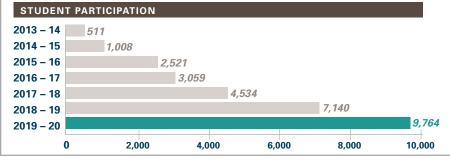
YEAR ENACTED

2013

STUDENT ELIGIBILITY

- · Student must reside outside of the city of Milwaukee and the Racine Unified School District
- Family income cannot exceed 220% of the federal poverty guideline (\$57,640 for family of four in 2020-21), with an additional \$7,000 allowed for households with married parents
- Student must
 - Be applying to grades K4, K5, 1, or 9; OR
 - Meet one of the following requirements for the prior school year: (a) attended a public school in Wisconsin; (b) attended school in another state; (c) was not enrolled in school (includes homeschooled students for the entire prior school year); (d) participated in the Choice program; or (e) is on a Choice program waiting list, OR
 - Are applying to the Wisconsin Parental Choice Program and are on any prior year Wisconsin Parental Choice Program waiting list due to a school district enrollment cap
- Students applying to a school that is governed under an agreement by an existing Choice school governing board do not have to meet the above prior year enrollment requirement for up to the first two years the school is in the program
- All students must apply for the program every year and must meet program residency requirements
- A student using a voucher whose family income increases beyond eligibility may continue to attend a private school using a voucher

- Located in Wisconsin and meet the definition of a private school under Wisconsin statute
- School administrator annually registers the school to participate in the program
- Meet
 - federal provisions prohibiting discrimination based on race, color or national origin
- all health and safety laws or codes that apply to public schools
- insurance coverage requirements
- Admit eligible students on a random basis
- Allow students to opt out of religious activities
- Provide 1,050 hours of direct pupil instruction in grades 1-6 and 1,137 hours of direct pupil instruction in grades 7-12
- Administer to voucher recipients the Wisconsin Forward exam for English language arts and math in grades 3-8, science in grades 4 and 8, and social studies in grades 4, 8 and 10
- Administer to voucher recipients in high school the ACT suite of assessments (and all students at the
 participating school must take a civics test comprised of the same 100 questions that may be asked of
 an individual during the process of applying for U.S. citizenship in order to receive a high school
 diploma)
- Receive accreditation within three years of participating in the program
- Provide the state with an annual financial audit conducted by a certified public accountant and evidence of sound fiscal practices and financial viability
- Require school administrators to undergo financial training and to have at least a bachelor's degree from an accredited institution of higher education or a Wisconsin teacher or administrator license
- Require teachers to have a bachelor's degree from an accredited institution of higher education or a Wisconsin teacher's license, and require teacher aides to have a high school diploma, a GED, or an HSED
- Conduct criminal background checks for employees who are directly or indirectly related to the school's educational programming
- Provide the state with information about academic standards and student assessment, attendance, demographic, graduation, and dropout data
- Provide to parents that apply for their children to attend the school under the voucher program certain school and policy information
- Annually provide to parents of students enrolled in the school a copy of the school's accountability report card and list of educational options
- Maintain student progress records while student attends the school and for five years after
- · Annually hold two governing board meetings that parents may attend
- Have policy for promoting Choice students from 4th to 5th and 8th to 9th grades and policy for granting a high school diploma that include certain criteria under state statute



| DATA UPDATE | |
|----------------------------|----------------------------------|
| Schools Participating | 254 |
| Average Scholarship Amount | \$8,046 (K4-8) \$8,400 (9-12) |
| 2019 Expenditures | \$77,300,000 |



- Student must live in the Racine Unified School District
- Family income below 300% of the federal poverty guideline (\$78,600 for family of four in 2020-21), with an additional \$7,000 allowed for households with married parents
- Student must:
 - be applying to grades K4, K5, 1, or 9; OR
 - meet one of the following requirements for the prior school year: (a) attended a public school in Wisconsin; (b) attended school in another state; (c) was not enrolled in school (includes homeschooled students for the entire prior school year); (d) participated in the Choice program; or (e) is on a Choice program waiting list
- Students applying to a school that is governed under an agreement by an existing Choice school governing board do not have to meet the above prior year enrollment requirement for up to the first two years the school is in the program
- · All students must apply for the program every year and must meet program residency requirements
- A student using a voucher whose family income increases beyond eligibility may continue to attend a private school using a voucher

SCHOOL REQUIREMENTS

- · Located in Wisconsin and meet the definition of a private school under Wisconsin statute
- Annually register the school to participate in the program
- Meet:
 - federal provisions prohibiting discrimination based on race, color or national origin
 - all health and safety laws or codes that apply to public schools
- insurance coverage requirements
- Admit eligible students on a random basis
- Allow students to opt out of religious activities
- Provide 1,050 hours of direct pupil instruction in grades 1-6 and 1,137 hours of direct pupil instruction in grades 7-12
- Administer to voucher recipients the Wisconsin Forward exam for English language arts and math in grades 3-8, science in grades 4 and 8, and social studies in grades 4, 8 and 10
- Administer to voucher recipients in high school the ACT suite of assessments (and all students at the
 participating school must take a civics test comprised of the same 100 questions that may be asked of
 an individual during the process of applying for U.S. citizenship in order to receive a high school
 diploma)
- Receive accreditation within three years of participating in the program
- Provide the state with an annual financial audit conducted by a certified public accountant and evidence of sound fiscal practices and financial viability
- Require school administrators to undergo financial training and to have at least a bachelor's degree from an accredited institution of higher education or a Wisconsin teacher or administrator license
- Require teachers to have a bachelor's degree from an accredited institution of higher education or a Wisconsin teacher's license, and require teacher aides to have a high school diploma, a GED, or an HSED
- Conduct criminal background checks for employees who are directly or indirectly related to the school's educational programming
- Provide the state with information about academic standards and student assessment, attendance, demographics, graduation, and dropout data
- Annually provide to parents of students enrolled in the school a copy of the school's accountability report card and list of educational options
- Maintain student progress records while student attends the school and for five years after
- Annually hold two governing board meetings that parents may attend
- Have policy for promoting Choice students from 4th to 5th and 8th to 9th grades and policy for granting a high school diploma that include certain criteria under state statute
- Provide to parents that apply for their children to attend the school under the voucher program certain school and policy information

This program ranks

5th

out of 13

Voucher Programs

59%

61 out of 104 pts.

PROGRAM TYPE

Voucher

- Means-tested

SCHOLARSHIP CAP

- \$8,046 (for K-8)
- \$8,692 (for 9-12)
- Each year, the scholarship cap will increase by a percentage equal to the percentage increase given to Wisconsin public schools

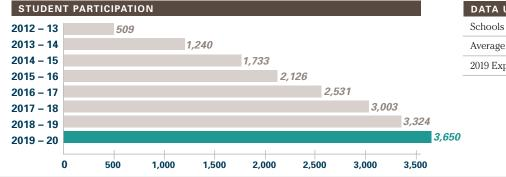
ENROLLMENT CAP

None

PROGRAM FUNDING

\$29.2 million

YEAR ENACTED



| DATA UPDATE | |
|----------------------------|----------------------------------|
| Schools Participating | 27 |
| Average Scholarship Amount | \$8,046 (K4-8) \$8,692 (9-12) |
| 2019 Expenditures | \$29,200,000 |



5th

out of 17

Special Education Programs

68%

52 out of 76 pts.

PROGRAM TYPE Voucher

- Special needs

SCHOLARSHIP CAP

- \$12,732 (full scholarship)
- \$8,046 (K-8 partial scholarship)
- \$8,692 (9-12 partial scholarship)
- Scholarship amounts increase annually by a percentage equal to the percentage increase in general school aid to Wisconsin public schools

ENROLLMENT CAP

None

PROGRAM FUNDING

\$13 million


YEAR ENACTED

2015

STUDENT ELIGIBILITY

- Student must:
 - Have an Individualized Education Program (IEP) or services plan in effect
 - Reside in the state of Wisconsin

- Be approved as a private school by the state superintendent or have received accreditation as of August 1 preceding the school term for which a scholarship is awarded by a statutorily approved accreditation agency
- · Admit eligible students on a first-come, first-served basis
- Comply with all health and safety laws or codes that apply to public schools
- · Hold a valid certificate of occupancy
- Comply with the federal nondiscrimination requirements of 42 U.S.C. §2000d
- · Conduct criminal background checks of employees
- · Submit annually to the state a financial audit conducted by a certified public accountant
- File a surety bond with the state, if the school receives more than \$50,000 in scholarship money, equal to 25% of the total amount or provide the state evidence of financial viability
- Provide each applicant a profile of the school's special education program, including methods of
 instruction and the qualifications of the teachers and others who will be providing special education
 and related services
- Implement the student's most recent IEP or services plan, as modified by agreement between the school and the parents
- Provide all records of implementation of the child's IEP or services plan by the private school to the resident school board, if requested
- Report regularly to parents on the student's progress
- Administer pupil assessments approved by the state superintendent upon parent request



| DATA UPDATE | |
|----------------------------|---|
| Schools Participating | 97 |
| Average Scholarship Amount | \$12,732 (K-8) \$7,754 (partial scholarship 9-12) \$8,400 (9-12) |
| 2019 Expenditures | \$13,032,330 |



PROGRAM RANKING DETAILS & METHODOLOGY

METHODOLOGY

This Guidebook gives a rating to every private school choice program in the country - except for tax rebate programs and programs without students enrolled in the 2019-2020 school year.

As you will see in the rubrics on the following pages, all of the scored programs are rated using criteria from three broad categories:

STUDENT ELIGIBILITY – All children should be in the learning environment that best meets their needs, especially lower-income students, who usually have the fewest options for high-quality schooling. Thus, we value broad eligibility but believe that students from low-income families should receive preference if there are caps on either funding or enrollment.

SCHOLARSHIP AND PROGRAM SIZE – High scholarship amounts are imperative to achieving equity with public school funding, creating real opportunities for families by covering a sizable portion of private school tuition, and allowing all eligible students to participate. Programs with higher scholarship amounts and greater growth over time received more points.

SCHOOL ACCOUNTABILITY – Private school choice programs should be high quality, transparent with their data, and accountable to both parents and taxpayers. Thus, programs score higher that have commonsense academic, administrative, and financial accountability requirements.

Additionally, tax credit scholarship and education savings account programs have their own add-on scoring categories that evaluate those programs on aspects unique to those program types:

TAX CREDIT SCHOLARSHIPS – Programs that have higher tax credit values, higher caps, and strong accountability and reporting requirements for scholarship granting organizations scored higher than those that do not.

EDUCATION SAVINGS ACCOUNTS – The country's one non-special education ESA program is scored based on the amount of financial accountability, practitioner certification, and whether the program rolls over extra funds for postsecondary education.

TAX CREDIT SCHOLARSHIP PROGRAM RANKINGS

TAX CREDIT SCHOLARSHIP PROGRAMS

| RANK | STATE | PROGRAM | STUDENT ELIGIBILITY MAX 32 | PROGRAM AND SCHOLARSHIP SIZE MAX 44 OR 52 | ACCOUNTABILITY MAX 24 | TAX CREDIT FEATURES MAX 38 | TOTAL MAX 146 | PERCENTAGE RANKING |
|------|-------|---|-------------------------------|---|-----------------------|----------------------------|------------------|-----------------------|
| 1 | FL | Tax Credit Scholarship | 22 | 36 | 22 | 38 | 118 / 142 | 83% |
| 2 | FL | Hope Scholarship Program | 32 | 24 | 19 | 32 | 107 / 134 | 80% |
| 3 | AZ | Individual School Tuition Organization Tax Credit | 32 | 32 | 10 | 23 | 97 /142 | 68% |
| 4 | LA | Tuition Donation Tax Credit Program | 23 | 22 | 14 | 33 | 92 /142 | 65% |
| 5 | AL | Tax Credits for Contributions to SGOs | 21 | 20 | 18 | 32 | 91 /142 | 64% |
| 5 | NV | Educational Choice Scholarship Program | 24 | 18 | 18 | 31 | 91 /142 | 64% |
| 7 | AZ | Low-Income Corporate STO Tax Credit | 25 | 24 | 10 | 31 | 90 /142 | 63% |
| 7 | IL | Invest in Kids Program | 28 | 16 | 12 | 29 | 85 / 134 | 63% |
| 7 | IN | School Scholarship Tax Credit Program | 27 | 24 | 12 | 27 | 90 / 142 | 63% |
| 10 | MT | Tax Credits for Contributions to SSOs | 32 | 18 | 10 | 22 | 82 / 134 | 61% |
| 11 | SD | Partners in Education Tax Credit Program | 25 | 12 | 10 | 30 | 79 / 134 | 59% |
| 12 | PA | Educational Improvement Tax Credit | 28 | 18 | 8 | 26 | 80 / 142 | 56% |
| 13 | IA | Individual and Corporate STO Tax Credit | 28 | 18 | 4 | 25 | 75 / 142 | 53% |
| 14 | GA | Scholarship Tax Credit Program | 31 | 12 | 6 | 25 | 74 / 142 | 52% |
| 14 | VA | Education Improvement Scholarships Tax Credits | 23 | 16 | 10 | 25 | 74 / 142 | 52% |
| 16 | PA | Educational Opportunity Scholarship Tax Credits | 20 | 18 | 8 | 26 | 72 /142 | 51% |
| 17 | RI | Corporate Scholarship Tax Credit | 24 | 10 | 8 | 25 | 67 / 134 | 50% |
| 18 | NH | Education Tax Credit Program | 24 | 12 | 4 | 25 | 65 / 134 | 49% |
| 19 | OK | Equal Opportunity Education Scholarships | 22 | 22 | 4 | 20 | 68 / 142 | 48% |
| 20 | KS | Tax Credit for Low Income Students | 11 | 8 | 4 | 26 | 49 / 134 | 37% |

Alph

VOUCHER & ESA PROGRAM RANKINGS

VOUCHER PROGRAMS

| RANK | STATE | PROGRAM | STUDENT ELIGIBILITY MAX 32 | PROGRAM AND SCHOLARSHIP SIZE MAX 48 | ACCOUNTABILITY MAX 24 | TOTAL MAX 104 | PERCENTAGE RANKING |
|------|-------|---|----------------------------|---|-----------------------|------------------|-----------------------|
| 1 | WI | Milwaukee Parental Choice Program | 20 | 32 | 16 | 68/104 | 65% |
| 2 | WI | Wisconsin Parental Choice Program | 25 | 26 | 16 | 67/104 | 64% |
| 3 | NC | Opportunity Scholarship Program | 23 | 25 | 18 | 66/104 | 63% |
| 4 | FL | Family Empowerment Scholarship Program | 23 | 21 | 14 | 58/96 | 60% |
| 5 | WI | Racine Parental Choice Program | 19 | 26 | 16 | 61/104 | 59% |
| 6 | IN | Choice Scholarship Program | 23 | 23 | 14 | 60/104 | 58% |
| 6 | LA | Student Scholarships for Educational Excellence Program | 23 | 19 | 18 | 60/104 | 58% |
| 8 | PR | Free Selection of Schools | 28 | 21 | 4 | 53/96 | 55% |
| 9 | ОН | Income Based Scholarship Program (EdChoice Expansion) | 24 | 20 | 12 | 56/104 | 54% |
| 10 | ОН | Cleveland Scholarship and Tutoring Program | 24 | 19 | 12 | 55/104 | 53% |
| 11 | DC | D.C. Opportunity Scholarship Program | 24 | 15 | 12 | 51/104 | 49% |
| 12 | ОН | Educational Choice Scholarship Program | 23 | 12 | 12 | 47/104 | 45% |
| 13 | MD | Broadening Options and Opportunities for Students Today (BOOST) Program | 22 | 6 | 14 | 42/104 | 40% |

EDUCATION SAVINGS ACCOUNT PROGRAMS

| RANK | STATE | PROGRAM | STUDENT ELIGIBILITY MAX 32 | PROGRAM AND SCHOLARSHIP SIZE MAX 36 | ACCOUNTABILITY MAX 20 | ESA FEATURES MAX 16 | TOTAL MAX 104 | PERCENTAGE RANKING |
|------|-------|--|----------------------------|---|-----------------------|------------------------|------------------|-----------------------|
| 1 | AZ | Empowerment Scholarship Accounts Program | 25 | 27 | 4 | 16 | 72/104 | 69% |

SPECIAL EDUCATION PROGRAM RANKINGS

SPECIAL EDUCATION PROGRAMS

| RANK | STATE | PROGRAM | STUDENT ELIGIBILITY MAX 20 | PROGRAM & SCHOLARSHIP SIZE MAX 28 OR 36 | SCHOOL ACCOUNTABILITY MAX 20 | TOTAL MAX 68 OR 76 | PERCENTAGE RANKING |
|------|-------|--|----------------------------|---|------------------------------------|-----------------------|-----------------------|
| 1 | FL | McKay Scholarship for Students with Disabilities | 14 | 28 | 20 | 62/76 | 82% |
| 2 | ОН | Autism Scholarship Program | 8 | 30 | 16 | 54/76 | 71% |
| 2 | OK | Lindsey Nicole Henry Scholarship for Students with Disabilities Program | 18 | 32 | 4 | 54/76 | 71% |
| 2 | UT | Carson Smith Special Needs Scholarship | 20 | 20 | 14 | 54/76 | 71% |
| 5 | FL | Gardiner Scholarship Program | 12 | 20 | 20 | 52/76 | 68% |
| 5 | WI | Special Needs Scholarship Program | 20 | 14 | 18 | 52/76 | 68% |
| 7 | GA | Special Needs Scholarship Program | 14 | 28 | 8 | 50/76 | 66% |
| 8 | AR | Succeed Scholarship Program for Students with Disabilities | 14 | 22 | 10 | 46/76 | 61% |
| 9 | NC | Children with Disabilities Scholarship Grants | 16 | 20 | 8 | 44/76 | 58% |
| 10 | TN | Individualized Education Account Program | 11 | 16 | 12 | 39/68 | 57% |
| 11 | SC | Educational Credit for Exceptional Needs Children | 20 | 10 | 12 | 42/76 | 55% |
| 12 | AZ | Lexie's Law | 16 | 20 | 4 | 40/76 | 53% |
| 12 | ОН | Jon Peterson Special Needs Scholarship Program | 16 | 12 | 12 | 40/76 | 53% |
| 14 | MS | Dyslexia Therapy Scholarship | 6 | 16 | 12 | 34/68 | 50% |
| 15 | NC | Personal Education Savings Account Program | 16 | 8 | 12 | 36/76 | 47% |
| 16 | MS | Equal Opportunity for Students with Special Needs Act | 13 | 12 | 8 | 33/76 | 43% |
| 17 | LA | School Choice Program for Certain Students with Exceptionalities | 16 | 4 | 4 | 24/76 | 32% |

VOUCHER, TAX CREDIT SCHOLARSHIP AND ESA SCORING RUBRICS - STUDENT ELIGIBILITY

| LIMITED BY INCOME | POINTS AWARDED | WEIGHT | POSSIBLE POINTS TOTAL |
|---|-------------------|--------|--------------------------|
| There are no income eligibility limits or the income eligibility limit is at least 200% of FRL eligibility ($$96,940$ for family of four) | 4 | 2 | 8 |
| Income eligibility limit is at least 166% of FRL eligibility (\$80,460 for family of four) | 3 | 2 | 6 |
| Income eligibility limit is at least 133% of FRL eligibility (\$64,465 for family of four) | 2 | 2 | 4 |
| Income eligibility limit is at least 100% of FRL eligibility (\$48,470 for family of four) | 1 | 2 | 2 |
| Income eligibility is lower than FRL eligibility | 0 | 2 | 0 |

| LIMITED BY PUBLIC SCHOOL OR DISTRICT PERFORMANCE | POINTS AWARDED | WEIGHT | POSSIBLE POINTS TOTAL |
|---|-------------------|--------|--------------------------|
| Public school or district performance does not affect eligibility | 4 | 2 | 8 |
| Allows students from non-failing schools to attend after a later deadline (failing school priority) | 3 | 2 | 6 |
| Public district or school includes "C" designation (average) in addition to "D" and "F" | 2 | 2 | 4 |
| Public district must be labeled failing by the state ("D" or "F") | 1 | 2 | 2 |
| Public school must be labeled failing by the state ("D" or "F") | 0 | 2 | 0 |

| LIMITED BY GEOGRAPHICAL AREA | POINTS AWARDED | WEIGHT | POSSIBLE POINTS TOTAL |
|--|-------------------|--------|--------------------------|
| Students who live anywhere in the state can participate | 4 | 2 | 8 |
| Only students who live in an individual city or county representing 26%-99% of a state's student population can participate | 3 | 2 | 6 |
| Only students who live in an individual city or county representing 11%-25% of a state's student population can participate | 2 | 2 | 4 |
| Only students who live in an individual city or county representing $5\%-10\%$ of a state's student population can participate | 1 | 2 | 2 |
| Only students who live in an individual city or county representing 5% or less of the state's student population can participate | 0 | 2 | 0 |

| LIMITED BY PRIOR PUBLIC SCHOOL ATTENDANCE | POINTS AWARDED | WEIGHT | POSSIBLE POINTS TOTAL |
|---|-------------------|--------|--------------------------|
| Students eligible regardless of whether they were previously enrolled in private or public school | 4 | 1 | 4 |
| Allows incoming kindergarten or 1st graders to skip public school requirement | 3 | 1 | 3 |
| Students must attend public school for at least one semester | 1 | 1 | 1 |
| Students must attend public school for at least one year | 0 | 1 | 0 |

| ONCE IN, ALWAYS IN | POINTS AWARDED | WEIGHT | POSSIBLE POINTS TOTAL |
|--|-------------------|--------|--------------------------|
| Once students are in a program, they can remain no matter how much family income increases | 4 | 1 | 4 |
| Once students are in a program, they can remain enrolled if their family income increases but it can only increase up to a certain limit | 2 | 1 | 2 |
| Family income must remain within the original income eligibility threshold for students to remain in program | 0 | 1 | 0 |

VOUCHER, TAX CREDIT SCHOLARSHIP AND ESA SCORING RUBRICS - PROGRAM AND SCHOLARSHIP SIZE

| AVERAGE SCHOLARSHIP AMOUNT AS A PERCENTAGE OF STATE AND LOCAL PER-PUPIL FUNDING | POINTS AWARDED | WEIGHT | POSSIBLE POINTS TOTAL |
|---|-------------------|---|---|
| 100% of state and local per-pupil expenditure | 4 | 3 – VOUCHER PROGRAMS 4 – TAX CREDIT PROGRAMS | 12 - VOUCHER PROGRAMS 16 - TAX CREDIT PROGRAMS |
| Between 80% and 99% of state and local per-pupil expenditure | 3 | 3 – VOUCHER PROGRAMS 4 – TAX CREDIT PROGRAMS | 9 – VOUCHER PROGRAMS 12 – TAX CREDIT PROGRAMS |
| Between 60% and 79% of state and local per-pupil expenditure | 2 | 3 – VOUCHER PROGRAMS 4 – TAX CREDIT PROGRAMS | 6 – VOUCHER PROGRAMS 8 – TAX CREDIT PROGRAMS |
| Between 40% and 59% of state and local per-pupil expenditure | 1 | 3 – VOUCHER PROGRAMS 4 – TAX CREDIT PROGRAMS | 3 – VOUCHER PROGRAMS 4 – TAX CREDIT PROGRAMS |
| Less than 40% of state and local per-pupil expenditure | 0 | 3 - VOUCHER PROGRAMS 4 - TAX CREDIT PROGRAMS | 0 - VOUCHER PROGRAMS 0 - TAX CREDIT PROGRAMS |

| PERCENTAGE OF STUDENTS ELIGIBLE STATEWIDE | POINTS AWARDED | WEIGHT | POSSIBLE POINTS TOTAL |
|---|-------------------|--------|--------------------------|
| 100% of students in state are eligible | 4 | 2 | 8 |
| 61% to 99% of students in state are eligible | 3 | 2 | 6 |
| 41% to 60% of students in state are eligible | 2 | 2 | 4 |
| 15% to 40% of students in state are eligible | 1 | 2 | 2 |
| 15% or less of students in state are eligible | 0 | 2 | 0 |

| CAP ON TOTAL PROGRAM ENROLLMENT OR FUNDING | POINTS AWARDED | WEIGHT | POSSIBLE POINTS TOTAL |
|---|-------------------|--------|--------------------------|
| No cap on enrollment or funding | 4 | 2 | 8 |
| Cap on funding but includes automatic escalator if scholarship tax credit program | 3 | 2 | 6 |
| If cap on enrollment or funding, priority for low-income students | 2 | 2 | 4 |
| Cap on enrollment or funding | 0 | 2 | 0 |

| BARRIERS TO NEW SCHOOLS PARTICIPATING IN PROGRAM | POINTS AWARDED | WEIGHT | POSSIBLE POINTS TOTAL |
|---|-------------------|--------|--------------------------|
| Brand-new start-up schools are allowed | 4 | 1 | 4 |
| Schools are required to be in operation prior to participating and/or the percent of scholarship students in school is capped | 0 | 1 | 0 |

| GROWTH IN ENROLLMENT OVER TIME* | POINTS AWARDED | WEIGHT | POSSIBLE POINTS TOTAL |
|--|-------------------|--------|--------------------------|
| 26 points and higher than the national average | 4 | 2 | 8 |
| 11-25 points higher than the national average | 3 | 2 | 6 |
| Within 10 points of the national average | 2 | 2 | 4 |
| 11 points or more below the national average | 0 | 2 | 0 |

| STUDENT PARTICIPATION RATE | POINTS AWARDED | WEIGHT | POSSIBLE POINTS TOTAL |
|--|-------------------|--------|--------------------------|
| 4% or more of 5- to 17-year-old students participate | 4 | 2 | 8 |
| 3.0-3.9% of 5- to 17-year-old students participate | 3 | 2 | 6 |
| 2.0-2.9% of 5- to 17-year-old students participate | 2 | 2 | 4 |
| 0.5-1.9% of 5- to 17-year-old students participate | 1 | 2 | 2 |
| Less than 0.5% of 5- to 17-year-old students participate | 0 | 2 | 0 |

^{*} To prevent the growth numbers from being skewed by outliers, enrollment growth is not calculated until a program enrolls at least 500 students in a single year. This helps to ensure that programs that start out very small in their early years are not rewarded, while programs that enroll larger numbers of students in the first few years are not penalized. If a program does not reach 500 students by the second school year of implementation, it receives 0 points.

VOUCHER, TAX CREDIT SCHOLARSHIP AND ESA SCORING RUBRICS - SCHOOL ACCOUNTABILITY

| ACADEMIC TESTING (APPLIES TO SCHOOL'S SCHOLARSHIP STUDENTS ONLY) | POINTS AWARDED | WEIGHT | POSSIBLE POINTS TOTAL |
|---|-------------------|--------|--------------------------|
| Schools may choose between a national norm-referenced test or state assessment, and public reporting of results is required | 4 | 1 | 4 |
| Schools are required to give the state assessment | 2 | 1 | 2 |
| No testing required | 0 | 1 | 0 |

| REPORTING ACADEMIC RESULTS | POINTS AWARDED | WEIGHT | POSSIBLE POINTS TOTAL |
|---|-------------------|--------|--------------------------|
| Public reporting of testing results is required | 4 | 1 | 4 |
| Reporting of results required if over a certain number of scholarship students | 3 | 1 | 3 |
| No public reporting of testing results, but parents must be informed of their child's achievement | 2 | 1 | 2 |
| No reporting of testing results required | 0 | 1 | 0 |

| BACKGROUND CHECKS | POINTS AWARDED | WEIGHT | POSSIBLE POINTS TOTAL |
|---|-------------------|--------|--------------------------|
| Schools are required to run background checks on all staff | 4 | 1 | 4 |
| Schools are required to run background checks on some but not all staff | 2 | 1 | 2 |
| Schools have no requirements regarding background checks | 0 | 1 | 0 |

| FINANCIAL | POINTS AWARDED | WEIGHT | POSSIBLE POINTS TOTAL |
|---|-------------------|---|---|
| Annual financial reporting and proof of financial viability are required (proof of financial viability only for ESAs) | 4 | 2 - VOUCHERS AND TAX CREDITS 1 - ESAs | 8 - VOUCHERS AND TAX CREDITS 4 - ESAs |
| Reporting of finances required if over a certain number of scholarship students | 3 | 2 - VOUCHERS AND TAX CREDITS 1 - ESAs | 6 - VOUCHERS AND TAX CREDITS 3 - ESAs |
| Either annual financial reporting or proof of financial viability is required | 2 | 2 - VOUCHERS AND TAX CREDITS 1 - ESAs | 4 - VOUCHERS AND TAX CREDITS 2 - ESAs |
| Neither annual financial reporting nor proof of financial viability is required | 0 | 2 - VOUCHERS AND TAX CREDITS 1 - ESAs | 0 |

| REGULATORY BURDEN ON PARTICIPATING SCHOOLS | POINTS AWARDED | WEIGHT | POSSIBLE POINTS TOTAL |
|--|-------------------|--------|--------------------------|
| Light regulations beyond what is required above | 4 | 1 | 4 |
| Nonintrusive but unnecessary regulatory burden placed on schools | 2 | 1 | 2 |
| High compliance costs for schools and/or curriculum intrusion, or implementing agency does not follow the law and makes rules that suppress enrollment | 0 | 1 | 0 |

ADDITIONAL TAX CREDIT SCHOLARSHIP SCORING RUBRICS

| TAX CREDIT VALUE | POINTS AWARDED | WEIGHT | POSSIBLE POINTS TOTAL |
|---------------------------------|-------------------|--------|--------------------------|
| 100% of donation | 4 | 2 | 8 |
| Between 85% and 99% of donation | 3 | 2 | 6 |
| Between 66% and 84% of donation | 2 | 2 | 4 |
| Between 51% and 65% of donation | 1 | 2 | 2 |
| 50% or less of donation | 0 | 2 | 0 |

| DONOR TAX CREDIT CAP | POINTS AWARDED | WEIGHT | POSSIBLE POINTS TOTAL |
|--|-------------------|--------|--------------------------|
| 100% of donor's tax liability or \$100,000 or higher | 4 | 2 | 8 |
| Between 51% and 99% of donor's tax liability or more than \$1,000/single or \$2,500/couple | 2 | 2 | 4 |
| 50% or less of donor's tax liability or \$1,000/single or \$2,500/couple | 1 | 2 | 2 |
| Less than \$500 per donor | 0 | 2 | 0 |

| ADMINISTRATIVE CAP ON SCHOLARSHIP ORGANIZATIONS (SOs) | POINTS AWARDED | WEIGHT | POSSIBLE POINTS TOTAL |
|--|-------------------|--------|--------------------------|
| At least 90% of donations must be used for scholarships | 4 | 1 | 4 |
| At least 80% of donations must be used for scholarships | 1 | 1 | 1 |
| Less than 80% of donations must be used for scholarships | 0 | 1 | 0 |

| SCHOLARSHIP SCHOOL EXCLUSIVITY | POINTS AWARDED | WEIGHT | POSSIBLE POINTS TOTAL |
|--|-------------------|--------|--------------------------|
| Scholarship granting organizations are not allowed to restrict scholarships to one type or subset of schools | 4 | 1 | 4 |
| Scholarship granting organizations must serve more than one school | 1 | 1 | 1 |
| Scholarship granting organizations may serve one single school | 0 | 1 | 0 |

| SCHOLARSHIP RECIPIENT DESIGNATION BY DONORS | POINTS AWARDED | WEIGHT | POSSIBLE POINTS TOTAL |
|---|-------------------|--------|--------------------------|
| Donors may not designate or recommend that a particular student receive a scholarship | 2 | 1 | 2 |
| Donors may designate or recommend that a particular student receive a scholarship | 0 | 1 | 0 |

| SCHOLARSHIP ORGANIZATION (SO) FINANCIAL REPORTING | POINTS AWARDED | WEIGHT | POSSIBLE POINTS TOTAL |
|--|-------------------|--------|--------------------------|
| Donation and scholarship details and SO financial reporting required annually | 4 | 2 | 8 |
| Either donation and scholarship details or SO financial reporting required annually | 2 | 2 | 4 |
| Either donation and scholarship details or SO financial reporting required but less frequently than annually | 1 | 2 | 2 |
| Neither donation and scholarship details nor SO financial reporting required | 0 | 2 | 0 |

| SCHOLARSHIP GRANTING ORGANIZATION (SOG) STAFF BACKGROUND CHECKS | POINTS AWARDED | WEIGHT | POSSIBLE POINTS TOTAL |
|---|-------------------|--------|--------------------------|
| Background checks required for SOG staff | 4 | 1 | 4 |
| Background checks not required for SOG staff | 0 | 1 | 0 |

ADDITIONAL EDUCATION SAVINGS ACCOUNT SCORING RUBRICS

| FINANCIAL ACCOUNTABILITY | POINTS AWARDED | WEIGHT | POSSIBLE POINTS TOTAL |
|--|-------------------|--------|--------------------------|
| State or state's designee required to oversee account expenditures via an EBT card with limited merchant codes or by verifying expenditures before releasing | 4 | 2 | 8 |
| No requirement to have EBT card or verify expenditures before releasing account funds | 0 | 2 | 0 |

| PRACTITIONER CERTIFICATION | POINTS AWARDED | WEIGHT | POSSIBLE POINTS TOTAL |
|---|-------------------|--------|--------------------------|
| Tutors and other practitioners must be licensed or accredited | 4 | 1 | 4 |
| No requirement that tutors and other practitioners must be licensed or accredited | 0 | 1 | 0 |

| ROLLOVER OF FUNDS FOR POSTSECONDARY EDUCATION | POINTS AWARDED | WEIGHT | POSSIBLE POINTS TOTAL |
|--|-------------------|--------|--------------------------|
| Allows for contributions of up to \$2,000 annually for student's qualified tuition program (pursuant to 26 U.S.C. §530 and 11 U.S.C. §529) | 4 | 1 | 4 |
| Does not allow for contributions up to \$2,000 annually for student's qualified tuition program | 0 | 1 | 0 |

SPECIAL EDUCATION PROGRAM SCORING RUBRICS - STUDENT ELIGIBILITY

| ELIGIBLE STUDENTS WITH SPECIAL NEEDS | POINTS AWARDED | WEIGHT | POSSIBLE POINTS TOTAL |
|---|-------------------|--------|--------------------------|
| All students with Individualized Education Plans (IEPs) or 504 plans or private school service plans are eligible (at least two of three) | 4 | 4 | 16 |
| All students with either an IEP, 504 plan, or both are eligible | 3 | 4 | 12 |
| Scholarship program limits student eligibility to two or more types of disability | 2 | 4 | 8 |
| Scholarship program limits student eligibility to one type of disability | 1 | 4 | 4 |

| STUDENT ELIGIBILITY IS LIMITED BY PRIOR PUBLIC SCHOOL ATTENDANCE | POINTS AWARDED | WEIGHT | POSSIBLE POINTS TOTAL |
|---|-------------------|--------|--------------------------|
| Students eligible regardless of whether they were previously enrolled in private or public school | 4 | 1 | 4 |
| Allows incoming kindergarten or 1st graders to skip public school requirement | 3 | 1 | 3 |
| Program has certain exceptions and/or waivers for prior public school requirement | 2 | 1 | 2 |
| Students must attend public school for at least one semester | 1 | 1 | 1 |
| Students must attend public school for at least one year | 0 | 1 | 0 |

SPECIAL EDUCATION PROGRAMS SCORING RUBRICS - SCHOLARSHIP SIZE

| AVG. SCHOLARSHIP AMOUNT AS A PERCENTAGE OF STATE AND LOCAL PER-PUPIL FUNDING | POINTS AWARDED | WEIGHT | POSSIBLE POINTS TOTAL |
|---|-------------------|--------|--------------------------|
| 100% of state and local per-pupil expenditure for given disability | 4 | 4 | 16 |
| Between 80% and 99% of state and local per-pupil expenditure for given disability | 3 | 4 | 12 |
| Between 60% and 79% of state and local per-pupil expenditure for given disability | 2 | 4 | 8 |
| Between 40% and 59% of state and local per-pupil expenditure for given disability | 1 | 4 | 4 |
| Less than 40% of state and local per-pupil expenditure for given disability | 0 | 0 | 0 |

| CAP ON TOTAL PROGRAM ENROLLMENT OR FUNDING | POINTS AWARDED | WEIGHT | POSSIBLE POINTS TOTAL |
|---|-------------------|--------|--------------------------|
| No cap on enrollment or funding | 4 | 2 | 8 |
| Cap on funding but includes automatic escalator or increase | 2 | 2 | 4 |
| Cap on enrollment or funding | 0 | 2 | 0 |

| BARRIERS TO NEW SCHOOLS PARTICIPATING IN PROGRAM | POINTS AWARDED | WEIGHT | POSSIBLE POINTS TOTAL |
|--|-------------------|--------|--------------------------|
| Brand-new start-ups are allowed | 4 | 1 | 4 |
| Schools are required to be in operation prior to participating | 0 | 1 | 0 |

| GROWTH IN ENROLLMENT OVER TIME | POINTS AWARDED | WEIGHT | POSSIBLE POINTS TOTAL |
|---|-------------------|--------|--------------------------|
| 21 points and higher than the national average for special education programs | 4 | 2 | 8 |
| 11-20 points higher than the national average for special education programs | 3 | 2 | 6 |
| Within 10 points of the national average for special education programs | 2 | 2 | 4 |
| 11-20 points below the national average for special education programs | 1 | 2 | 2 |
| 21 points or more below the national average for special education programs | 0 | 2 | 0 |

SPECIAL EDUCATION PROGRAMS SCORING RUBRICS – SCHOOL ACCOUNTABILITY

| FINANCIAL REPORTING TO STATE DEPARTMENT OF EDUCATION OR TREASURY DEPARTMENT | POINTS AWARDED | WEIGHT | POSSIBLE POINTS TOTAL |
|--|-------------------|--------|--------------------------|
| Annual financial reporting is required (and proof of financial viability for ESAs) | 4 | 2 | 8 |
| Financial reporting required for schools over a certain income limit | 3 | 2 | 6 |
| Either annual financial reporting or proof of financial viability is required | 2 | 2 | 4 |
| Neither annual financial reporting nor proof of financial viability is required | 0 | 2 | 0 |

| BACKGROUND CHECKS REQUIRED FOR SCHOOL STAFF | POINTS AWARDED | WEIGHT | POSSIBLE POINTS TOTAL |
|--|-------------------|--------|--------------------------|
| Schools are required to run background checks on staff | 4 | 1 | 4 |
| Schools have no requirements regarding background checks | 0 | 1 | 0 |

| REPORTING STUDENT PROGRESS TO PARENTS OR GUARDIANS | POINTS AWARDED | WEIGHT | POSSIBLE POINTS TOTAL |
|---|-------------------|--------|--------------------------|
| Schools required to provide quarterly written reports of student progress to parents or guardians | 4 | 1 | 4 |
| Schools required to provide biannual written reports of student progress to parents or guardians | 3 | 1 | 3 |
| Schools required to provide annual written reports of student progress to parents or guardians | 2 | 1 | 2 |
| Schools required to provide written reports of student progress to parents or guardians but no time frame specified | 1 | 1 | 1 |
| Schools are not required to provide written reports of student progress to parents or guardians | 0 | 1 | 0 |

| HEALTH & SAFETY CODES | POINTS AWARDED | WEIGHT | POSSIBLE POINTS TOTAL |
|---|-------------------|--------|--------------------------|
| Schools are required to comply with all health and safety laws or codes that apply to public or private schools | 4 | 1 | 4 |
| Schools are not required to comply with all health and safety laws or codes that apply to public or private schools | 0 | 1 | 0 |

PRIVATE SCHOOL CHOICE STUDENT ELIGIBILITY

Which Students Participate in Private School Choice Programs?

Most of the time, private school choice programs serve students with particular educational needs or circumstances. Students who meet eligibility requirements for a school choice program can apply to receive funds to attend the private school of their choice or completely customize their education to meet their learning needs.

30 MEANS-TESTED PROGRAMS

Means-tested programs are designed to provide students from low-income families with quality educational options they may not otherwise have access to.

Means-preferenced programs give preference to students from low-income families

VOUCHER PROGRAMS

FLORIDA

Family Empowerment Scholarship

INDIANA

Choice Scholarship Program

LOUISIANA

Student Scholarships for Educational Excellence Program

//ARYLAND

Broadening Options and Opportunities for Students Today

NORTH CAROLINA

Opportunity Scholarship Program

OHIO

Cleveland Scholarship and Tutoring Program Educational Choice Scholarship Program

Income-Based Scholarship Program

PUERTO RICO

Program of Free Selection of Schools

WASHINGTON, D.C.

D.C. Opportunity Scholarship Program

WISCONSIN

Milwaukee Parental Choice Program

Racine Parental Choice Program

Parental Choice Program

TAX CREDIT SCHOLARSHIP PROGRAMS

ALABAMA

Tax Credits for Contributions to Scholarship Granting Organizations

ARIZONA

Corporate School Tuition Organization Tax Credit

FLORIDA

Tax Credit Scholarship

ILLINOIS

Invest in Kids Program

INDIANA

School Scholarship Tax Credit Program

IOWA

Individual and Corporate Scholarship Tax Credit

KANSAS

Tax Credit for Low Income Students Scholarship Program

LOUISIANA Tuition D

Tuition Donation Tax Credit Program

NEVADA

Educational Choice Scholarship Program

NEW HAMPSHIRE

Education Tax Credit

OKLAHOMA

Equal Opportunity Education Scholarships

PENNSYLVANIA

Educational Improvement Tax Credit

Educational Opportunity Scholarship Tax Credit

TAX CREDIT SCHOLARSHIP PROGRAMS (CONT'D)

RHODE ISLAND

Corporate Scholarship Tax Credits

SOUTH DAKOTA

The Partners in Education Tax Credit Program

VIRGINIA

Education Improvement Scholarships Tax Credits

EDUCATION SAVINGS ACCOUNT PROGRAMS

TENNESSEE

Education Savings Account Program

9 FAILING SCHOOLS PROGRAMS

Failing schools programs help students assigned to persistently failing public schools attend the private or public school of their parents' choice.

VOUCHER PROGRAMS

LOUISIANA

Student Scholarships for Educational Excellence Program

OHIO

Educational Choice Scholarship Program

TAX CREDIT SCHOLARSHIP PROGRAMS

ALABAMA

Tax Credits for Contributions to Scholarship Granting Organizations

KANSAS

Tax Credit for Low Income Students Scholarship Program

LOUISIANA

Tuition Donation Rebate Program

OKLAHOMA

Equal Opportunity Education Scholarships

PENNSYLVANIA

Educational Opportunity Scholarship Tax Credit

INDIVIDUAL TUITION TAX CREDITS

ALABAMA

Parent Refundable Tax Credits

EDUCATION SAVINGS ACCOUNT PROGRAMS

ARIZONA

Empowerment Scholarship Accounts Program

PRIVATE SCHOOL CHOICE STUDENT ELIGIBILITY

2 PROGRAMS FOR STUDENTS WHO ARE BULLIED OR HARASSED

This new type of scholarship program provides alternative school options to students who have experienced bullying and/or harassment in their zoned schools.

VOUCHER PROGRAMS

PUERTO RICO

Program of Free Selection of Schools

TAX CREDIT SCHOLARSHIP PROGRAMS

FLORIDA

Hope Scholarship Program

3 UNIVERSAL ELIGIBILITY PROGRAMS

Universal eligibility programs allow every child, with no restrictions, the opportunity to receive a scholarship to attend the school of his or her parents' choice.

TAX CREDIT SCHOLARSHIP PROGRAMS

ARIZONA

Individual Tuition Tax Credit

GEORGIA

Scholarship Tax Credit Program

MONTANA

Tax Credits for Contributions to Student Scholarship Organizations

21 SPECIAL NEEDS SCHOLARSHIP PROGRAMS

Special needs scholarship programs are private school choice programs designed specifically for students with special needs. These programs allow students to attend a public or private school that can address their specific learning needs.

VOUCHER PROGRAMS

ARKANSAS

Succeed Scholarship Program for Students with Disabilities

FLORIDA

John M. McKay Scholarship for Students with Disabilities Program

GEORGIA

Special Needs Scholarship Program

LOUISIANA

School Choice Program for Certain Students with Exceptionalities

MISSISSIPPI

Dyslexia Therapy Scholarship for Students with Dyslexia Program Speech-Language Therapy Scholarship for Students with Speech-Language Impairments Program

NORTH CAROLINA

Children with Disabilities Scholarship Grants

OHIO

Autism Scholarship Program

Jon Peterson Special Needs Scholarship Program

OKLAHOMA

Lindsey Nicole Henry Scholarship for Students with Disabilities Program

PUERTO RICO

Program of Free Selection of Schools

UTAH

Carson Smith Special Needs Scholarship

WISCONSIN

Special Needs Scholarship Program

TAX CREDIT SCHOLARSHIP PROGRAMS

ARIZONA

Lexie's Law

SOUTH CAROLINA

Educational Credit for Exceptional Needs Children

INDIVIDUAL TUITION TAX CREDITS

SOUTH CAROLINA

Refundable Tuition Credit for Exceptional Needs Children

EDUCATION SAVINGS ACCOUNT PROGRAMS

ARIZONA

Empowerment Scholarship Accounts Program

FLORIDA

Gardiner Scholarship Program

MISSISSIPPI

Equal Opportunity for Students with Special Needs

NORTH CAROLINA

Personal Education Savings Account Program

TENNESSEE

Individualized Education Account Program

ACCOUNTABILITY CHECK

Transparency and accountability are smart public policy and also provide educational choice advocates with readily available data and information to showcase program successes.

ACADEMIC ACCOUNTABILITY

results in transparency to parents, policymakers, taxpayers, and donors. Parents must have the information to choose high-quality schools that meet the needs of their children, while policymakers, taxpayers, and donors can use school data to measure the impact of private school choice programs on academic achievement and attainment.

ADMINISTRATIVE ACCOUNTABILITY

requires schools to meet health and safety regulations, and to conduct background checks on employees. All schools must comply with federal nondiscrimination requirements. For tax credit scholarship programs, scholarship granting organizations (SGOs) disclose donations and scholarship details, as well as conduct background checks of SGO operators.

FINANCIAL ACCOUNTABILITY

ADMINISTRATIVE FINANCIAL

requires schools to file annual financial reports and demonstrate financial viability. In tax credit scholarship programs, financial accountability requires SGOs to demonstrate sound financial standing.

NCIAL

ACADEMIC

| | checks of 300 operators. | AND | BACKGROUND CHECKS | FINANC | F FINAN | STANDARDIZED ASSESSMENTS | REPORTII ULTS | DENT |
|------------------|--|----------|----------------------|-------------------------|------------|-----------------------------|----------------------|---------------------------|
| | | HEALTH A | KGRC | ANNUAL FIN REPORTING | PROOF OF F | NDAF | PUBLIC R OF RESUI | INDEPENDENT EVALUATION |
| ACCOUNTABII | LITY STANDARDS IN VOUCHER PROGRAMS | HEA | BAC | ANI | PRC | STA | PUE | EVA |
| ARKANSAS | Succeed Scholarship Program for Students with Disabilities | | \bigcirc | | | | \bigcirc | |
| FLORIDA | Family Empowerment Scholarships | | | | | | | |
| | John M. McKay Scholarship for Students with Disabilities Program | | | | | | \bigcirc | |
| GEORGIA | Special Needs Scholarship Program | | | | | | \bigcirc | |
| INDIANA | Choice Scholarship Program | | | | | | | |
| LOUISIANA | School Choice Program for Certain Students with Exceptionalities | | | 0 | \bigcirc | 0 | \bigcirc | |
| | Student Scholarships for Educational Excellence Program | | | | \bigcirc | | | |
| MARYLAND | Broadening Options and Opportunities for Students Today Program | | | 0 | | | | |
| MISSISSIPPI | Dyslexia Therapy Scholarship for Students with Dyslexia Program | | | | \bigcirc | 0 | \bigcirc | |
| | Speech-Language Therapy Scholarship for Students with Speech-Language Impairments Program | | | | \bigcirc | | \bigcirc | |
| NORTH CAROLINA | Children with Disabilities Scholarship Grants | | \bigcirc | 0 | | 0 | \bigcirc | |
| | Opportunity Scholarship Program | | | | | | | |
| ОНІО | Autism Scholarship Program | | | | \bigcirc | 0 | \bigcirc | |
| | Cleveland Scholarship and Tutoring Program | | | 0 | \bigcirc | | | |
| | Educational Choice Scholarship Program | | | 0 | \bigcirc | | | |
| | Income-Based Scholarship Program | | | 0 | \bigcirc | | | |
| | Jon Peterson Special Needs Scholarship Program | | | | \bigcirc | | | |
| OKLAHOMA | Lindsey Nicole Henry Scholarship for Students with Disabilities Program | | | | | 0 | | |
| PUERTO RICO | Free Selection of Schools | 0 | \bigcirc | 0 | \bigcirc | 0 | \bigcirc | |
| UTAH | Carson Smith Special Needs Scholarship | | \circ | | | | | |
| WASHINGTON, D.C. | D.C. Opportunity Scholarship Program | | | | | | | |
| WISCONSIN | Milwaukee Parental Choice Program | | | | | | | |
| | Parental Choice Program | | | | | | | |
| | Racine Parental Choice Program | | | | | | | |
| | Special Needs Scholarship Program | | | | | 0 | | |

| | | | SGO NISTR. FINAN | | ADMI | CHOO NISTR <i>I</i> FINAN | ATIVE | AC | ADEM | IIC |
|----------------|---|-----------------------|---|-------------------------------|-------------------|---------------------------------|---------------------------------|-----------------------------|--------------------------------|---------------------------|
| | LITY STANDARDS IN CHOLARSHIP PROGRAMS | BACK GROUND CHECKS | DONATION & SCHOLARSHIP DETAILS REPORTING | ANNUAL FINANCIAL REPORTING | HEALTH AND SAFETY | BACK GROUND CHECKS | PROOF OF FINANCIAL VIABILITY | STANDARDIZED ASSESSMENTS | PUBLIC REPORTING OF RESULTS | INDEPENDENT EVALUATION |
| ALABAMA | Tax Credits for Contributions to Scholarship Granting Organizations | | | | | | | | | |
| ARIZONA | Corporate School Tuition Organization Tax Credit | | | | | | | | | |
| | Individual School Tuition Organization Tax Credit | | | | | | | | | |
| | Lexie's Law | 0 | | | | | | | | |
| FLORIDA | Hope Scholarship Program | | | | | | | | 0 | |
| | Tax Credit Scholarship | | | | | | | | | |
| GEORGIA | Scholarship Tax Credit Program | 0 | | | | | | | | |
| ILLINOIS | Invest in Kids Program | 0 | | | | | \bigcirc | | | |
| INDIANA | School Scholarship Tax Credit Program | | | | | | | | | |
| IOWA | Individual and Corporate School Tuition Organization Tax Credit | | | | | \bigcirc | \bigcirc | | \bigcirc | |
| KANSAS | Tax Credit for Low Income Students Scholarship Program | 0 | | | | | | | | |
| LOUISIANA | Tuition Donation Tax Credit Program | | | | | | | | | |
| MONTANA | Tax Credits for Contributions to Student Scholarship Organizations | 0 | | | | | | | | |
| NEVADA | Educational Choice Scholarship Program | | | | | | | | | |
| NEW HAMPSHIRE | Education Tax Credit | 0 | | | | | | | | |
| OKLAHOMA | Equal Opportunity Education Scholarships | | | | | \bigcirc | \bigcirc | | \bigcirc | |
| PENNSYLVANIA | Educational Improvement Tax Credit | 0 | | | | | | | | |
| | Educational Opportunity Scholarship Tax Credit | | | | | | | | | |
| RHODE ISLAND | Corporate Scholarship Tax Credit | \bigcirc | | \bigcirc | | | \bigcirc | | \bigcirc | |
| SOUTH CAROLINA | Educational Credit for Exceptional Needs Children | 0 | | | | | | | | |
| SOUTH DAKOTA | Partners in Education Tax Credit Program | | | | | | \bigcirc | | \bigcirc | 0 |
| VIRGINIA | Education Improvement Scholarships Tax Credits | | | | | | | | | |

| | | ADMINIS | STRATIVE | FINAI | NCIAL | AC | CADEN | IIC |
|----------------|---|----------------------|----------------------|------------------------------|----------------------------------|-----------------------------|--------------------------------|---------------------------|
| | LITY STANDARDS IN AVINGS ACCOUNT PROGRAMS | HEALTH AND SAFETY | BACKGROUND CHECKS | PROOF OF FINANCIAL VIABILITY | ANNUAL AUDITS (RANDOM SAMPLE) | STANDARDIZED ASSESSMENTS | PUBLIC REPORTING OF RESULTS | INDEPENDENT EVALUATION |
| ARIZONA | Empowerment Scholarship Accounts Program | 0 | | 0 | | 0 | | |
| FLORIDA | The Gardiner Scholarship Program | | | | | | | |
| MISSISSIPPI | Equal Opportunity for Students with Special Needs Act | | | 0 | \bigcirc | 0 | \bigcirc | |
| NORTH CAROLINA | Personal Education Savings Account Program | | 0 | 0 | | 0 | 0 | |
| TENNESSEE | Education Savings Account | | | | | | | |
| | Individualized Education Account Program | | | 0 | | | | |

TAX CREDIT SCHOLARSHIP POINT TOTALS

| | MAX 8 | MAX 8 | MAX 8 | MAX 4 | MAX 4 | MAX 16 | MAX 8 | MAX 8 | MAX 4 | MAX 8 | MAX 8 | MAX 4 | MAX 4 | MAX 4 | IF OF MAX 8 | MAX 4 | MAX 8 | MAX 8 | MAX 4 | MAX 4 | MAX 2 | MAX 8 | MAX 4 | | | |
|---|--------|---------------------------|-------------------|--------------------------|-----------|------------------|------------|------------------------------|-------------------------|-------------------|----------------------------|--------------------|-----------------------------|---------------------------------------|--|-------------------|------------------|----------------------|------------------------------------|--------------------------------|---|---|---|-------|-----|------------|
| TAX CREDIT SCHOLARSHIP PROGRAMS ALABAMA | INCOME | PUBLIC SCHOOL PERFORMANCE | GEOGRAPHICAL AREA | PUBLIC SCHOOL ATTENDANCE | ALWAYS IN | AVG. SCHOLARSHIP | % ELIGIBLE | CAP ON ENROLLMENT OR FUNDING | BARRIERS TO NEW SCHOOLS | ENROLLMENT GROWTH | STUDENT PARTICIPATION RATE | ACADEMIC - TESTING | ACADEMIC - PUBLIC REPORTING | ADMINISTRATIVE - BACKGROUND CHECKS | FINANCIAL - ANNUAL REPORTING, PROOF FINANCIAL VIABILITY | REGULATORY BURDEN | TAX CREDIT VALUE | DONOR TAX CREDIT CAP | ADMIN. CAP ON SCHOLARSHIP ORGS. | SCHOLARSHIP SCHOOL EXCLUSIVITY | SCHOLARSHIP RECIPIENT DESIGNATION BY DONORS | SCHOLARSHIP ORG. FINANCIAL REPORTING | SCHOLARSHIP ORG. STAFF BACKGROUND CHECKS | TOTAL | МАХ | PERCENTAGE |
| Tax Credits for Contributions to | 2 | 6 | 8 | 3 | 2 | 8 | 2 | 4 | 4 | 0 | 2 | 4 | 4 | 4 | 4 | 2 | 8 | 2 | 4 | 4 | 2 | 8 | 4 | 91 | | 64% |
| Scholarship Granting Organizations ARIZONA | | | | | | | | | | | | | | | | | | | | | | | | | | |
| Individual School Tuition Organization Tax Credit | 8 | 8 | 8 | 4 | 4 | 0 | 8 | 8 | 4 | 4 | 8 | 0 | 0 | 4 | 2 | 4 | 8 | 2 | 4 | 1 | 0 | 8 | 0 | 97 | 142 | 68% |
| Low-Income Corporate School Tuition Organization Tax Credit | 6 | 8 | 8 | 3 | 0 | 0 | 4 | 6 | 4 | 6 | 4 | 0 | 0 | 4 | 2 | 4 | 8 | 8 | 4 | 1 | 2 | 8 | 0 | 90 | 142 | 63% |
| FLORIDA | | | ı | | | | | | ı | ı | | | | | | | | | | | ı | ı | | | | |
| Hope Scholarship Program | 8 | 8 | 8 | 4 | 4 | 12 | 0 | 8 | 4 | - | 0 | 4 | 3 | 4 | 6 | 2 | 8 | 6 | 4 | 4 | 2 | 8 | 0 | 107 | 134 | 80% |
| Tax Credit Scholarship | 2 | 8 | 8 | 4 | 0 | 12 | 4 | 6 | 4 | 4 | 6 | 4 | 4 | 4 | 8 | 2 | 8 | 8 | 4 | 4 | 2 | 8 | 4 | 118 | 142 | 83% |
| GEORGIA | | | | | | | | | | | | | | | | | | | | | | | | | | |
| Scholarship Tax Credit Program | 8 | 8 | 8 | 3 | 4 | 0 | 6 | 0 | 4 | 0 | 2 | 0 | 0 | 0 | 2 | 4 | 8 | 2 | 4 | 1 | 2 | 8 | 0 | 74 | 142 | 52% |
| ILLINOIS | | <u> </u> | 1 | 1 | | | | | l | ı | | | | | | | | | | | ı | 1 | | | | |
| Invest in Kids | 6 | 8 | 8 | 4 | 2 | 4 | 4 | 4 | 4 | - | 0 | 2 | 4 | 4 | 0 | 2 | 4 | 8 | 4 | 4 | 1 | 8 | 0 | 85 | 134 | 63% |
| INDIANA | | ı | ı | | | | | | ı | ı | ı | ı | ı | | | | | | | | ı | ı | 1 | | | |
| School Scholarship Tax Credit Program | 8 | 8 | 8 | 3 | 0 | 0 | 6 | 4 | 4 | 8 | 2 | 4 | 4 | 0 | 0 | 4 | 0 | 8 | 4 | 1 | 2 | 8 | 4 | 90 | 142 | 63% |
| IOWA | | | | | | | | | | | | | | | | | | | | | | | | | | |
| Individual and Corporate School Tuition Organization Tax Credit | 8 | 8 | 8 | 4 | 0 | 0 | 6 | 4 | 4 | 0 | 4 | 0 | 0 | 0 | 0 | 4 | 2 | 8 | 4 | 1 | 2 | 8 | 0 | 75 | 142 | 53% |
| KANSAS Tax Credit for Low Income Students Scholarship Program | 0 | 0 | 8 | 3 | 0 | 0 | 0 | 4 | 4 | - | 0 | 0 | 0 | 0 | 0 | 4 | 4 | 8 | 4 | 0 | 2 | 8 | 0 | 49 | 134 | 37% |
| LOUISIANA | | | | | | | | | | | | | | | | | | | | | | | | | | |
| Tuition Donation Tax Credit Program | 4 | 8 | 8 | 3 | 0 | 0 | 4 | 8 | 4 | 6 | 0 | 2 | 4 | 4 | 4 | 0 | 6 | 8 | 4 | 1 | 2 | 8 | 4 | 92 | 142 | 65% |
| MONTANA | 1 | 1 | 1 | | | | | | | I | | | | | | | | | | | I | I | | | | |
| Tax Credits for Contributions to Student Scholarship Organizations | 8 | 8 | 8 | 4 | 4 | 0 | 8 | 6 | 4 | 0 | 0 | 4 | 4 | 0 | 0 | 2 | 8 | 0 | 4 | 4 | 2 | 4 | 0 | 82 | 134 | 61% |
| NEVADA | | | | | | | | | | | | | | | | | | | | | | | | | | |
| Educational Choice Scholarship Program | 4 | 8 | 8 | 4 | 0 | 4 | 4 | 6 | 4 | 0 | 0 | 4 | 4 | 4 | 6 | 0 | 8 | 8 | 4 | 1 | 2 | 8 | 0 | 91 | 142 | 64% |
| NEW HAMPSHIRE | | | | | | | | | | | | | | | | | | | | | | | | | | |
| Education Tax Credit | 4 | 8 | 8 | 4 | 0 | 0 | 2 | 6 | 4 | 0 | 0 | 0 | 0 | 0 | 0 | 4 | 6 | 8 | 4 | 1 | 2 | 4 | 0 | 65 | 134 | 49% |
| OKLAHOMA | | | | | | | | | | | | | | | | | | | | | | | | | | |
| Equal Opportunity Education Scholarships | 8 | 0 | 8 | 2 | 4 | 0 | 6 | 4 | 4 | 6 | 2 | 0 | 0 | 0 | 0 | 4 | 4 | 2 | 4 | 4 | 2 | 0 | 4 | 68 | 142 | 48% |
| PENNSYLVANIA | | I | ı | 1 | 1 | 1 | | ı | | | | | | | | | | | | | | I | | | | |
| Educational Improvement Tax Credit | 8 | 8 | 8 | 4 | 0 | 0 | 6 | 4 | 4 | 0 | 4 | 0 | 0 | 4 | 0 | 4 | 6 | 8 | 1 | 1 | 2 | 8 | 0 | 80 | 142 | 56% |
| Educational Opportunity Scholarship Tax Credit | 8 | 0 | 8 | 4 | 0 | 0 | 0 | 4 | 4 | 8 | 2 | 0 | 0 | 4 | 0 | 4 | 6 | 8 | 1 | 1 | 2 | 8 | 0 | 72 | 142 | 51% |
| RHODE ISLAND | | | | | | | | | | | | | | | | | | | | | | | | | | |
| Corporate Scholarship Tax Credit | 4 | 8 | 8 | 4 | 0 | 0 | 2 | 4 | 4 | - | 0 | 0 | 0 | 4 | 0 | 4 | 6 | 8 | 4 | 1 | 2 | 4 | 0 | 67 | 134 | 50% |
| SOUTH DAKOTA | | | | | | | | | | | | | | | | | | | | | | | | | | |
| The Partners in Education Tax Credit Program | 4 | 8 | 8 | 3 | 2 | 0 | 2 | 4 | 4 | - | 2 | 0 | 0 | 0 | 0 | 4 | 4 | 8 | 4 | 0 | 2 | 8 | 4 | 71 | 134 | 53% |
| VIRGINIA | | | | | _ | | _ | _ | | | | | _ | | | | | | | | _ | _ | | | | |
| Education Improvement Scholarships Tax Credits | 4 | 8 | 8 | 3 | 0 | 0 | 2 | 4 | 4 | 6 | 0 | 4 | 4 | 0 | 0 | 2 | 2 | 8 | 4 | 1 | 2 | 8 | 0 | 74 | 142 | 52% |
| 90 THE SCHOOL CHOICE | GI | JID | ΕB | 0 0 | D K | 2 0 | 2 0 | | | I | | | <u> </u> | | | | | | | | | I | | | | |

VOUCHER & ESA POINT TOTALS

| | | MAX 8 | MAX 8 | MAX 8 | MAX 4 | MAX 4 | ND MAX 12 | MAX 8 | MAX 8 | MAX 4 | MAX 8 | MAX 8 | MAX 4 | MAX 4 | MAX 4 | JF MAX 8 | MAX 4 | | | |
|---|--------|---------------------------|---------------------------|--------------------------|--------------------------|---------------------------------------|---|------------------------------|------------------------------|-------------------------|---|------------------------------|---|-----------------------------|--------------------------|--|---------------------------------------|-----------|-----|------------|
| VOUCHERS | | ME | PUBLIC SCHOOL PERFORMANCE | GEOGRAPHICAL AREA | PUBLIC SCHOOL ATTENDANCE | ALWAYS IN | AVG. SCHOLARSHIP AS A % OF STATE AND LOCAL PER PUPIL MAX 12 | % ELIGIBLE | CAP ON ENROLLMENT OR FUNDING | BARRIERS TO NEW SCHOOLS | ENROLLMENT GROWTH | PERCENTAGE STUDENTS ENROLLED | ACADEMIC - TESTING | ACADEMIC - PUBLIC REPORTING | BACKGROUND CHECKS | FINANCIAL - ANNUAL REPORTING, PROOF OF FINANCIAL VIABILITY | REGULATORY BURDEN | ٦٢ | | PERCENTAGE |
| FLORIDA | | INCOME | PUBL | 9039 | PUBL | ALW | AVG. | M EII | CAP | BARF | ENB(| PERC | ACAI | ACAI | BAC | PINA | REGI | TOTAL | MAX | # H |
| Family Empowerment Scholarship Program | | 4 | 8 | 8 | 3 | 0 | 9 | 4 | 4 | 2 | 0 | 2 | 4 | 0 | 4 | 6 | 0 | 58 | 96 | 00% |
| INDIANA | | | | | | | | | | | | | | | | | | | | |
| Choice Scholarship Program | | 2 | 8 | 8 | 3 | 2 | 3 | 4 | 8 | 2 | 0 | 6 | 2 | 4 | 4 | 4 | 0 | 60 | 104 | 58% |
| LOUISIANA | | | | | | | | | | | | | | | | | | | | |
| Student Scholarships for Educational Excellence Program | | 4 | 4 | 8 | 3 | 4 | 3 | 2 | 4 | 0 | 8 | 2 | 2 | 4 | 4 | 8 | 0 | 60 | 104 | 58% |
| MARYLAND | | 1 | | | | ı | | | | | | | | | | | | | | |
| Broadening Options and Opportunities for Students Today (BOOST) | | 2 | 8 | 8 | 4 | 0 | 0 | 2 | 4 | 0 | 0 | 0 | 4 | 4 | 4 | 0 | 2 | 42 | 104 | 40% |
| NORTH CAROLINA | | | | | | | | | | | | | | | | | | | | |
| Opportunity Scholarship Program | | 4 | 8 | 8 | 3 | 0 | 3 | 4 | 4 | 4 | 8 | 2 | 4 | 4 | 2 | 6 | 2 | 66 | 104 | 63% |
| OHIO | | | | | | | | | | | | | | | | | | · · · · · | | |
| Cleveland Scholarship and Tutoring Program | | 8 | 8 | 0 | 4 | 4 | 3 | 0 | 4 | 4 | 0 | 8 | 2 | 4 | 4 | 0 | 2 | 55 | 104 | 53% |
| Educational Choice Scholarship Program | | 8 | 4 | 8 | 3 | 0 | 0 | 2 | 4 | 4 | 0 | 2 | 2 | 4 | 4 | 0 | 2 | 47 | 104 | 45% |
| Income-Based Scholarship Program | | 2 | 8 | 8 | 4 | 2 | 0 | 2 | 4 | 4 | 6 | 2 | 2 | 4 | 4 | 0 | 2 | 56 | 104 | 54% |
| PUERTO RICO | | | | | | | | | | | | | | | | | | | | |
| Free Selection of Schools | | 8 | 8 | 8 | 3 | 4 | 9 | 4 | 4 | 4 | 0 | 0 | 0 | 0 | 0 | 0 | 4 | 53 | 96 | 55% |
| WASHINGTON, D.C. | | | | | | | | | | | | | | | | | | | | |
| D.C. Opportunity Scholarship Program | | 2 | 8 | 8 | 4 | 2 | 3 | 2 | 4 | 2 | 0 | 4 | 2 | 4 | 2 | 4 | 0 | 51 | 104 | 49% |
| WISCONSIN | | | | | | | | | | | | | | | | | | | | |
| Milwaukee Parental Choice Program | | 4 | 8 | 0 | 4 | 4 | 6 | 0 | 8 | 4 | 6 | 8 | 2 | 4 | 2 | 8 | 0 | 68 | 104 | 65% |
| Racine Parental Choice Program | | 4 | 8 | 0 | 3 | 4 | 6 | 0 | 8 | 4 | 0 | 8 | 2 | 4 | 2 | 8 | 0 | 61 | 104 | 59% |
| Parental Choice Program | | 2 | 8 | 8 | 3 | 4 | 6 | 2 | 4 | 4 | 8 | 2 | 2 | 4 | 2 | 8 | 0 | 67 | 104 | 64% |
| | | | | | | • | | | | | | | | | | | | | | |
| | | | | | | | | | | | | | | | | | | | | |
| | MAX 8 | MAX 8 | MAX 8 | MAX 4 | MAX 4 | MAX 12 | MAX 8 | MAX 8 | MAX 4 | MAX 4 | MAX 8 | MAX 4 | MAX 4 | MAX 4 | MAX 8 | MAX 4 | MAX 4 | | | |
| | | _ | _ | _ | _ | _ ≥ | _ | | | _ | | | | | _ | | | | | |
| EDUCATION SAVINGS ACCOUNTS | ЛЕ | PUBLIC SCHOOL PERFORMANCE | GEOGRAPHICAL AREA | PUBLIC SCHOOL ATTENDANCE | ALWAYS IN | SCHOLARSHIP CAP: STATE AND LOCAL % | % ELIGIBLE | CAP ON ENROLLMENT OR FUNDING | BARRIERS TO NEW SCHOOLS | ENROLLMENT GROWTH | ACADEMIC - TEST AND PUBLIC REPORTING | BACKGROUND CHECKS | FINANCIAL - PROOF OF FINANCIAL VIABILITY | REGULATORY BURDEN | FINANCIAL ACCOUNTABILITY | PRACTITIONER CERTIFICATION | FUND ROLLOVER FOR POSTSECONDARY ED | | | PERCENTAGE |
| ARIZONA | INCOME | PUBLI | 9039 | PUBLI | ALWA | SCHO | % EII | CAP C | BARR | ENBO | ACAL | BACK | FINA | REGU | FINA | PRAC | FUND | TOTAL | MAX | PER(|
| Empowerment Scholarship Accounts Program | 8 | 2 | 8 | 3 | 4 | 9 | 2 | 8 | 4 | 4 | 0 | 0 | 0 | 4 | 8 | 4 | 4 | 72 | 104 | 69% |

SPECIAL EDUCATION PROGRAM POINT TOTALS

| | MAX 16 | MAX 8 | MAX 4 | MAX 8 | MAX 16 | MAX 4 | MAX 8 | MAX 4 | MAX 4 | MAX 4 | | | |
|--|------------------|------------------------------|-------------------------|--------------------------------|--|--|-----------|-------------------|--------------------|-----------------------|----------|-----|------------------|
| SPECIAL EDUCATION PROGRAMS ARIZONA | SCHOLARSHIP SIZE | CAP ON ENROLLMENT OR FUNDING | BARRIERS TO NEW SCHOOLS | GROWTH IN ENROLLMENT OVER TIME | ALL STUDENTS WITH SPECIAL NEEDS CAN PARTICIPATE | LIMITED BY PRIOR PUBLIC SCHOOL ATTENDANCE | FINANCIAL | BACKGROUND CHECKS | ACADEMIC REPORTING | HEALTH & SAFETY CODES | TOTAL | МАХ | PERCENTAGE SCORE |
| Lexie's Law | 12 | 0 | 4 | 4 | 12 | 4 | 0 | 4 | 0 | 0 | 40 | 76 | 53% |
| ARKANSAS | | | | | <u> </u> | | | | | | <u> </u> | | |
| Succeed Scholarship Program for Students with Disabilities | 8 | 8 | 0 | 6 | 12 | 2 | 4 | 0 | 2 | 4 | 46 | 76 | 61% |
| FLORIDA | | | | | | | | | | | | | |
| Gardiner Scholarship Program | 12 | 0 | 0 | 8 | 8 | 4 | 8 | 4 | 4 | 4 | 52 | 76 | 68% |
| McKay Scholarship for Students with Disabilities Program | 16 | 8 | 4 | 0 | 12 | 2 | 8 | 4 | 4 | 4 | 62 | 76 | 82% |
| GEORGIA | | | | | | | | | | | | | |
| Special Needs Scholarship Program | 8 | 8 | 4 | 8 | 12 | 2 | 4 | 0 | 0 | 4 | 50 | 76 | 66% |
| LOUISIANA | | | | | | | | | | | | | |
| School Choice Program for Certain Students with Exceptionalities | 4 | 0 | 0 | 0 | 12 | 4 | 0 | 0 | 0 | 4 | 24 | 76 | 32% |
| MISSISSIPPI | | | | | | | | | | | | | |
| Dyslexia Therapy Scholarship | 4 | 8 | 4 | - | 4 | 2 | 2 | 4 | 2 | 4 | 34 | 68 | 50% |
| Equal Opportunity for Students with Special Needs Act | 8 | 0 | 4 | 0 | 12 | 1 | 0 | 4 | 0 | 4 | 33 | 76 | 43% |
| NORTH CAROLINA | | | | | | | | | | | | | |
| Children with Disabilities Scholarship Grants | 12 | 0 | 4 | 4 | 12 | 4 | 6 | 0 | 2 | 0 | 44 | 76 | 55% |
| Personal Education Savings Account Program | 8 | 0 | 0 | 0 | 12 | 4 | 6 | 0 | 2 | 4 | 36 | 76 | 47% |
| ОНІО | | | | | | | | | | | | | |
| Autism Scholarship Program | 16 | 8 | 0 | 6 | 4 | 4 | 4 | 4 | 4 | 4 | 54 | 76 | 71% |
| Jon Peterson Special Needs Scholarship Program | 12 | 0 | 0 | 0 | 12 | 4 | 4 | 4 | 0 | 4 | 40 | 76 | 53% |
| OKLAHOMA | | | | | | | | | | | | | |
| Lindsey Nicole Henry Scholarship for Students with Disabilities Program | 16 | 8 | 4 | 4 | 16 | 2 | 0 | 0 | 0 | 4 | 54 | 76 | 71% |
| SOUTH CAROLINA | | | | | | | | | | | | | |
| Educational Credit for Exceptional Needs Children | 0 | 0 | 4 | 6 | 16 | 4 | 8 | 0 | 0 | 4 | 42 | 76 | 55% |
| TENNESSEE | | | | | | | | | | | | | |
| Individualized Education Account Program | 4 | 8 | 4 | - | 8 | 3 | 2 | 4 | 2 | 4 | 39 | 68 | 57% |
| UTAH | | | | ı | | | | | | | | | |
| Carson Smith Special Needs Scholarship | 8 | 4 | 4 | 4 | 16 | 4 | 4 | 4 | 2 | 4 | 54 | 76 | 71% |
| WISCONSIN | | | | | | | | | | | | | |
| Special Needs Scholarship Program | 2 | 2 | 4 | 6 | 16 | 4 | 8 | 4 | 2 | 4 | 52 | 76 | 68% |
| | | | | | | | | | | | | | |

SOURCES

Thank you to the following agencies and nonprofit organizations that provided Guidebook data.

ALABAMA

Alabama Department of Revenue Alabama Opportunity Scholarship Fund

ARIZONA

Arizona Department of Education Arizona Department of Revenue

ARKANSAS

Arkansas Department of Education

FLORIDA

Florida Department of Education Step Up for Students

GEORGIA

Georgia Department of Education

ILLINOIS

Empower Illinois

INDIANA

Indiana Department of Education (Choice Scholarship Program Data)
Institute for Quality Education (Tax Credit Scholarship Program Data, not yet confirmed by IDOE)

IOWA

Iowa Department of Revenue

KANSAS

Kansas Department of Education

LOUISIANA

Louisiana Department of Education

MARYLAND

Maryland Catholic Conference

MISSISSIPPI

Mississippi Department of Education

MONTANA

Big Sky Scholarships

Montana Department of Revenue

NEVADA

Nevada Department of Education

NEW HAMPSHIRE

Children's Scholarship Fund New Hampshire

NORTH CAROLINA

North Carolina Education Assistance Authority Parents for Educational Freedom in North Carolina

OHIC

Ohio Department of Education School Choice Ohio

OKLAHOMA

Oklahoma Department of Education Opportunity Scholarship Fund

PENNSYLVANIA

Commonwealth Foundation

SOUTH CAROLINA

Exceptional SC

South Carolina Department of Revenue

SOUTH DAKOTA

Partners in Education

TENNESSEE

Tennessee Department of Education

TITAH

Utah State Board of Education

VIRGINIA

Thomas Jefferson Institute for Public Policy

WASHINGTON, D.C.

Serving Our Children

WISCONSIN

School Choice Wisconsin

Wisconsin Department of Public Instruction

NATIONAL

The Drexel Fund

EdChoice

National Center for Education Statistics (NCES)

U.S. Census Bureau

U.S. Department of Education

ABOUT US



MISSION

The American Federation for Children Growth Fund seeks to empower families, especially lower-income families, with the freedom to choose the best K-12 education for their children.

The American Federation for Children Growth Fund is a national educational choice leader, investing in states with the greatest potential for enacting or expanding high-quality, accountable school choice programs. We provide policy and program expertise, implement proven strategies, promote and defend school choice programs, and build local organizational infrastructure for long-term growth, impact, and sustainability. In collaboration with national and state allies, we work to create opportunities for systemic and sustainable educational reform that puts parents in charge, gives families expanded opportunities, and improves educational outcomes for all children.

BOARD OF DIRECTORS

William E. Oberndorf, Chairman • San Francisco, CA

John F. Kirtley, Vice Chairman • Tampa, FL

H. Lee Barfield II • Nashville, TN

Kevin P. Chavous • Washington, D.C.

Ann Duplessis • New Orleans, LA

Jimmy Haslam • Knoxville, TN

Kathy Hubbard • Indianapolis, IN

Hon. Joseph Lieberman • New York, NY

Edward H. McDermott • San Francisco, CA

Sister Rosemarie Nassif • Los Angeles, CA

Paul Shiverick • Palm Beach, FL

Governor Scott Walker • Milwaukee, WI

STAFF & ADVISORS

GOVERNMENT AFFAIRS TEAM

Darrell Allison, National Director of State Teams and Political Strategy

Kelli Bottger, Louisiana State Director

Ryan Cantrell, Director of State Strategy and Political Affairs

Paul Dauphin, Louisiana Deputy State Director

Jann Dower, Tennessee State Field Director

Amy Echols, Louisiana Director of Government Affairs and Implementation

Gillum Ferguson, Tennessee State Communications

Valeria Gurr, Nevada State Director

Scott Jensen, Senior Government Affairs Advisor

Denise Lasher, Florida Government Affairs

Advisor

Calvin A. Lee, Wisconsin Field Director

Jamie Lord, Georgia Government Affairs Advisor

Shaka Mitchell, Tennessee State Director

Justin Moralez, Wisconsin State Director

Christy Riggins, Georgia Field Director Steve Smith, Arizona State Director

Edgar Trejo, Nevada Field Director

For questions or comments about the Guidebook, please feel free to email Halli Faulkner, National Policy Director, at hfaulkner@federationforchildren.org.

Director





The Nation's Voice for Educational Choice

To read the Guidebook online and order free hard copies of the Guidebook, please visit www.schoolchoiceguidebook.com

The AFC Growth Fund is a 501(c)(3) nonprofit, nonpartisan education organization. Donations to the AFC Growth Fund are tax deductible for federal income tax purposes.